









PEOPLE.

The driving force at Meridian Manufacturing is the committed ingenuity of employees and dealers, as well as relationships built with our valued customers. Our team takes pride in the work we do and are committed to delivering innovative and reliable storage and handling products.



PERFORMANCE

Our people and products deliver quality performance for you and your operation. We

believe that when you are successful, so are we.

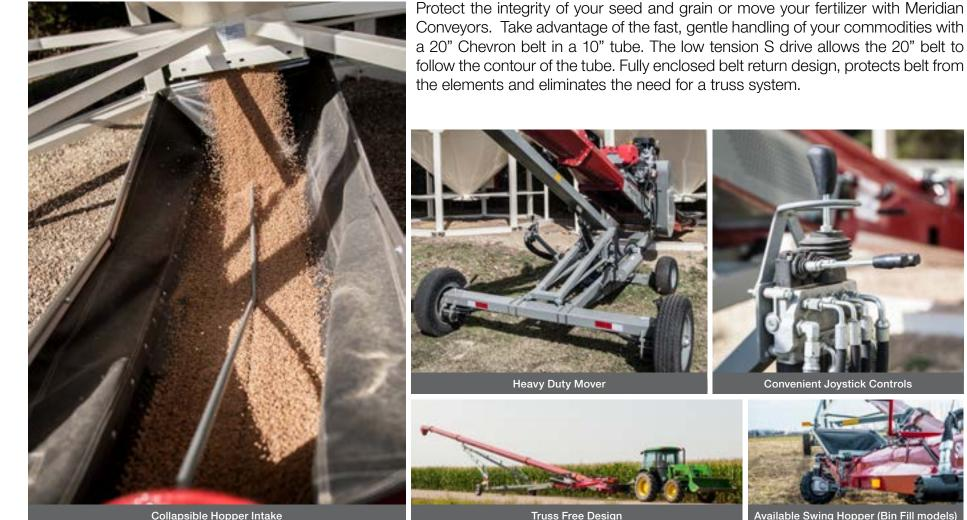




PRODUCTS

For Meridian Manufacturing, integrity means setting standards in product and service excellence. As a proven industry leader, our commitment to product innovation and customer support is our greatest pursuit.





MERIDIAN CONVEYORS

CAPACITY WITHOUT COMPROMISE

Protect the integrity of your seed and grain or move your fertilizer with Meridian





BIN FILL SERIES

WORKING DIMENSIONS

15°					2	20° 2				5°		30°			
Long Intake		Short Intake		Long Intake		Short Intake		Long Intake		Short Intake		Long Intake		Short Intake	
Height (A)	Length (B)	Height (A)	Length (B)	Height (A)	Length (B)	Height (A)	Length (B)	Height (A)	Length (B)	Height (A)	Length (B)	Height (A)	Length (B)	Height (A)	Length (B)
19'	82'-11"	18'-10"	77'-11"	26'-2"	80'-11"	25'-8"	76'	33'-2"	78'-4"	32'-2"	73'-5"	39'-11"	75'-2"	38'-7"	70'-4"
21'-7"	92'-7"	21'-5"	88'-2"	29'-7"	90'-5"	29'-1"	86'	37'-5"	87'-5"	36'-5"	83'-2"	45'	83'-10"	43'-7"	79'-1"
24'-2"	102'-3"	24'	97'-3"	33'-1"	99'-9"	32'-6"	94'-10"	41'-8"	96'-6"	40'-8"	91'-7"	50'	92-6"	48'-7"	87'-8"
26'-10"	111'-11"	26'-8"	106'-11"	36'-6"	104'-2"	36'-1"	104'-2"	45'-11"	105'-7"	45'	100'-8"	55'	101'-2"	53'-8"	96'-4"
N/A	N/A	29'	115'-7"	N/A	N/A	39'-1"	112'-8"	N/A	N/A	48'-9"	108'-10"	N/A	N/A	58'-1"	104'-2"
	Height (A) 19' 21'-7" 24'-2" 26'-10"	Long Urake Height (A) Length (B) 19' 82'-11" 21'-7" 92'-7" 24'-2" 102'-3" 26'-10" 111'-11"	Long Itake Short Height (A) Length (B) Height (A) 19' 82'-11" 18'-10" 21'-7" 92'-7" 21'-5" 24'-2" 102'-3" 24' 26'-10" 111'-11" 26'-8"	Long Kernel Short Height (A) Length (B) Height (A) Length (B) 19' 82'-11" 18'-10" 77'-11" 21'-7" 92'-7" 21'-5" 88'-2" 24'-2" 102'-3" 24' 97'-3" 26'-10" 111'-11" 26'-8" 106'-11"	Long Itake Short Itake Long Itake Height (A) Length (B) Height (A) Length (B) Height (A) 19' 82'-11" 18'-10" 77'-11" 26'-2" 21'-7" 92'-7" 21'-5" 88'-2" 29'-7" 24'-2" 102'-3" 24' 97'-3" 33'-1" 26'-10" 111'-11" 26'-8" 106'-11" 36'-6"	Long Kernet Short Longth Longth Height (A) Length (B) Height (A) Length (B) Height (A) Length (B) Sol-11** Sol-2** Sol-11** Sol-2** <td< th=""><th>Long Image Short Image Long Image Short Image Height (A) Length (B) Height (A) Length (B) Height (A) Length (B) Height (A) Length (B) Height (A) Height (A) 19' 82'-11" 18'-10" 77'-11" 26'-2" 80'-11" 25'-8" 21'-7" 92'-7" 21'-5" 88'-2" 29'-7" 90'-5" 29'-1" 24'-2" 102'-3" 24' 97'-3" 33'-1" 99'-9" 32'-6" 26'-10" 111'-11" 26'-8" 106'-11" 36'-6" 104'-2" 36'-1"</th><th>Long Short Long Short Length Short Length Length</th><th>$\begin{array}{c c c c c c c c c c c c c c c c c c c$</th><th>$\begin{array}{c c c c c c c c c c c c c c c c c c c$</th><th>Long \cdots Short \cdots Long \cdots Short \cdots Long \cdots Short \cdots Long \cdots Short \cdots S</th><th>Long $\cdot \cdot$ bor \cdotLong $\cdot \cdot$ bor \cdotLong $\cdot \cdot$ bor \cdotShor $\cdot \cdot$ bor \cdotShor $\cdot \cdot$ bor \cdotHeight (A)Length (B)Length (B)Height (A)Length (B)Height (A)Length (B)Height (A)Length (B)Height (A)Length (B)Length (B)Height (A)Length (B)Length (B)Height (A)Length (B</th><th>Long \cdotsLong \cdots1011181010171102612026101<!--</th--><th>Long \cdotsLong \cdotsLong \cdotsLong \cdotsLong \cdotsShort \cdots\cdots101'-1"102'-3"105'-1"<t< th=""><th>Image: Short we show the short we show the show the short we short we show the short we show the short we show the short we short we short we show the short we sho</th></t<></th></th></td<>	Long Image Short Image Long Image Short Image Height (A) Length (B) Height (A) Length (B) Height (A) Length (B) Height (A) Length (B) Height (A) Height (A) 19' 82'-11" 18'-10" 77'-11" 26'-2" 80'-11" 25'-8" 21'-7" 92'-7" 21'-5" 88'-2" 29'-7" 90'-5" 29'-1" 24'-2" 102'-3" 24' 97'-3" 33'-1" 99'-9" 32'-6" 26'-10" 111'-11" 26'-8" 106'-11" 36'-6" 104'-2" 36'-1"	Long Short Long Short Length Short Length	$ \begin{array}{c c c c c c c c c c c c c c c c c c c $	$ \begin{array}{c c c c c c c c c c c c c c c c c c c $	Long \cdots Short \cdots Long \cdots Short \cdots Long \cdots Short \cdots Long \cdots Short \cdots S	Long $\cdot \cdot$ bor \cdot Long $\cdot \cdot$ bor \cdot Long $\cdot \cdot$ bor \cdot Shor $\cdot \cdot$ bor \cdot Shor $\cdot \cdot$ bor \cdot Height (A)Length (B)Length (B)Height (A)Length (B)Height (A)Length (B)Height (A)Length (B)Height (A)Length (B)Length (B)Height (A)Length (B)Length (B)Height (A)Length (B	Long \cdots 1011181010171102612026101 </th <th>Long \cdotsLong \cdotsLong \cdotsLong \cdotsLong \cdotsShort \cdots\cdots101'-1"102'-3"105'-1"<t< th=""><th>Image: Short we show the short we show the show the short we short we show the short we show the short we show the short we short we short we show the short we sho</th></t<></th>	Long \cdots Long \cdots Long \cdots Long \cdots Long \cdots Short \cdots \cdots101'-1"102'-3"105'-1" <t< th=""><th>Image: Short we show the short we show the show the short we short we show the short we show the short we show the short we short we short we show the short we sho</th></t<>	Image: Short we show the short we show the show the short we short we show the short we show the short we show the short we short we short we show the short we sho

Bin fill conveyors with swing-out only available with short intake.



Meridian Bin Fill conveyors are the fast and efficient way to fill your bins. They are available in lengths up to 110' in self-propelled gas, diesel, electric Drive or PTO versions, as well as a 120' size PTO or electric drive. Other options include short or long intakes, self-propelled mover kits, or a mounted 20-15 swing away conveyor.

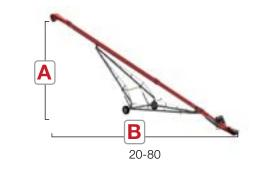
STANDARD FEATURES:

- Collapsible hopper intake
- Adjustable discharge spout
- Heavy duty undercarriage
- Truss free tube design
- 4-way hydraulic swing hitch on PTO models only

OPTIONAL FEATURES:

- Electric clutch
- Poly-Flex down spout
- LED light kit

BIN FILL CONVEYORS







20-80 WITH SWING OUT & MOVER

TRANSPORT DIMENSIONS

	Axle	Midth		Transpo	Transport Swing Hitch				
Model	Axie	wiath	Long	Intake	Short	Intake	Short Intake		
	Retracted	Extended	Height (A)	Length (B)	Height (A)	Length (B)	Height (A)	Length (B)	
2080	12'-6"		11'-6"	62'-6"	10'-6"	57'-6"	11'-9"	57'-6"	
2090	12'	12'-6"		72'-6"	11'-6"	67'-6"	12'-6"	67'-6"	
20100	14'	18'	12'	78'-6"	11'	73'-6"	12'-6"	73'-6"	
20110	14'	18'	12'	88'-7"	10'-9"	83'-4"	12'	83'-4"	
20120	14'	18'	N/A	N/A	11'-3"	89'	12'-6"	89'	

• Gas, diesel, electric and PTO power sources available on the 80' length • Diesel, electric and PTO power sources available on the 90', 100' and 110' lengths • Electric and PTO power sources available on the 120' length

• 5' low profile collapsible hopper intake

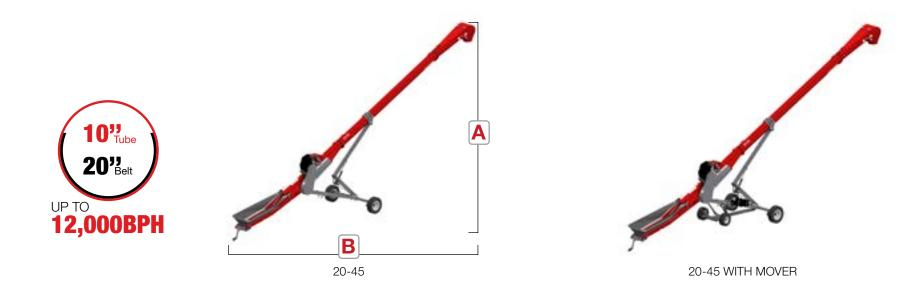
Hydraulic Mover Kit available on the 80', 90', 100' and 110' lengths c/w the following standard features:

- Joystick power steering
- Hydraulic lift for transport

Long Reaching Hydraulic Swing Hopper available on all lengths c/w the following standard features:

- 5' low profile collapsible hopper intake
- Electric mover
- Electric lift for transport





TRUCK LOAD SERIES

Model 2045 2055



At up to 12,000BPH, Meridian Truck Load Conveyors are available in lengths of 35, 45 and 55 feet, and come with a 10" diameter tube and a 20" wide belt. They're great for loading trucks on the farm, at the seed plant or filling the air seeder cart in the field. With its high capacity and gentle handling of your commodity you can save time and money with the Truck Loader Series.

STANDARD FEATURES:

- 5' low profile collapsible hopper intake
- Adjustable discharge spout
- Heavy duty scissor lift undercarriage
- Truss free tube design

- Electric clutch
- Poly-Flex down spout
- LED light kit

TRUCK LOAD CONVEYORS

Axle Vidth	Transport Height	Transport Length	15°		20°		25°		30°		35°	
			Height (A)	Length (B)								
8'	11'-9"	42'	N/A	N/A	12'-11"	44'-4"	16'-9"	43'	20'-8"	41'-4"	24'-1"*	39'-6"*
8'	12'-6"	52'	11'-7"	54'-11"	16'-4"	53'-8"	21'	52'-1"	25'-9"*	49'-11"*	N/A	N/A

OPTIONAL FEATURES:

- Gas, diesel and electric power sources available for all lengths

MOVER KIT FEATURES

Hydraulic Conveyor Mover Kit for all lengths c/w the following standard features:

- Joystick power steering
- Hydraulic lift for transport



PEOPLE. PRODUCTS. PERFORMANCE.

meridianmfg.com | conveyors@meridianmfg.com | (800) 830-2467

© 2019 Meridian Manufacturing, Inc. Registered Trademarks Used Under License. Printed in CANADA (05/2019)