KOHLER. COMMAND PRO. EFI 32.5–38 HP Engines



THE MUSCLE YOU NEED FOR COMMERCIAL APPLICATIONS.

Whatever the job or power range, the KOHLER_® Command PRO_® 999 cc engine models from 32.5 to 38 hp—takes the gas engine to powerful heights of horsepower, torque and reliability. Redesigned to feature the latest engine cooling technology to improve durability.



KOHLER COMMAND PRO

PROVEN DURABILITY AND RELIABILITY

- Heavy-duty sleeve bearings provide extra protection for commercial loads
- Fully integrated oil cooler extends engine and oil life

EXCEPTIONAL PERFORMANCE

- Robust torque output handles the toughest commercial applications
- Advanced governor response delivers
 power without slowing the engine

EASY TO MAINTAIN

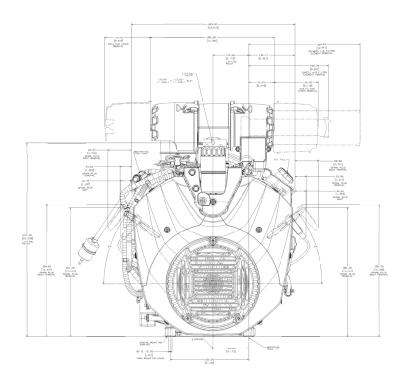
- Large access panels provide easy access for engine cleaning
- Optional heavy-duty grass screen chops debris to keep the engine clean
- Top-mounted oil filter makes oil changes simple

• Hydraulic lifters mean zero maintenance on the valve train

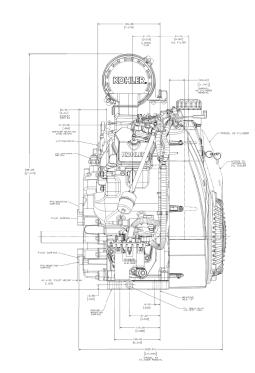
• Easy routine maintenance and service means more time on the job, less time in the shop

KOHLER[®] **COMMAND PRO**[®] **32.5–37 HP Horizontal-Shaft Engines**

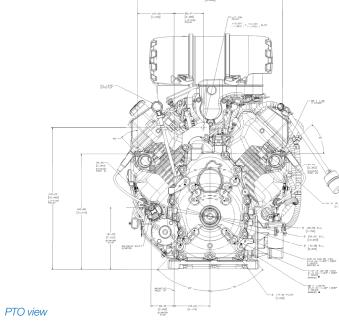
HEAVY-DUTY AIR CLEANER

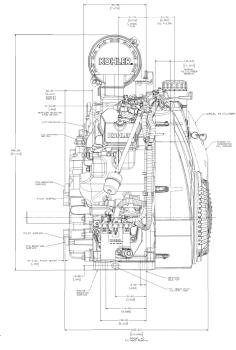


Front view



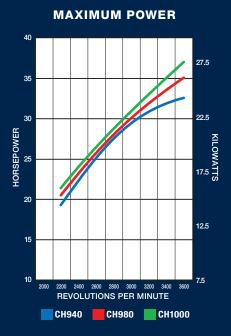
Starter side view



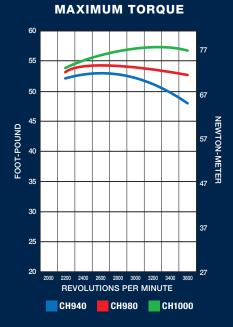


Oil filter side view



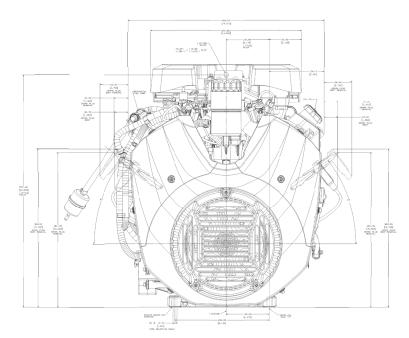




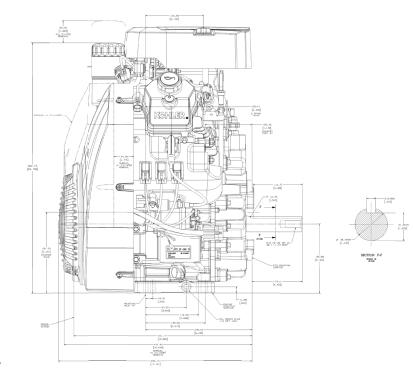


KOHLER. COMMAND PRO. EFI 35–38 HP Horizontal-Shaft Engines

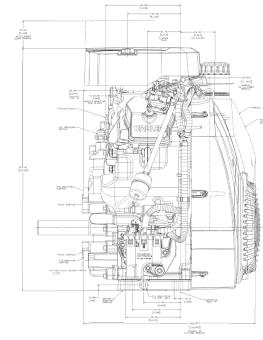
LOW-PROFILE AIR CLEANER



Front view



PTO view

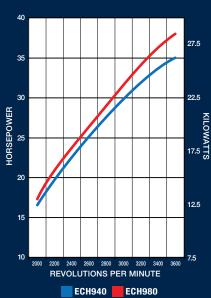


Oil filter side view

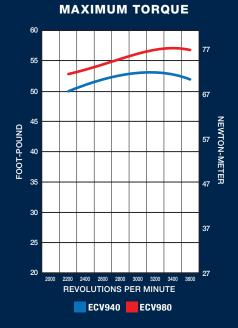
Starter side view



05 8-C-10 8-C-100 8-C-

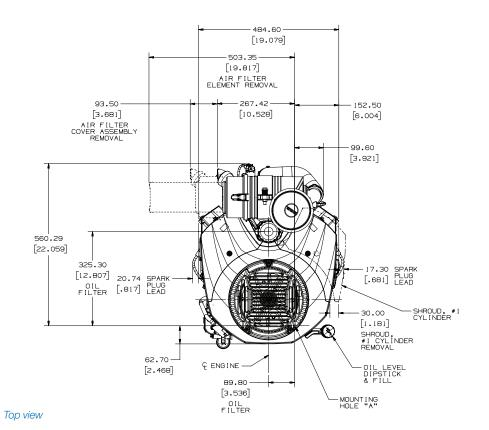


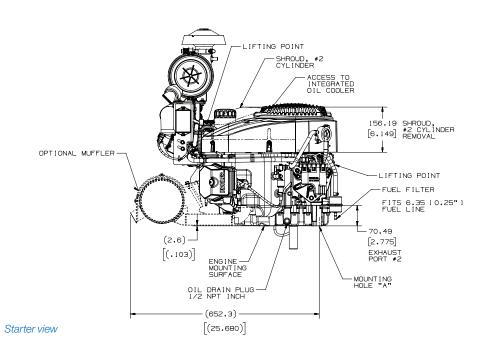
MAXIMUM POWER

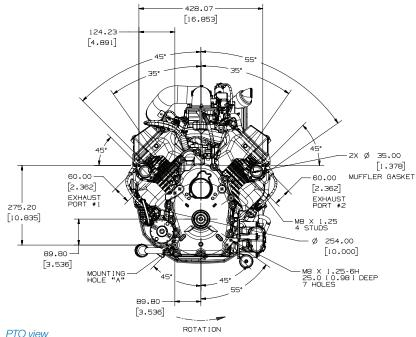


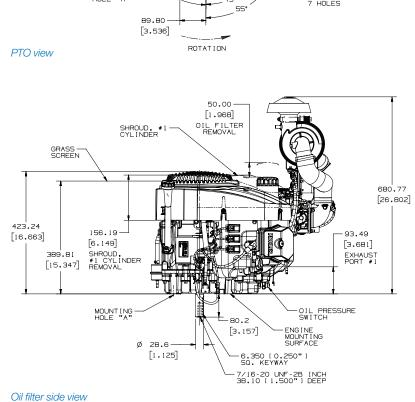
KOHLER COMMAND PRO EFI **34–38 HP Vertical-Shaft Engines**

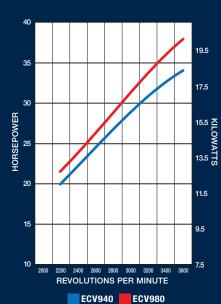
HEAVY-DUTY AIR CLEANER





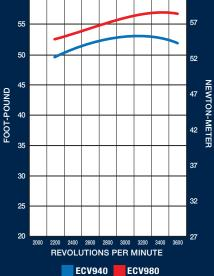






MAXIMUM POWER

MAXIMUM TORQUE



FEATURES AND OPTIONS







ECV940

STANDARD FEATURES

| Hydraulic valve lifters for quiet operation, no adjustments | Front-mount controls for easy operation and OEM installation | |
|--|--|--|
| High-efficiency fan and screen for superior cooling and longer | Easily accessible service points | |
| engine life | Full-pressure lubricant with filter and Oil | |
| 15-amp charging, regulated | Sentry _™ automatic Iow-oil/shutdown system | |

ECH940

KOHLER. COMMAND PRO.

| ENGINE TYPE | | Four-cycle; gasoline; OHV; cast-iron cylinder liners; aluminum block; large-capacity air, fuel and oil filters; high-performance spark plugs; two-barrel carburetor; hydraulic valve lifters | | | | | | |
|-----------------------|----------------------|---|-----------------------|---|-----------------------|-----------------------|---|-----------------------|
| MODEL | | CH940 | ECH940 | ECV940 | CH980 | ECH980 | ECV980 | CH1000 |
| GROSS POWER @3600 RPM | Max. hp (kW) | 32.5 (24.2) | 35 (26.1) | | 35 (26) | 38 (28.3) | | 37 (27.5) |
| DISPLACEMENT | cu in (cc) | | | | 61 (999) | | | |
| BORE | in (mm) | | | | 3.5 (90) | | | |
| STROKE | in (mm) | | | | 3.1 (78.5) | | | |
| PEAK TORQUE @ RPM | ft-Ib (Nm) | 53.5 (71.8) @ 2600 | 56.0 (75.9) @ 3000 | 53.0 (71.8) @ 3200 | 54.3 (73.6) @ 3400 | 58.0 (78.6) @ 3400 | 56.9 (72.2) @ 3400 | 57.4 (77.8) @ 3200 |
| COMPRESSION RATIO | | | | | 8.8:1 | | | |
| DRY WEIGHT | lb (kg) | 131 (60) | 132 (60) | 134 (61) | 131 (60) | 132 (60) | 134 (61) | 131 (60) |
| OIL CAPACITY | U.S. qt (L) | | | | 2.0 (1.9) | | | |
| LUBRICATION | | Full-pressure lubrication with full-flow filter | | | | | | |
| DIMENSIONS* L x W x H | in (mm) | | r | 22.1 x 19.1 x 26.8 (560 x 485 x 681) | | t | 22.1 x 19.1 x 26.8 (560 x 485 x 681) | t |

*Length is front to rear of engine. Width is valve cover to valve cover. Height is mounting surface to top of air cleaner. †Low-profile air cleaner 15.8 x 19.1 x 23.6 (402 x 484 x 600). Heavy-Duty air cleaner 17.1 x 19.1 x 27.5 (435 x 484 x 699).

POPULAR FACTORY OPTIONS

| Canister mufflers with right, left and | grass screen | | |
|---|--|---------------------------|--|
| center outlets | Engine-mounted controls (CH models) | 20- chai | |
| Filter minder for heavy-duty air cleaner | Remote oil filter | ^{11/} 8- crar | |
| Guard for rotating | Exhaust deflector | erui | |



Large dual drains for faster oil changes

Hardened crank journals for long-life 12-volt solenoid shift starter Electronic ignition with high-performance spark plugs

Solenoid fuel shutdown to limit afterbang

3-year limited warranty

ark arrestor

and 25-amp

- and ^{17/}16-inch nkshaft diameters Front drive shaft

Customer mounting pilot (CH models)

EMC- and RFI-compliant

For more information, contact your KOHLER source of supply. Or call toll-free in the United States and Canada 800-544-2444.

 KohlerEngines.com

 PRINTED IN U.S.A
 E-2130-F
 10/16
 © 2016 KOHLER CO.

