Technical sheet:

MRT 2545 115

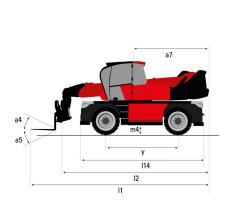
VISION

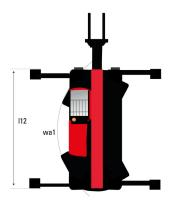


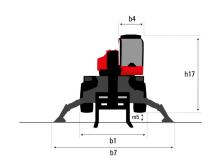


	MRT 2545 115 Created on October 8, 2022 at 11:14:48 a.r	n. UI
Capacities	Metric	
Max. capacity	4500 kg	
Max. lifting height	24.60 m	
Max. outreach	19.50 m	
Weight and dimensions		
Overall width	b1 2.48 m	
Overall height	h17 3.04 m	
-		
Overall cab width		
Ground clearance	m4 0.37 m	
Wheelbase	y 2.73 m	
Tilt-up angle	a4 10 °	
Tilt-down angle	a5 107°	
Turret rotation / rotation (Max.)	400 ° or 360 °	
Overall weight	15910 kg	
Forks length / width / section	I / e / s 1200 mm x 125 mm x 50 mm	
Wheels		
Standard tyres	18-19,5	
Drive wheels (front / rear)	2/2	
Steering mode	2 wheel steer, 4 wheel steer, Crab mode	!
Stabilisers		
Stabs Type	Spider Type	
Controls with stabs	Stabs Commands Individual or Simultaneo	us
Engine Engine		
Engine brand	Deutz	
Engine norm	Stage V / Tier 4	
Engine model	TCD 3.6 L4	
I.C. Engine power rating / Power (kW)	86.50 kW / 85 kW	
Max. torque / Engine rotation (min)	460 Nm @ 1600 rpm	
	4 - 3620 cm ³	
Number of cylinders - Capacity of cylinders		
Engine cooling system	Water cooled	
Number of batteries / Battery / Batteries capacity	2 x 12 V / 120 Ah	
Battery starting current	(EN)850 A	
Transmission		
Transmission type	Hydrostatic	
Number of gears (forward / reverse)	22	
Max. travel speed	40 km/h	
Drawbar pull (Laden)	9700 daN	
Parking brake	Automatic negative parking brake	
Service brake	Oil-immersed multi-discs braking on front & rea	ır axles
Performances		
Gradeability (laden / unladen)	48.70 % / 49.80 %	
Hydraulics		
Hydraulic pump type	Variable displacement pump	
Hydraulic flow	116 l/min	
Hydraulic Pressure	275 bar	
Tank capacities		
Engine oil	111	
Hydraulic oil	1441	
Fuel tank	130	
Diesel Exhaust fluid (AdBlue® type)	111	
Noise and vibration	(0.12	
Noise at driving position (LpA)	68 dB	
Environmental noise (LwA)	106 dB	
Vibration to whole hand/arm	< 2.50 m/s²	
Miscellaneous		
Steering wheels (front / rear)	2/2	
Controls	2 Joysticks	
Safety cab homologation	Cabin ROPS - FOPS Level 2	
Attachment recognition system (E-Reco)	Standard	

MRT 2545 115 - Dimensional drawing





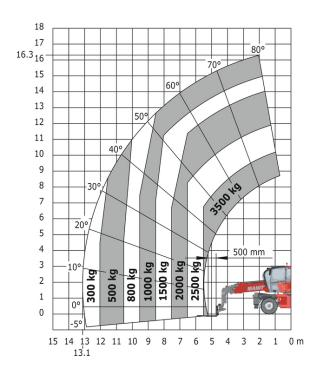


Other data	
Overall length (with forks)	
Length to face of forks	
Length of frame	
Wheelbase	
Ground clearance	
Counterweight offset (turret at 90°)	
Tilt-up angle	
Tilt-down angle	
Overall length at stabilisers	
External turning radius (over tyres)	
Overall width	
Overall width with stabilisers extended	
Overall cab width	
Overall height	
Ground clearance under front tires on stabilizers	

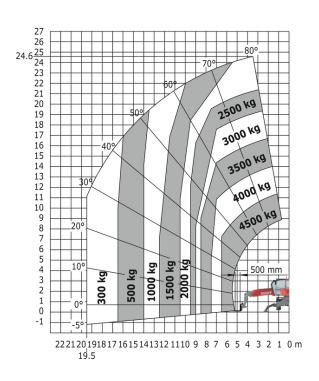
	Metric
l1	8.92 m
12	7.72 m
l14	4.97 m
у	2.73 m
m4	0.37 m
a7	3.02 m
a4	10 °
a5	107 °
l12	4.71 m
Wa1	4.16 m
b1	2.48 m
b7	4.98 m
b4	0.96 m
h17	3.04 m
m5	0.18 m

MRT 2545 115 - Load chart

Machine on tyres with forks Metric

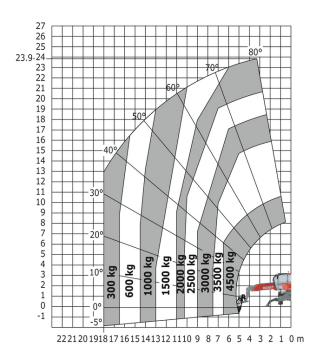


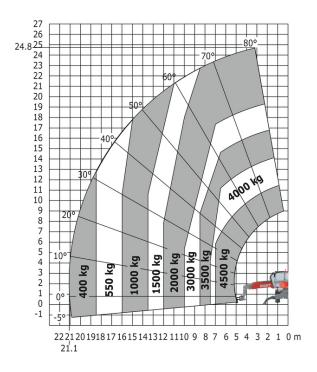
Machine on lowered stabilisers with forks Metric



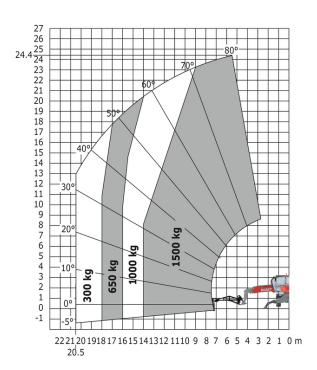
Machine on lowered stabilisers with winch 5000 kg Metric

Machine on lowered stabilisers with hook 5000 kg (Metric)

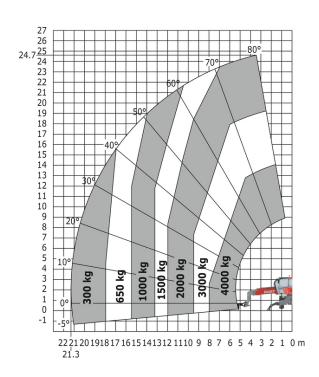




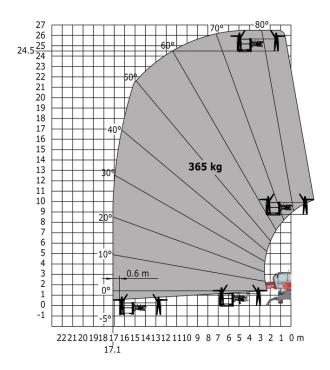
Machine on lowered stabilisers with 1500 kg jib with winch (Metric)

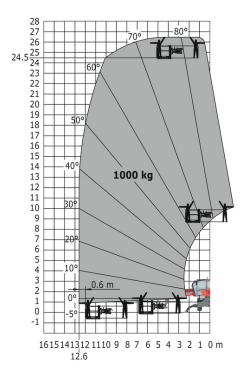


Machine on lowered stabilisers with jib 4000 kg (Metric)



Machine on lowered stabilisers with 365 kg platform Metric Machine on lowered stabilisers with 1000 kg platform Metric









Head Office

B.P. 249 - 430 rue de l'Aubinière 44150 Ancenis Cedex - France Tel: +33 (0)2 40 09 10 11 - Fax: +33 (0)2 40 09 10 97 www.manitou.com



This publication provides a description of the configuration versions and options for Manitou products, which may differ for equipment. The equipment presented in this brochure may be part of a series, as an option, or it may not be available, depending on the versions. Manitou reserves the right, at any time and without notice, to amend the specifications described and represented. The specifications provided do not bind the manufacturer. For more details, please contact your Manitou agent. This is not a contractually binding document. The presentation of the products is not contractually binding. List of specifications non-exhaustive. The logos as well as the visual identity of the company are owned by Manitou and cannot be used without authorisation. All rights reserved. The photos and diagrams contained in this brochure are only provided for consultation and information purposes.

MANITOU BF SA - Limited company with board of directors - Share capital: 39,668,399 euros - 857 802 508 RCS Nantes