Technical sheet:

MRT 1645 115

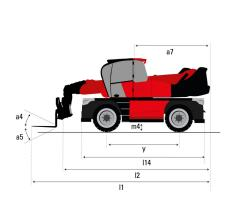
VISION

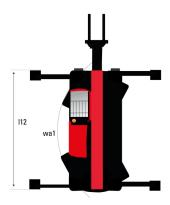


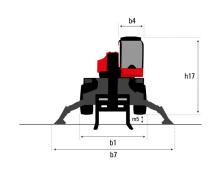


| | | 3:00:08 p.m. U |
|--|----------------------------------|--------------------|
| Capacities | Metric | |
| Max. capacity | 4500 kg | |
| Max. lifting height | 15.80 m | |
| Max. outreach | 13.50 m | |
| Veight and dimensions | | |
| verall width | b1 2.42 m | |
| verall height | h17 3.04 m | |
| verall cab width | b4 0.96 m | |
| round clearance | m4 0.37 m | |
| /heelbase | y 2.43 m | |
| ilt-up angle | a4 12 ° | |
| ilt-down angle | a5 105° | |
| urret rotation | 400 ° | |
| verall weight | 13305 kg | |
| orks length / width / section | I / e / s 1200 mm x 125 mm x | 50 mm |
| /heels | | |
| tandard tyres | 405/70-20 | |
| rive wheels (front / rear) | 2/2 | |
| teering mode | 2 wheel steer, 4 wheel stee | ar Crah mode |
| tabilisers | Z Wilder Steer, 4 Wilder Stee | i, Clab illoue |
| | Wing Type | |
| tabs Type | Stabs Commands Individual o | on Cimoulton a aus |
| controls with stabs | Stabs Commands individual C | ir Simurtaneous |
| ngine | | |
| ngine brand | Deutz | |
| ngine norm | Stage V / Tier 4 | 1 |
| ngine model | TCD 3.6 L4 | |
| C. Engine power rating / Power (kW) | 86.50 kW / 85 k | |
| fax. torque / Engine rotation (min) | 460 Nm @ 1600 r | pm |
| lumber of cylinders - Capacity of cylinders | 4 - 3620 cm³ | |
| ngine cooling system | Water cooled | |
| lumber of batteries / Battery / Batteries capacity | 2 x 12 V / 120 A | ۲þ |
| attery starting current | (EN)850 A | |
| ransmission | | |
| ransmission type | Hydrostatic | |
| lumber of gears (forward / reverse) | 2 2 | |
| fax. travel speed | 40 km/h | |
| rawbar pull (Laden) | 9700 daN | |
| arking brake | Automatic negative park | ting brake |
| ervice brake | Oil-immersed multi-discs braking | on front & rear ax |
| erformances | | |
| iradeability (laden / unladen) | 46.60 % / 50.90 | % |
| ydraulics | | |
| ydraulic pump type | Variable displacemen | nt pump |
| ydraulic flow | 116 l/min | тритр |
| lydraulic Pressure | 275 bar | |
| ank capacities | 273 bai | |
| ngine oil | 111 | |
| ydraulic oil | 1441 | |
| • | | |
| uel tank | 130 | |
| iesel Exhaust fluid (AdBlue® type) | 111 | |
| oise and vibration | | |
| oise at driving position (LpA) | 68 dB | |
| nvironmental noise (LwA) | 106 dB | |
| ibration to whole hand/arm | < 2.50 m/s ² | |
| fiscellaneous | | |
| teering wheels (front / rear) | 2/2 | |
| ontrols | 2 Joysticks | |
| afety cab homologation | Cabin ROPS - FOPS L | .evel 2 |
| Attachment recognition system (E-Reco) | Standard | |

MRT 1645 115 - Dimensional drawing





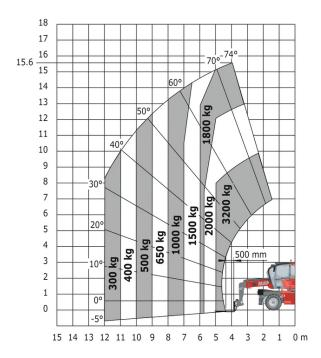


| Other data | |
|---|--|
| Overall length (with forks) | |
| Length to face of forks | |
| Length of frame | |
| Wheelbase | |
| Ground clearance | |
| Counterweight offset (turret at 90°) | |
| Tilt-up angle | |
| Tilt-down angle | |
| Overall length at stabilisers | |
| External turning radius (over tyres) | |
| Overall width | |
| Overall width with stabilisers extended | |
| Overall cab width | |
| Overall height | |
| Ground clearance under front tires on stabilizers | |
| Ground Grounding under Front und on Stabilization | |

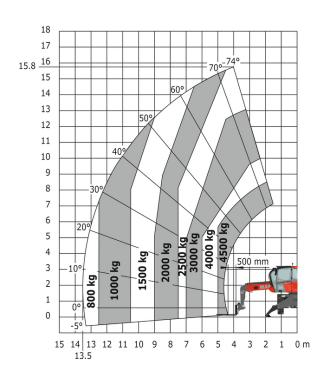
| | Metric |
|----|--------|
| 1 | 7.58 m |
| 2 | 6.38 m |
| 4 | 4.67 m |
| y | 2.43 m |
| 14 | 0.37 m |
| 7 | 2.50 m |
| 4 | 12 ° |
| 5 | 105 ° |
| 2 | 4.41 m |
| a1 | 3.92 m |
| 1 | 2.42 m |
| 7 | 4.01 m |
| 4 | 0.96 m |
| 17 | 3.04 m |
| 15 | 0.18 m |

MRT 1645 115 - Load chart

Machine on tyres with forks Metric

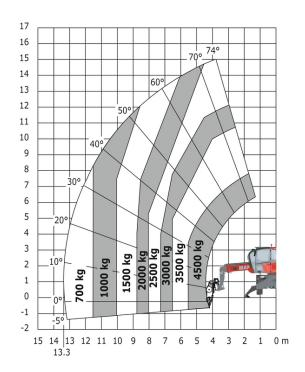


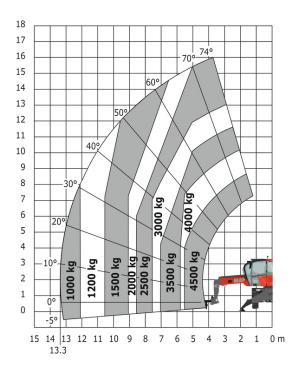
Machine on lowered stabilisers with forks Metric



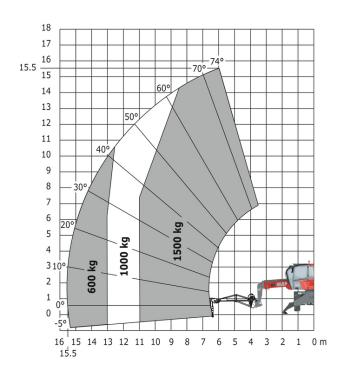
Machine on lowered stabilisers with winch 5000 kg Metric

Machine on lowered stabilisers with hook 5000 kg (Metric)

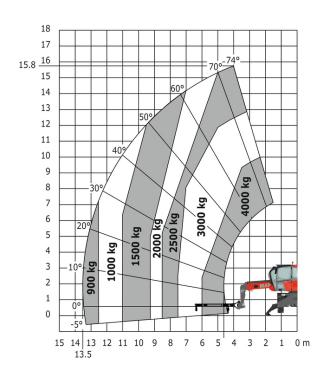




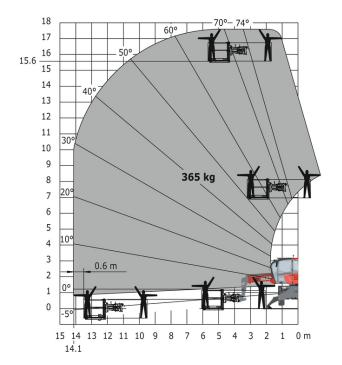
Machine on lowered stabilisers with 1500 kg jib with winch (Metric)

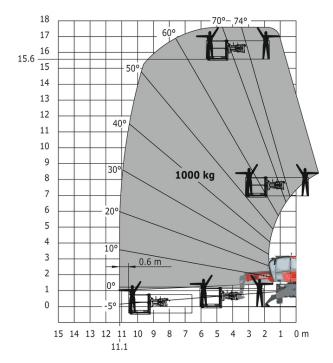


Machine on lowered stabilisers with jib 4000 kg (Metric)



Machine on lowered stabilisers with 365 kg platform Metric Machine on lowered stabilisers with 1000 kg platform Metric









Head Office

B.P. 249 - 430 rue de l'Aubinière 44150 Ancenis Cedex - France Tel: +33 (0)2 40 09 10 11 - Fax: +33 (0)2 40 09 10 97 www.manitou.com



This publication provides a description of the configuration versions and options for Manitou products, which may differ for equipment. The equipment presented in this brochure may be part of a series, as an option, or it may not be available, depending on the versions. Manitou reserves the right, at any time and without notice, to amend the specifications described and represented. The specifications provided do not bind the manufacturer. For more details, please contact your Manitou agent. This is not a contractually binding document. The presentation of the products is not contractually binding. List of specifications non-exhaustive. The logos as well as the visual identity of the company are owned by Manitou and cannot be used without authorisation. All rights reserved. The photos and diagrams contained in this brochure are only provided for consultation and information purposes.

MANITOU BF SA - Limited company with board of directors - Share capital: 39,668,399 euros - 857 802 508 RCS Nantes