## HYDRAULIC FILTERS PRESSURE AND RETURN LINE STYLE



## CLEANER HYDRAULIC SYSTEMS REDUCE CONTAMINATION

Muncie Power's hydraulic filters reduce contamination related failures and equipment down time by ensuring cleaner hydraulic systems. We offer both nominal and absolute filtration with flow to 100 GPM.



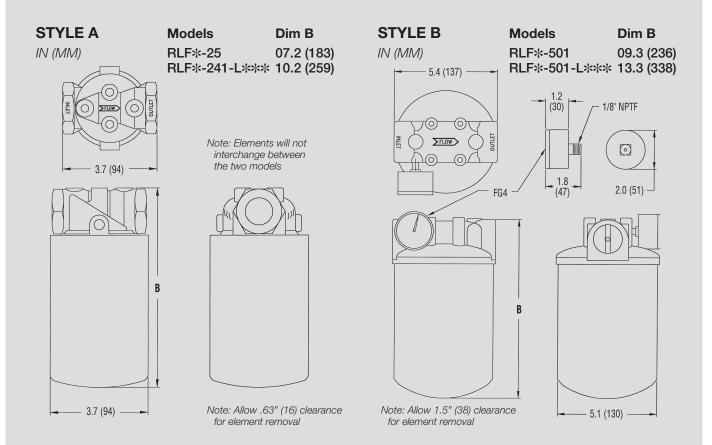
STANDARD MODEL SPECIFICATIONS								
MODEL NUMBER	MODEL STYLE	MEDIA TYPE	MICRON RATING	BYPASS SETTING	PORT TYPE	PORT SIZE	GAUGE NO.*	REPLACE. ELEMENT
RETURN LINE								
RLF*-25	А	С	10	25	NPT (2)	-16	FG-4	RE-25
RLF*-501	В	С	10	25	NPT (2)	-20	FG-4	RE-501
RLF*-100	С	С	10	25	NPT (2)	-24	FG-4	RE-501
RLF*-101	С	С	25	25	NPT (2)	-24	FG-4	RE-101
RLF*-241-L10G25P66	А	G	10	25	NPT (2)	-16	FG-4	RE-241L100
RLF*-501-L10G25P77	В	G	10	25	NPT (2)	-20	FG-4	RE-501L10G
TANK TOP RETURN LINE								
TRLF*-501	Е	С	10	25	NPT (2)	-20	FG-4	TRE-501
TRLF*-503	Е	С	10	15	ODT (1)	-20	FG-3	TRE-501
TRLF*-503-10G25S77	Е	G	10	25	ODT (1)	-20	FG-4	TRE-501100
49T37524	Е	С	10	25	ODT (2)	-20/24	FG-4	TRE-503(2)
PRESSURE LINE								
PLFR-451-10C50S55**	D	С	10	50	ODT (2)	-12	NA	PRE-451100
PLFR-451-10C50S66**	D	С	10	50	ODT (2)	-16	NA	PRE-451100

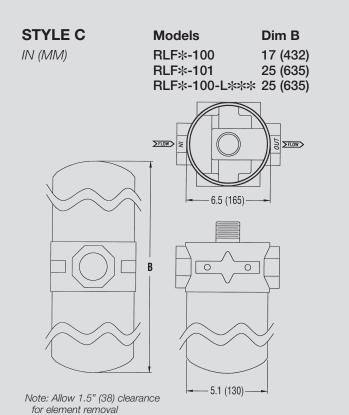
 $<sup>^{\</sup>star}$  Add letter G to model number to include gauge. All gauge ports are 1/8 NPT.

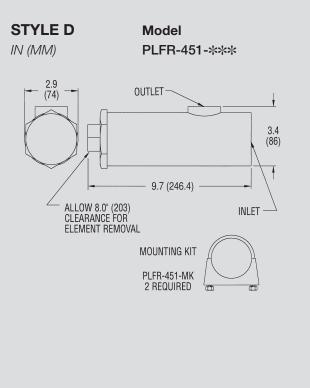
Note: Use electrical indicator switch part no. PM-515A to replace visual indicator FG-4. Does not include wiring and panel light.

<sup>\*\*</sup> Requires two mounting kits: PLFR-451-MK.

## STANDARD MODEL STYLES







## STANDARD MODEL STYLES (CONT)

