

Innovators in the Manufacture of Agricultural and Commercial Equipment

QUALITY - TESTED - PROVEN - DURABLE!

2957 CLE SWE MOR

Maximize Yield and Reduce Cost

Maximize baleage yield with less effort and time than conventional wrapping methods. Reduce wrap costs by wrapping only the diameter of the bale. The H&S LW1100 Linewrap efficiently wraps round bales from 4' - 6' diameter, and large square bales up to 6'6" lengthwise or 5' long crosswise on riser.

Bale Trip Switch Arm



• The **open design** of the 7' bale platform allows debris to fall through. The length of travel of the push bar is controlled with adjustable limit switches to reduce cycle time.

• The Linewrap's two 30" **pretensioners** have a 65% stretch that allows for a tightly wrapped bale.

• Bale guides center the bales for wrapping and are easily adjusted.

5

Hoop Start/Stop Switches





 The Linewrap's independent power source is a Honda iGX390 gas engine with electric start. An 18 amp alternator powers the hydraulic system which controls all machine functions.

LITY FOR ROUND OR SQUARE BALES




Standard LED light kit is perfect for evening and night wrapping in cooler conditions.

1100 H&S LINEWRAP

The Linewrap controls are conveniently located.

- 1. Automatic/manual operation
- 2. Manual hoop revolution
- 3. Bale pusher movement
- 4. Start/reset switch
- 5. Tailgate/brake lock
- 6. Hoop speed control for wrap

Emergency Stop Cable





• The tailgate has a transport bar to lock the tailgate.

• A hydraulic shutoff valve that must be closed for transport.

 The riser kit that allows square bales to be wrapped crosswise is standard equipment.

 A shutoff valve locks the **brakes** hydraulically against the tires. This prevents the wrapper from rolling ahead too easily when wrapping so proper pressure is kept between bales.







BALE WRAPPER

r c) 0)9121

ALLOWS FOR **ONE** OPERATOR TO LOAD WHILE THE MACHINE WRAPS. AN OPTIONAL REMOTE CONTROL IS AVAILABLE FOR SIDE LOADING AND STOPPING THE WRAPPING CYCLE.



out manually to push the bales further down the bale ramp and complete the process.



When wrapping is finished, the bale-push is extended The telescoping transport pole is pinned to the steering assembly when wrapping to keep the Linewrap in a straight line or to steer around obstacles.


MODEL		
POWER	HONDA iGX390 W/ELECTRIC START	
HYDRAULICS	9½ GALLON SELF-CONTAINED RESERVOIR	
CONTROLS	AUTOMATIC AND MANUAL/OPTIONAL REMOTE	
SHIPPING LENGTH	16' 10"	
WIDTH	8' 10"	
HEIGHT	9' 4"	
WEIGHT	4,300 LBS.	
LENGTH W/TAILGATE DOWN	22' 9"	
TIRES	(4) 11L - 15	
FILM TENSIONER	(2) 30" X 65%	
BALE CAPACITY: ROUND SQUARE SQUARE	UP TO 6' 6' 6" LENGTHWISE 5' CROSSWISE	

OPTIONAL FEATURES





An **optional** electric over hydraulic steering assembly is controlled by the loading operator with a remote control (B).



The optional Riser Shelf and 3rd Spear is needed to wrap up to $6\frac{1}{2}$ long square bales lengthwise.


The control box **(C)** and remote control (B) can be ordered with your choice of either of the following options:

- Bale wrapping start and stop or
- Bale wrapping start/stop and steering of the Linewrap



BALE TRANSPORT

BT314 EIGHT BALE CAPACITY



S HE

MODEL	BT814
OVERALL LENGTH	28' 10"
OVERALL WIDTH	102"
BALE CRADLE	WIDTH - 411/2", LENGTH - 49"
WEIGHT W/TIRES	2080#
OPTIONAL TIRES	REAR - 121⁄2 X 15, FRONT - 11 X 15
FRAME-MAIN BEAM	10" X 4" X 5/16" WALL
BALE ARMS	5" X 5" X 3/16" WALL
G.V.W. CAPACITY	14,000#

2957 BALE PROCESSOR

2 MODELS TO CHOOSE FROM!

With heavy-guage steel and strong welds, the 2579 & 2958 bale processors shred round or square hay bales, corn stalk bales, and even baleage bales easily!

 Built in PTO shaft & hydraulic hose storage bracket

 Fully adjustable clevis hitch

> Unibody frame construction with high clearance

 The optional deflector windrows product or feeds directly into bunks



Model 2957 - Left Discharge Model 2958 - Right Discharge

Process high moisture hay and silage bales with ease!

NEW TIRE OPTION 16.5 x 16.1 10 PLY ALLIANCE All Super Tires/Wheels

*Tires shown in photos are no longer available and have been replaced by 14L X 16.1 flotation tires.

EFT OR RIGHT DISCHARGE




MODEL	LEFT DISCHARGE 2957	RIGHT DISCHARGE 2958
OVERALL LENGTH	193"	193"
WIDTH	119"	119"
HEIGHT (BODY ONLY)	98"	98"
TIRES	14L X 16.1	14L X 16.1
EMPTY WEIGHT	5,700 LBS.	5,800 LBS.
PTO	1¾" 21 SPLINE 1000 RPM	1¾" 21 SPLINE 1000 RPM
HEAVY DUTY HITCH JACK	STANDARD	STANDARD
ADJUSTABLE HITCH WITH HEAVY DUTY CLEVIS	STANDARD	STANDARD
HYDRAULIC CIRCUITS REQUIRED	STANDARD - 2 3RD REMOTE NEEDED FOR HYD. DEFLECTOR	STANDARD - 2 3RD REMOTE NEEDED FOR HYD. DEFLECTOR
CHAMBER LENGTH	95"	95"
ROTOR SWING DIAMETER	251⁄8"	251⁄8"
NUMBER OF HAMMERS	32	32
HAMMER SIZE	1⁄2" X 2" X 51⁄4"	1⁄2" X 2" X 51⁄4"
ROTOR LENGTH	83"	83"
WHEEL TRACK	96"	96"
MINIMUM HORSEPOWER	100 HP	100 HP
HYDRAULIC DEFLECTOR LIFT	OPTIONAL	OPTIONAL

Fully adjustable loading forks handle all sizes of bales, round or square. Load up to 20 small square bales.



The Bale Processor's **cradle system** constantly and evenly feeds the hammers. Unlike systems that must unroll the bale before shredding, the unique hydraulic cradle rocks bales over the hammers, so the entire cross-section of the bale can be shredded at once.



Remove twine through the easy access door, opposite of the discharge.

STRONG HERITAGE STRONG PEOPLE

STRONGER FUTURE!

For over 50 years, H&S Manufacturing has made life better. Our team is committed to building long-lasting relationships and high performance machinery. As we continue to grow and move forward we want you to farm smarter with our most reliable and innovative farming equipment.

H&S is proud to be American Made!







Warranty: See operators manual for warranty details and limitations. H&S reserves the right to change its products or the description at any time without notice or obligation.

1/20 3M

Models and specifications are subject to change without prior notice.



H&S MANUFACTURING

2608 S. Hume Avenue Telephone (715) 387-3414 FAX (715) 384-5463 • Website www.hsmfgco.com MARSHFIELD, WI 54449



H&S WAREHOUSE 10145 Lakeshore Road P.O. Box 1260 • Telephone (716) 736-7595 FAX (716) 736-7596 • Website www.hsmfgco.com **RIPLEY, NY 14775**