Reel Auggie<sup>®</sup> / Reel Commercial TMR Mixers 3100 / RA 100 SERIES / RC 200 SERIES / RC 3120











# **MAXIMIZE EFFICIENCY AND MIXING PERFORMANCE**

QUALITY PERFORMANCE WITH THE LOWEST POSSIBLE INPUT COSTS IS THE GOAL OF EVERY OPERATION. THE FAST, GENTLE MIXING OF KUHN KNIGHT REEL MIXERS HELPS MAXIMIZE EFFICIENCY AND MINIMIZE EXPENSE. THE REEL AND AUGER DESIGN ELIMINATES MUCH OF THE FORCE AND PRESSURE SEEN WITH OTHER MIXER TYPES. THE RESULT IS LOW HORSEPOWER REQUIREMENTS AND LESS FUEL CONSUMPTION FOR A MORE ECONOMICAL OPERATION.

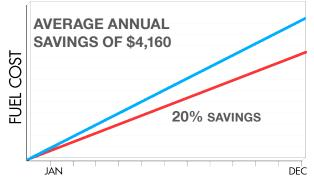


#### Summary

he Reel Advantage
100 Series
A 125 & 130
A 136 & 142 10-1
C 200 Series
C 3120
tationary & Truck Models
ptions
pecifications

#### ANNUAL SAVINGS

Fuel savings based on lower power requirement and shorter mix time compared to similar sized load in a vertical mixer. Estimated savings based on three hours of use per day using diesel fuel at \$4.00 per gallon. Actual savings may vary depending on application.



Models	Mixing Capacity	Reel Type	Available Configurations						
3115	150 ft <sup>3</sup> (4.2 m <sup>3</sup> )	Standard	Trailer, Stationary						
3120	220 ft <sup>3</sup> (6.1 m <sup>3</sup> )	Standard	Trailer, Truck, Stationary						
RA 125	250 ft <sup>3</sup> (7.1 m <sup>3</sup> )	Standard or Helix	Trailer, Truck, Stationary						
RA 130	300 ft <sup>3</sup> (8.5 m <sup>3</sup> )	Standard or Helix	Trailer, Truck, Stationary						
RA 136	360 ft <sup>3</sup> (10.2 m <sup>3</sup> )	Helix	Trailer, Truck, Stationary						
RA 142	420 ft <sup>3</sup> (11.9 m <sup>3</sup> )	Helix	Trailer, Truck, Stationary						
RC 250	500 ft <sup>3</sup> (14.2 m <sup>3</sup> )	Helix	Trailer, Truck, Stationary						
RC 260	600 ft <sup>3</sup> (17 m <sup>3</sup> )	Helix	Trailer, Truck, Stationary						
RC 270	700 ft <sup>3</sup> (19.8 m <sup>3</sup> )	Helix	Trailer, Truck, Stationary						
RC 295	950 ft <sup>3</sup> (26.9 m <sup>3</sup> )	Helix	Trailer, Truck, Stationary						
RC 3120	1,200 ft <sup>3</sup> (34 m <sup>3</sup> )	Helix	Trailer, Truck						

# THE **REEL** ADVANTAGE

Reel mixers are ideal for dairy and beef producers mixing rations with high percentages of processed roughages or distillers grains. The reel thoroughly mixes rations gently without causing excessive damage to the feed ingredients, preserving desired ingredient particle length or size for your herd.

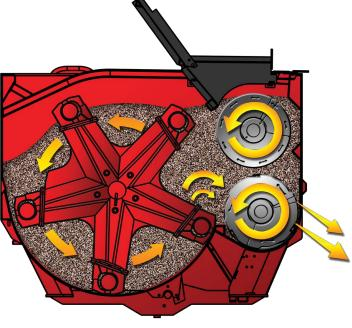
Reel mixers provide the ultimate versatility. From the popular, multi-purpose trailer models, to the fast, convenient transport offered by truck mounted machines, to stationary models that are ideal for central mixing, there is a mixer to meet the needs of any operation. These machines also offer a low standard loading height for easy loading with skid steers.











#### SUPERIOR FEED MOVEMENT

- The large reel gently lifts material up into the side augers for excellent side-to-side movement.
- The upper auger moves material rearward, while the lower auger moves material forward for end-to-end mixing. This helps feed continually charge the door during discharge.



#### CONSISTENT MIXING AND DISCHARGE

KUHN Knight reel mixers provide a consistent mix, even with small batches, for a balanced ration from beginning to end. Their quick, even discharge with a more complete cleanout helps save time and maximizes efficiency.



#### SIMPLE FEEDING

With a high discharge point, these mixers allow for the use of a simple slide tray in most feeding situations. The long tray makes it easy to feed deeper into most bunks, while preventing feed loss from the wind. This dependable, lowcost option also results in less maintenance.

### **REEL TMR MIXERS RA 100 / RC 200 / RC 3120**



#### THE ENHANCED REEL DESIGN

The Helix<sup>®</sup> reel has a robust build and has been thoroughly tested to withstand the most challenging conditions. The design of the reel crossbars evens the pressure across the length of the reel for smoother, more consistent operation. It also engages with the feed more smoothly.

#### **OPEN CENTER REEL**

The open-center design eliminates obstructions in the reel and provides superior feed movement and unparalleled mixing action. The benefits are unmistakable, with faster, more consistent mixing, improved load leveling, optimized mixer space utilization and fewer dead spots for ultimate ration quality.

#### SUPERIOR MIXING OF WET **BY-PRODUCT RATIONS**

A mix bar runs diagonally across the center of the reel to help ensure consistent feed movement throughout the entire mixing chamber. The reel crossbars keep feed moving efficiently around the outside of the chamber. The secondary mechanical mixing action from the mix bar provides a fast and thorough mix even in wet, heavy rations with large amounts of distillers grains.

#### IMPROVED LOAD LEVELING

With all potential obstacles removed from the center of the reel, feed is free to flow unobstructed from one end of the mixing chamber to the other. This greatly improves the end-to-end mixing action and helps eliminate uneven filling for optimum load leveling in any ration. Even leveling allows consistent use of the full capacity of the machine for maximum efficiency.

#### FASTER, MORE EVEN UNLOADING AND CLEANOUT

batch faster.

Cleanout speed is a key factor that can limit feeding efficiency, extending feeding cycles and ultimately costing valuable time and money. The opencenter design provides fast, consistent unloading, with quicker, more complete cleanout than competitive models. The result is optimum performance, allowing the operator to move on to the next

#### ENHANCED PERFORMANCE FOR **GRAIN AND ROUGHAGE RATIONS**

The cutting-edge design has been extensively tested with the toughest beef and dairy rations. From dry, dusty materials, to wet, heavy rations, the Reel Auggie® mixers with Helix® reel technology set a standard for quality performance and superior mixing to meet the needs of even the most demanding producers.

### **REEL TMR MIXERS 3100 SERIES**

# **TIME-TESTED DESIGN**

KUHN Knight 3100 Series Reel Auggie® mixers offer the same quality mixing performance and dependable service that has been their hallmark. The time tested, standard reel and auger design provides a fast, thorough mix for a fluffy, palatable ration. Quality components and a rugged design help ensure reliability and long life. These mixers are available in trailer, truck and stationary models with capacities ranging from 150 to 220 cubic feet.

Note: The 3115 is not available as a truck-mounted model



#### REEL TMR MIXERS RA 100 SERIES – RA 125 & 130

# **REPUTABLE RELIABILITY – NOW WITH A TWIST**

Two new models have been added to the RA 100 Series Reel Auggie<sup>®</sup> mixers – The RA 125 & RA 130. These 250 and 300 cubic foot machines continue the tradition of outstanding durability and performance, with proven features that stand out from the competition. After many requests from farmers like you, this capacity range of mixers is now available with the standard reel or the patented Helix reel. The Helix reel, with its open-concept design, offers faster, more consistent mixing and improved load leveling with any ration and excels mixing rations with high percentages of byproducts and/or roughages. The RA 125 and RA 130 are available in trailer, truck and stationary configurations.



#### WELDED AUGER SHAFTS

Auger shafts on both the upper and lower augers are fused to the auger drive flange with a weld, providing a weld joint as strong as the shaft. This results in superior strength and durability over other conventionally welded shafts.



The easy-access front oil bath on the RA 125 & RA 130 keeps drive chains lubricated and ensures a long drive life. Improved sealing eliminates oil leaking out the panel and door keeping the machine clean. The roller chain drive is durable enough to handle batches with the heaviest, wettest, stickiest rations. Spring-loaded chain tensioners ensure proper chain tension and alignment. The rugged chain continuously runs through the enclosed oil bath, constant lubrication leads to added protection and longer life.



#### STANDARD REEL

The standard reel is a time-tested design going back to the original development of the reel mixers. This is the lower cost reel option and performs extremely well in free-flowing rations with a lower amount of roughage. Those of you mixing a high amount of ethanol byproducts or higher amounts of roughages should consider upgrading to the Helix reel.

The standard reel consists of a main center tube supporting four spring-loaded straight bars. The springs serve as protectors from obstructions to both the reel and the side wall. Poly wipers on two of the bars assist with cleanout especially with granular, free-flowing materials.

3115 & 3120 are only available with standard reel









#### HELIX REEL



The flexibility of choosing between a standard or Helix reel is a true advantage on the new RA 125 & RA 130. The standard reel does an excellent job mixing, but if you're mixing stickier or higher-roughage rations, the open-center Helix reel is your answer.

The cutting-edge design has been extensively tested with the toughest beef and dairy rations. A mix bar runs diagonally across the center of the reel to help ensure consistent feed movement throughout the entire mixing chamber. The reel crossbars keep feed moving efficiently around the outside of the chamber. The secondary mechanical mixing action from the mix bar provides a fast and thorough mix even in wet, heavy rations with large amounts of distillers grains.

Only available as an option on the RA 125 & RA 130

### REEL TMR MIXERS RA 100 SERIES – RA 136 & 142

# **PROVEN RELIABILITY**

The KUHN Knight RA 136 and RA 142 Reel Auggie® mixers provide the ultimate versatility, durability and performance. These mixers are ideal for dairy and beef producers mixing rations with high percentages of processed roughages or distillers grains. The Helix® reel, with its open-concept design, offers faster, more consistent mixing and improved load leveling with any ration. Strengthened body and drive components provide superior dependability and long life.

From the popular, multi-purpose trailer models, to the fast, convenient transport offered by truck mounted machines, to stationary models that are ideal for central mixing, there is a mixer to meet the needs of any operation. These machines also offer a low standard loading height for easy loading with skid steers.







**BOLTED AUGER FLANGES** 

Bolted flanges on the upper and lower augers provide strong connections between the auger tubes and drive shafts for superior durability. They also allow for a single-piece front panel that gives added strength and provides a clean look.



**HEAVY-DUTY DISCHARGE DOOR** 

The door discharge and pivot have been redesigned and strengthened for extended service life. The linkage incorporates two ball pivots for smooth operation.





#### LOWERED DROP SIDE

The lowered right side, with a 15" drop, provides a lower side height to provide easier loading, while the two-position axle setting allows versatility to match your unique needs. The upper setting drops the overall height of the machine by 6" for easier loading with skid steers.

UPGRADED REAR DRIVE SHAFT

A heavy, 1 1/2" rear drive shaft provides added strength for dependable service, even in rations heavy in distillers grains.



DEPENDABLE DRIVE

The roller chains have been sized for increased durability and long service life. The entire heavy-duty chain and sprocket drive run continually in an enclosed oil bath for added protection and longer life. The rear location of the oil bath allows for convenient service.



EASY ACCESS DOOR


The new single-handled latch provides easy access to the oil bath. An improved seal keeps oil in, and dirt and debris out, to help minimize wear on drive components and maintain a 11 cleaner appearance.

### REEL TMR MIXERS RC 200 SERIES

# **OUTPERFORM** EXPECTATIONS

KUHN Knight RC 200 Series Reel Commercial mixers provide superior durability and performance with innovative options that separate them from the competition. The Helix<sup>®</sup> reel, with its open-center design, offers fast, consistent mixing and superior load leveling with any ration. The enhanced reel design optimizes the mixing of wet by-product rations, but through extensive testing has proven to provide quality performance in all rations. The heavy-duty drive option offers extended life, in even the most extreme use cycles, and provides the ability to mix the heaviest feedstuffs. These features, combined with the versatility and low horsepower requirements that are the hallmark of the reel and auger design, put these RC models at the head of their class! With truck, trailer and stationary models, and capacities ranging from 500 to 950 cubic feet, there's a machine to fit every feeding situation.





#### **HD DRIVE**

A heavy-duty drive provides heavier chains throughout and a larger diameter countershaft and bearings for added strength and extended life in the toughest mixing conditions and heaviest use cycles. Optional on RC 250 & 260

The splined drive shafts allow a strong, reliable torque transfer and provide easier sprocket alignment and maintenance.









#### SLIDE TRAY LINKAGE

The discharge door and linkage have been reinforced to provide reliable service and long life. The slide tray linkage has also been relocated and improved. This change provides increased adjustability to adapt to different feeding situations and eliminates the possibility of the tray extending over center when opened.

### **OPTIONS**

durability and long life.

## TAILOR YOUR MACHINE TO MEET YOUR RATION'S NEEDS



**GRAIN-AUGER** 

The grain-auger option provides gentle handling of more delicate feeds like flaked corn to maintain ration guality and prevent fines.



**ROUGHAGE-AUGER** 

The roughage-auger option features notched, sectional flighting with weldedin, self-sharpening, hardened knives for better hay handling.



#### RUGGED UNDERCARRIAGE

Straight-single and walking-tandem bogie axle options are available for trailer models, providing flexibility for varied terrain. Both feature heavyduty spindles and hubs for maximum



#### STANDARD OR LOWERED **RIGHT SIDE**

The option of a standard or lowered right side allows customers the flexibility to choose the setup that best matches the needs of their operation.



**ROUGHAGE MAXX®** 

With the Roughage Maxx System, scalloped knives are added to the lower augers to maximize hay processing. The knives provide a more consistent particle length and more even blending of the ration.





# **NEXT GENERATION CATTLE FEEDING**

The KUHN Knight RC 3120 is the newest addition to the KUHN Knight reel mixer lineup. Available in a trailed or truck-mount configuration, the RC 3120 boasts a mixing capacity of 1,200 ft<sup>3</sup>, making it the largest reel mixer offered by KUHN and the largest trailed reel mixer on the market. The large mixing tub features the famous Helix reel, providing fast, thorough mixing of a wide variety of already processed materials. A new sophisticated software provides unmatched automation through KUHN's new truck controls providing the operator simple control over the machine. The RC 3120 not only has the brains for nextgeneration cattle feeding, but also possesses the brawn necessary for demanding applications. No chains and sprockets are used on the RC 3120 drive, only heavy-duty planetary gearboxes used on vertical mixer augers and concrete mixers.



#### DIRECT GEARBOX DRIVE

With the large capacity of the RC 3120, a robust drive is necessary for reliable operation. Instead of using a traditional chain and sprocket drive system, the RC 3120 features a direct planetary gearbox drive. The direct planetary drive offers the capability to separate reel and auger control, providing automation capabilities in addition to providing a heavy-duty drive solution for the largest of KUHN's reel mixer line.

#### **HEAVY-DUTY DRIVE COMPONENTS**

Drive components on the RC 3120 are built to last in high-use applications. Each auger is driven by a planetary gearbox similar to the planetaries used on the VT Vertical Mixers. The reel drive planetary is one of the highest rated gearboxes in a planetary line that is used predominantly in concrete mixer truck applications. The drive components on the RC 3120 are comparable to bringing a twinauger vertical mixer and a concrete mixer together and combining them in one machine!

# **ENHANCED TRUCK MOUNT CONTROL**



#### **NEW MIXING AUTOMATION CAPABILITY**

Offering separate, direct drive of the augers and reel provides new opportunities for automation in th An automatic loading mode can be used to auto turn the augers and reel on, saving on mixer we usage. Mix counter functionality can be set up the mixing components after a designated time the last ingredient. When unloading, the augers controlled independently of the reel as well to p amounts of feed and reduce machine wear and



#### UPDATED TRUCK CONTROLS

d reel	Improved, easy to use truck controls provide operators
ne RC 3120.	with a comfortable, simple operation solution. The RC
comatically	3120 offers increased capabilities while at the same time
ear and fuel	becoming simpler for the operator to run. The in-cab
to turn off	display portion of the updated truck controls allows
e of loading	operators to monitor machine performance and detect
s can be	any issues that may arise. Through the display, managers
place precise	can adjust automation settings, monitor machine use

### **REEL TMR MIXERS** 3100 / RA 100 / RC 200 / RC 3120

# MAXIMIZE FEEDING EFFICIENCY

Whether mixing wood chips or a ration for your livestock, KUHN Knight reel mixers are available in a stationary configuration and are ideal for maximizing feeding efficiency and mixer throughput on any operation. Stationary mixers are perfect for producers with centralized feed storage and multiple mixers running throughout the day. By incorporating centralized mixing, one loader operator is often able to keep multiple mixers constantly running, greatly increasing mixing capacity and reducing labor.



Also, with the addition of delivery boxes, the mixers do not experience the

downtime from driving location to location, and in turn do not receive the additional stress which can be seen from constant travel.

## **STATIONARY** MIXERS:

- ✓ Allow for use of a delivery box that can deliver feed more efficiently, especially with longer travel distances
- V Decrease cycle time since feed can continue to mix while the delivery truck is delivering feed to your livestock
- Minimize stress seen from constant travel





## TRUCK MOUNT OPTIONS

Kuhn North America offers complete factory mounting of mixer to truck chassis. In addition, we are able to alter customer supplied truck chassis to fit your specific feeding needs through modifications in our truck shop.

## **DRIVE SELECTION FOR MAXIMUM PERFORMANCE**

In addition to mechanical drives, the RC 200 Series is also available with a hydrostatic drive. This hydrostatic system is driven off of either a front engine (FEPTO) or rear engine (REPTO) power take-off. Driven off of the engine instead of transmission, hydrostatic drives allow for the mixer speed to be controlled independent of ground speed. The hydrostatic drives also allow for gentler mixer startup, which is especially important in larger units mixing heavier loads.



#### **MECHANICAL DRIVE**

Due to the low horsepower requirement of the reel auger design, a mechanical drive powered by a transmission PTO works well in many feeding situations, at a lower cost than alternative drive options. Mechanical drives are available in a number of different configurations, including front and mid-unit gearbox mounting in order to match up to nearly any truck chassis.

#### HYDROSTATIC DRIVE

## **MULTIPLE** DISCHARGE OPTIONS





#### SLIDE TRAY

The high discharge point of Reel Auggie mixers allows use of the simple, dependable, low-cost slide tray in most applications. It has simple hydraulic controls and the long discharge tray reaches deeper into bunks to prevent feed loss from the wind. Magnets are standard on slide tray.

Available on all models



**CHAIN AND SLAT CONVEYOR** 

Rugged chain and slat conveyor options provide the ultimate in durability and long life. Heavy-duty components ensure reliable service and multiple conveyor length options offer unmatched flexibility to match different feeding situations. *Available on all models except RC 295 & RC 3120* 









#### **REMOVABLE AUGERS & POLY LINERS**

The discharge augers are held on by a single lock nut making<br/>them firmly attached, yet simple to remove for easy cleaning<br/>and service. Long-lasting, replaceable polyethylene chute<br/>liners prevent rust and limit wear.As with the main auger drive, the discharge auger shafts are<br/>splined for a more positive power transfer and longer service<br/>life. The simplified drive design, featuring only two chains and a<br/>remote grease bank, results in easy service and maintenance.4-auger discharge feature4-auger discharge feature

#### **3-AUGER DISCHARGE**

The 3-auger discharge allows adjustment for feeding into higher bunks. It has a simple, hydraulic drive that provides smooth, even discharge. Long lasting, poly chute liners help prevent rust and limit wear. The 3-auger discharge comes standard with fixed tip-off and built-in magnets.

3100 and RA models only

#### **4-AUGER DISCHARGE**

Counter-rotating augers bring the feed to the center of the discharge to increase overall capacity and provide a smooth, even discharge for all ration types. The 4-auger discharge comes standard with power tip-off and built-in magnets. *RC 250, 260 & 270 models only* 





#### SIMPLIFIED DRIVE

### **EFFECTIVE** HAY HANDLING



#### **ROUGHAGE MAXX®**

With the Roughage Maxx System, scalloped knives are added to the lower auger to maximize hay processing. The knives provide a more consistent particle length and more even blending of the ration. The result is a more uniform and palatable ration with reduced sorting for overall better feed efficiency.





HAY MAXX®

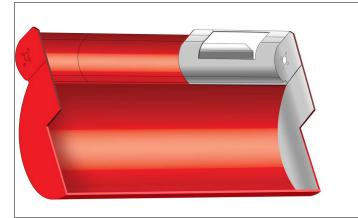
The Hay Maxx System provides enhanced processing of a wide variety of materials. Hay and other bulky materials can be placed on the pan, allowing them to be preprocessed by the upper auger before entering the mixing chamber. Additional aggressive, hardened-edge knives are added to the upper auger that help process the hay to the proper length before entering the mixing chamber.

## **ADDITIONAL** OPTIONS



#### SCALE SYSTEMS

Different scale brands, models and options are available for all types of operations, ranging from the basic to highend feed tracking programs. Optional remote indicators are available for placement that will allow easier viewing.



#### PARTIAL OR FULL STAINLESS STEEL LINER

The partial liner covers the most critical wear areas in the mixer and provides added protection and longer life. The full liner completely covers all of the high-wear areas for unmatched dependability and long service. Both provide added protection when mixing more abrasive or corrosive materials resulting in longer life of the unit shell.

3115 and 3120 are only available with full stainless steel liner

### **REEL TMR MIXERS STATIONARY MODELS**

#### Technical Specifications

	3115	3120	RA 125	RA 130	RA 136	RA 142	RC 250	RC 260	RC 270	RC 295		
Capacity	147 ft <sup>3</sup> (4.2 m <sup>3</sup> )	216 ft <sup>3</sup> (6.1 m <sup>3</sup> )	250 ft <sup>3</sup> (7.1 m <sup>3</sup> )	300 ft <sup>3</sup> (8.5 m <sup>3</sup> )	360 ft <sup>3</sup> (10.2 m <sup>3</sup> )	420 ft <sup>3</sup> (11.9 m <sup>3</sup> )	500 ft <sup>3</sup> (14.2 m <sup>3</sup> )	600 ft <sup>3</sup> (17 m <sup>3</sup> )	700 ft <sup>3</sup> (19.8 m <sup>3</sup> )	950 ft <sup>3</sup> (26.9 m <sup>3</sup> )		
Maximum Net load	4,410 lbs (2,000 kg)	6,480 lbs (2,939 kg)	7,500 lbs (3,402 kg)	9,000 lbs (4,082 kg)	10,800 lbs (4,900 kg)	12,600 lbs (5,715 kg)	15,000 lbs (6,804 kg)	18,000 lbs (8,165 kg)	21,000 lbs (9,525 kg)	28,500 lbs (12,927 kg)		
Overall Height	64" (1	63 in)	69" (1	75 cm)	87" (2	21 cm)		81" (206 cm)		99" (251 cm)		
Mixing Chamber Length	84" (213 cm)	120" (305 cm)	120" (305 cm) 144" (366 cm)		132" (335 cm) 156" (396 cm)		168" (427 cm) 198" (503 cm)		228" (579 cm)	216" (549 cm)		
Overall Width - Mixer Only (No Discharge)	88" (2	24 cm)	92" (234 cm)		108" (2	274 cm)		114" (290 cm)		126" (320 cm)		
Reel Speed	4.5 RPM	5 RPM	8 R	RPM	6.25	RPM		5.2 RPM				
Reel Arms	4	1	2	4	Ę	5						
Lower Auger Flighting Diameter	16" (4	1 cm)	18" (4	16 cm)	20" (5	51 cm)		24" (61 cm)		28" (71 cm)		
Lower Auger Flighting Thickness - Sectional	3/8" (	(1 cm)	3/8" (	(1 cm)	1/2" (1	.3 cm)		5/8" (1	.6 cm)	1		
Lower Auger Tube - Outside Diameter	4" (10	.2 cm)	5 9/16"	(14 cm)	5 9/16"	(14 cm)		6 5/8" (17 cm)		8 5/8" (22 cm)		
Lower Auger Drive Shaft Diameter	2" (5.1 cm)	2 1/2" (6.4 cm)	2 1/2" (	(6.4 cm)	3" (8	3 cm)		3 1/2" (8.9 cm)		5" (12.7 cm)		
Upper Auger Flighting Diameter	14" (3	86 cm)	14" (3	36 cm)	20" (5	51 cm)	22" (5	6 cm)	24" (61 cm)	28" (71 cm)		
Upper Auger Flighting Thickness	3/8" (	(1 cm)	3/8" (	(1 cm)	1/4" (0	).6 cm)		1/2" (1	.3 cm)			
Upper Auger Tube - Outside Diameter	4" (10	.2 cm)	5 9/16"	(14 cm)	8 5/8"	(22 cm)		6 5/8" (17 cm)		8 5/8" (22 cm)		
Upper Auger Drive Shaft Diameter	2" (5.	1 cm)	2 1/2" (	(6.4 cm)	3" (8	3 cm)		3 1/2" (8.9 cm)		4" (10.2 cm)		
Reel Diameter	52" (132 cm)		60" (*	1.5 m)	68" (1	73 cm)		70" (178 cm)		84" (213 cm)		
Reel Driveshaft Diameter	3" (8 cm) 3 1/2" (9 cm)		3 1/2" (	(8.9 cm)	4" (1	0 cm)		5" (13 cm)		8" (20 cm) Tube		
Length - Haypan	84" (213 cm) 96" (244 cm)		96" (2	44 cm)	96" (244 cm)	120" (305 cm)	120" (305 cm)					
Lower Auger Tube - Wall Thickness	1/4" (0.6 cm) 5/16" (0.8 cm)		3/8" (	(1 cm)	3/8" (	(1 cm)	7/16" (	I.3 cm)				
Upper Auger Tube - Wall Thickness	1/4" (0.6 cm)		3/8" (	(1 cm)	5/16" (	0.8 cm)		1/2" (1.3 cm)				
Roller Chain Drive	50-60-80	60H- 80-100H	80-80	H-100H	80-10	0-120	80-100-	100-140- 160-200				
Roller Chain Drive - Heavy Duty							100-120-140-140					
Unit Weight	2,850 lbs (1,293 kg.)	4,809 lbs (2,181 kg)	6,600 lbs (2,994 kg)	7,280 lbs (3,302 kg)	9,310 lbs (4,223 kg)	9,720 lbs (4,409 kg)	12,990 lbs (5,892 kg)	14,800 lbs (6,713 kg)	18,500 lbs (8,391 kg)	21,300 lbs (9,662 kg)		
Weighing System	4-р	oint	4-point		4-р	oint						
Door Opening Size	20"x16" (51x41 cm)	36"x 20" (91x51 cm)		x 20" i1 cm)	36"> (91x5			48"x26" (122x66 cm)				
Sidewall Thickness	9/64" (	0.3 cm)	9/64" (	0.3 cm)	9/64" (	0.3 cm)						
Sidewall Thickness - Auger / Reel	9/64" (	(0.3 cm)	9/64"/ 7 GA	(0.3/0.5 cm)	9/64"/ 7 GA	(0.3/0.5 cm)	7 GA/1/4" (	).6 cm)				
Stainless Steel Side Liner	7/6	64"	7/6	64"	7/6	64"	7/64"					
End Panel Thickness - Front and Rear	9/64" (	0.3 cm)	3/16" (	0.5 cm)	3/16" (	0.5 cm)	1/4" (0.64 cm)					
Reel Hopper Thickness	7 GA (0	).5 cm)	5/16" (	0.8 cm)	5/16" (	0.8 cm)						
Auger Hopper Thickness	1/4" (0	).6 cm)	5/16" (0.8 cm)		5/16" (0.8 cm)		3/8" (1 cm)					
Overall Length - With Motor Mount	120" (305 cm)	159" (404 cm)	161" (409 cm)	185" (470 cm)	184" (467 cm)	208" (528 cm)	226" (574 cm)	256" (650 cm)	286" (726 cm)	309" (785 cm)		
Length Reduction - Less Motor Mount	12" (31 cm)	23" (58 cm)	21" (5	53 cm)	28" (7	'1 cm)		36" (91 cm)		-		
Motor Mount to Center of Discharge Door	50" (127 cm) 65" (165 cm)		65" (1	65 cm)	60" (1	52 cm)		-				
verall Height - With Rails and Scales 64" (163		63 cm)	69" (1	69" (175 cm)		87" (221 cm)		84" (213 cm)				
Discharge Height - With Rails and Scales	16 1/2" (42 cm) 18" (46 cm)		18" (4	16 cm)	23" (5	i8 cm)		23" (58 cm)				
Height Reduction - Less Rails and Scales	7" (18 cm)		7" (18 cm)		14" (3	86 cm)		9" (23 cm)				
Electric Motor Horsepower	7.5-10 hp (5.6-7.5 kW)	10 hp (7.5 kW)	20 hp (	(15 kW)	25 - 30 hp (	(18 - 22 kW)	50 hp 60 hp 70 hp (37 kW) (45 kW) (52 kW)			100 hp (75 kW)		
Electric Motor RPM	1,800	) RPM	1,800	) RPM	1,800	) RPM						
Discharge Door Control	Mai	nual	Mai		Manual or	Elec/Hvd						

### **REEL TMR MIXERS TRAILER & TRUCK MODELS**

Technical Specifications																						
	3115	3120	3120		RA 125	RA 130	RA 130	RA 136	RA 136	RA 142	RA 142	RC 250	RC 250	RC 260	RC 260	RC 270	RC 270	RC 295	RC 295	RC 3120	RC 3120	
	Trailer	Trailer	Truck	Trailer	Truck	Trailer	Truck	Trailer	Truck	Trailer	Truck	Trailer	Truck	Trailer	Truck	Trailer	Truck	Trailer	Truck	Trailer	Truck	
Capacity	147 ft <sup>3</sup> (4.2 m <sup>3</sup> )	216 ft <sup>3</sup>	<sup>3</sup> (6.1 m <sup>3</sup> )	250 ft³ ()	7.1 m³)	300 ft <sup>3</sup> (8.5 m <sup>3</sup> )		360 ft <sup>3</sup> (	10.2 m <sup>3</sup> )	420 ft <sup>3</sup> (11.9 m <sup>3</sup> )	420 ft <sup>3</sup> (11.9 m <sup>3</sup> )	500 ft <sup>3</sup> (14.2 m <sup>3</sup> )		600 ft <sup>3</sup> (17 m <sup>3</sup> )	600 ft <sup>3</sup> (17 m <sup>3</sup> )	700 ft <sup>3</sup> (	(19.8 m <sup>3</sup> )	950 ft <sup>3</sup> (26.9 m <sup>3</sup> )		1,200 ft <sup>3</sup> (34 m <sup>3</sup> )		
Maximum Net load	4,410 lbs (2,000 kg)	6,480 lbs	s (2,939 kg)	7,500 lbs (	3,402 kg)	9,000 lbs (4,082 kg)		10,800 lbs	s (4,900 kg)	12,600 lbs (5,715 kg)	12,600 lbs (5,715 kg)	15,000 lbs (6,804 kg)		18,000 lbs (8,165 kg)	18,000 lbs (8,165 kg)	21,000 lbs (9,525 kg)		28,500 lbs (12,927 kg)		32,000 lbs (14,515 kg)		
Overall Height	77" (196 cm)	84" (213 cm)	102" (259 cm)	88" (224 cm)	108" (274 cm)	88" (224 cm)	108" (274 cm)	103"/97" (262/246 cm) High/Low Axle	115" (292 cm)	103"/97" (262/246 cm) High/Low Axle	115" (292 cm)	107" (272 cm)	120" (305 cm)	107" (272 cm)	120" (305 cm)	107" (272 cm)	120" (305 cm)	126" (320 cm)	135" (343 cm)	127" (323 cm)	135" (343 cm)	
Drop-Side Reduction	-		-	-		-	-	15" (3	38 cm)	15" (38 cm)	15" (38 cm)	12" (30 cm)		12" (30 cm)		12" (30 cm)		-		-		
Overall Height - Haypan Up	17" (43 cm)	22" (	(56 cm)	23" (58	8 cm)	23" (58 cm)		23" (5	58 cm)	23" (58 cm)	23" (58 cm)	22" (55 cm)		22" (55 cm)		22" (55 cm)		22" (55 cm)		22" (56 cm)	21" (53 cm)	
Overall Height - Haypan Down	-	8" (2	20 cm)	8" (20	) cm)	8" (20	8" (20 cm)		0 cm)	8" (20 cm)	8" (20 cm)	8" (20 cm)		8" (20 cm)		8" (2	20 cm)	8" (20 cm)		7" (18 cm)	6" (15 cm)	
Overall Length	145" (368 cm)	189" (480 cm)	150'' (381 cm)	188" (478 cm)	148" (376 cm)	212" (538 cm)	172" (437 cm)	209" (531 cm)	158" (401 cm)	233" (592 cm)	182" (462 cm)	242" (615 cm) 189" (480 cm)		272" (691 cm)	219" (556 cm)	302" (767 cm)	249" (632 cm)	294" (747 cm) 247" (627 cm)		350" (889 cm)	294" (747 cm)	
Mixing Chamber Length	84" (213 cm)	120" (3	(305 cm)	120" (3	05 m)	144" (366 cm)		132" (3	335 cm)	156" (396 cm)	156" (396 cm)	168" (427 cm)		198" (503 cm)		228" (5	579 cm)	216" (549 cm)		264" (6	670 cm)	
Overall Width - Mixer Only (No Discharge)	88" (224 cm)	88" (2	224 cm)	92" (23	4 cm)	92" (23	34 cm)	99" (2	51 cm)	99" (251 cm)	99" (251 cm)	102" (2	259 cm)	102" (2	259 cm)	102" (2	259 cm)	120" (3	305 cm)	120" (305 cm)	116" (295 cm)	
Tread Width	82" (208 cm)	82" (208 cm)	-	84" (213 cm)	-	84" (213 cm)	-	94" (239 cm)	-	94" (239 cm)	-	101" (257 cm)	-	101" (257 cm)	-	101" (257 cm)	-	110" (279 cm)	-	108" (274 cm)	-	
PTO Drive	540 RPM	540 RPM	-	540 RPM	-	540 RPM	-	540 or 1,000 RPM	-	540 or 1,000 RPM	-	540 or 1,000 RPM	-	540 or 1,000 RPM	-	1,000 RPM	-	1,000 RPM	-	1,000 RPM	-	
PTO Minimum Power Requirement	45 hp (34 kW)	50 hp (37 kW)	-	55 hp (41 kW)	-	60 hp (45 kW)	-	75 hp (56 kW)	-	90 hp (67 kW)	-	100 hp (75 kW)	-	110 hp (82 kW)	-	120 hp (90 kW)	-	170 hp (127 kW)	-		-	
Reel Speed	5 RPM	7 RPM	7 RPM	8 RF	PM	8 R	PM	6.25	RPM	6.25 RPM	6.25 RPM	5.6 - 6.8 RPM	6.4 RPM	5.6 - 6.8 RPM	6.4 RPM	5.6 - 6.8 RPM	6.4 RPM	4.6 - 5.2 RPM	5.2 RPM	5.25 RPM	Variable Auger and Reel Speed	
Reel Arms	4	4	4	4		4	ļ		5	5	5	ļ	5	Į	5	5			5		5	
Lower Auger Flighting Diameter	16" (41 cm)	16" (4	(41 cm)	18" (46	6 cm)	18" (4	6 cm)	20" (5	51 cm)	20" (51 cm)	20" (51 cm)	24" (6	61 cm)	24" (6	61 cm)	24" (61 cm)		28" (71 cm)		28" (71 cm)		
Lower Auger Flighting Thickness - Sectional	3/8" (1 cm)	5/8" (	(1.6 cm)	3/8" (1	I cm)	3/8" (	1 cm)	1/2" (1	I.3 cm)	1/2" (1.3 cm)	1/2" (1.3 cm)	5/8" (1.6 cm)		5/8" (1	I.6 cm)	5/8" (1.6 cm)		5/8" (1.6 cm)		5/8" (1.6 cm)		
Lower Auger Tube - Outside Diameter	4" (10.2 cm)	4" (10	0.2 cm)	5 9/16" (	(14 cm)	5 9/16"	(14 cm)	5 9/16"	(14 cm)	5 9/16" (14 cm)	5 9/16" (14 cm)	6 5/8" (17 cm)		6 5/8"	(17 cm)	6 5/8" (17 cm)		8 5/8" (22 cm)		10.75" (27 cm)		
Lower Auger Drive Shaft Diameter	2" (5.1 cm)	2 1/2"	(6.4 cm)	2 1/2" (6	6.4 cm)	2 1/2" (	,	3" (8	3 cm)	3" (8 cm)	3" (8 cm)	3 1/2" (8.9 cm)		3 1/2" (	( /	3 1/2" (8.9 cm)		5" (12.7 cm)		-		
Upper Auger Flighting Diameter	14" (36 cm)		(36 cm)	14" (36	,	14" (3		20" (5		20" (51 cm)	20" (51 cm)	22" (56 cm)		22" (5		22" (56 cm)		28" (71 cm)		28" (71 cm)		
Upper Auger Flighting Thickness	3/8" (1 cm)		(1 cm)	3/8" (1	,	3/8" (	,	1/4" ((	,	1/4" (0.6 cm)	1/4" (0.6 cm)	1/2" (1	,	1/2" (1	,	1/2" (1.3 cm)		1/2" (1.3 cm)		1/2" (1.3 cm)		
Upper Auger Tube - Outside Diameter	4" (10.2 cm)		0.2 cm)	5 9/16" (		5 9/16" (14 cm)		8 5/8"		8 5/8" (22 cm)	8 5/8" (22 cm)	6 5/8" (17 cm)		6 5/8" (17 cm)		6 5/8" (17 cm)		8 5/8" (22 cm)		10.75" (27 cm)		
Upper Auger Drive Shaft Diameter	2" (5.1 cm)		(6.4 cm)	2 1/2" (6		2 1/2" (6.4 cm)		3" (8	,	3" (8 cm)	3" (8 cm)	3 1/2" (8.9 cm)		3 1/2" (8.9 cm)		3 1/2" (8.9 cm)		4" (10.2 cm)		- 9.4" (212 cm)		
Reel Diameter Reel Driveshaft Diameter	52" (132 cm)		132 cm)	60" (1 3 1/2" (8		60" (1.5 m) 3 1/2" (8.9 cm)		68" (1	,	68" (173 cm)	68" (173 cm)	, , , ,		70" (178 cm) 5" (13 cm)		70" (178 cm)		84" (213 cm) 8" (20 cm)		84" (213 cm)		
Length - Haypan	3" (8 cm) 84" (213 cm)		" (9 cm) 244 cm)	96" (24	,			4" (1 96" (2	,	4" (10 cm) 120" (305 cm)	4" (10 cm) 120" (305 cm)		,		,	5" (13 cm) 144" (366 cm)		144" (366 cm)		Gearbox Drive 144" (366 cm)		
Lower Auger Tube - Wall Thickness	1/4" (0.6 cm)		(0.8 cm)	3/8" (1	,	96" (244 cm) 3/8" (1 cm)			(1 cm)	3/8" (1 cm)	3/8" (1 cm)	120" (305 cm) 7/16" (1.1 cm)		144" (366 cm) 7/16" (1.1 cm)		7/16" (1.1 cm)		1/2" (1.3 cm)		1/2" (1.3 cm)		
Upper Auger Tube - Wall Thickness	1/4" (0.6 cm)		(0.6 cm)	3/8" (1		3/8" (			0.8 cm)	5/16" (0.8 cm)	5/16" (0.8 cm)	7/16" (		7/16" (		7/16" (1.1 cm)		1/2" (1.3 cm)		3/8" (1 cm)		
Roller Chain Drive	60-80-100		30-100H	80-80H		80-80			0-120	80-100-120	80-100-120	80-100-	120-140 20-140-140)	80-100-120-14	0 (HD 100-120-	100-120-140-140		100-140-160-200		-		
Axle Configuration	Single Axle	Singl	le Axle	Single	Axle	Single axle	Single Axle	Single Axle	Single Axle	Single Axle	Single Axle		e Axle	Single or Ta		Single or		Tandem Axle		Tandem Axle		
Unit Weight	3,720 lbs (1,687 kg)	6,173 lbs (2,800 kg)	4,810 lbs (2,182 kg)	7,380 lbs (3,348 kg)	6,690 lbs (3,035 kg)	8,360 lbs (3,792 kg)	7,350 lbs (3,334 kg)	10,390 lbs (4,713 kg)	9,300 lbs (4,218 kg)	11,250 lbs (5,103 kg)	9,710 lbs (4, 404 kg)	16,000 lbs (7,257 kg)	14,950 lbs (6,781 kg)	17,200 lbs (7,802 kg)	16,090 lbs (7,298 kg)	21,000 lbs (9,525 kg)	18,820 lbs (8,537 kg)	25,300 lbs (11,476 kg)	20,250 lbs (9,185 kg)	31,950 lbs (14,492 kg)	20,300 lbs (9,210 kg)	
Weighing System	4-point		point	(0,0101tg) 4-pc		(0,702 Hg) 4-p		(1,7101tg) 4-p	1	4-Point	4-point		point	4-p	1		point	4-p	1		point	
Door Opening Size	20"x16" (51x41 cm)		(91x51 cm)	36" x 20" (9			36" x 20" (91 x 51 cm)		91 x 51 cm)	36"x20" (91x51 cm)	36"x20" (91x51 cm)	42"x22" (107x56 cm)		42"x22" (107x56 cm)		42"x22" (107x56 cm)		48" X 26" (122 X 66 cm)		48" X 26" (122 X 66 cm)		
Sidewall Thickness	9/64" (0.3 cm)	9/64"	(0.3 cm)	9/64" (0	).3 cm)	9/64" (	).3 cm)	9/64" (0.3 cm)		9/64" (0.3 cm)	9/64" (0.3 cm)	1/4" (0.6 cm)		1/4" (0.6 cm)		1/4" (0.6 cm)		1/4" (0.6 cm)		1/4" (0.6 cm)		
Sidewall Thickness - Auger / Reel	9/64" (0.3 cm)		(0.3 cm)	9/64" (0		9/64" (			(0.3/0.5 cm)	7 GA / 1/4" (0.5 / 0.6 cm)	/4" (0.5 9/64"/ 7 GA 7 G		7 GA / 1/4" (0.5 / 0.6 cm)		7 GA / 1/4" (0.5 / 0.6 cm)		1/4" (0.6 cm) 7 GA / 1/4" (0.5 / 0.6 cm)		1/4" (0.6 cm)		0.6 cm)	
Stainless Steel Side Liner	7/64"	7/	/64"	7/6	4"	7/6	64"	7/6	64"	7/64"	7/64"	7/64"		7/6	54"	7/0			7/64"		64"	
End Panel Thickness - Front and Rear	9/64" (0.3 cm)	9/64"	(0.3 cm)	3/16" (0	).5 cm)	3/16" (	).5 cm)			7 GA (0.5 cm)	7 GA (0.5 cm)	1/4" (0.6 cm)		1/4" (0.6 cm)		1/4" (0.6 cm)		1/4" (0.6 cm)		1/4" (0.6 cm)		
Reel Hopper Thickness	7 GA (0.5 cm)	7 GA (	(0.5 cm)	5/16" (0	).8 cm)	5/16" (	).8 cm)	5/16" (	0.8 cm)	5/16" (0.8 cm)	5/16" (0.8 cm)	3/8" (1 cm)		3/8" (	(1 cm)	3/8" (1 cm)		3/8" (1 cm)		3/8" (1 cm)		
Auger Hopper Thickness	1/4" (0.6 cm)	1/4" ((	(0.6 cm)	5/16" (0	).8 cm)	5/16" (	).8 cm)	5/16" (0.8 cm)		5/16" (0.8 cm)	5/16" (0.8 cm)	3/8" (1 cm)		3/8" (	(1 cm)	3/8"	3/8" (1 cm)		3/8" (1 cm)		3/8" (1 cm)	
Discharge Hinge Height	31" (79 cm)	36" (91 cm)	50" (127 cm)	37" (94 cm)	57" (145 cm)	37" (94 cm)	57" (145 cm)	48" (122 cm)	61" (155 cm)	48" (122 cm)	61" (155 cm)	47" (119 cm)	60" (152 cm)	47" (119 cm)	60" (152 cm)	47" (119 cm)	60" (152 cm)	56" (142 cm) 65" (165 cm)		cm) 56" (142 cm) 59" (150 cm		



MyKUHN is your online customer portal where you can access machine operator's manuals, parts catalog and more! The site is available on computer, phone or tablet, so you can access your fleet's information anywhere around the farm. Create an account and register your KUHN equipment today.



#### MORE PRODUCTS TO MEET YOUR NEEDS!



1. Mowers - 2. Tedders - 3. Round Balers - 4. Bale Processors - 5. Manure Spreaders - 6. Primary Tillage Systems

KUHN NORTH AMERICA, INC. | Corporate Headquarters | 1501 West Seventh Avenue - Brodhead, WI 53520

For more information about your nearest KUHN dealer, visit our website www.kuhn.com

Information given in this document is only for informational purposes and is non-contractual. Our machines are in compliance with North American safety standards. In our literature, and for improved illustration of certain details, some safety devices may not be in operating position. When operating these machines, these devices must be operated in accordance with the requirements indicated in the operator's manuals and assembly manuals. We reserve the right to change any designs, specifications or materials listed without further notice. Machines and equipment in this document can be covered by at least one patent and/or registered design. Trademarks cited in this document may be registered in one or several countries.

Printed in USA 7065432US 1022 Copyright 2022 Kuhn North America, Inc.

