CX8 COMBINES


CX8.80 | CX8.90





New CX. Tons of versatility.

The New Holland CX Series has defined super conventional combine harvesting since its launch in 2001, and almost two decades later, New Holland has redefined harvesting productivity. The new CX8 Series delivers super-sized productivity and has further elevated its already impressive capacity. The all-new optional, award-winning Ultra-Flow™ staggered drum improves threshing performance, with smoother crop flow, quieter operation, reduced fuel consumption and up to a 10% increase in capacity. Added to this are a host of in-cab controls, allowing management of the rotary separator to yield 10% higher daily productivity as well as control of the sieve opening and chop or swath selection. These new features are in addition to the industry-leading technologies of Opti-Speed™ auto-adaptive variable speed strawwalkers for tailored separation excellence, SmartTrax™, Opti-Fan™, Opti-Clean™ and Opti-Spread™ technology. Your harvest is in safe hands.




Best-in-class threshing performance.

Threshing is key when it comes to making every grain count. Thanks to four-drum technology, gentle, yet efficient threshing is guaranteed. The huge threshing drum, featuring a diameter of 29.5 inches, threshes even the toughest crop at an unbeatable rate. The concave has 111° wrapping angle and huge surface of 1,829 in.2 for enhanced threshing and grain separation. Tough on threshing. Gentle on the crop. A CX8 Series is your passport to unsurpassed productivity, grain quality and straw quality!

Low-speed drum kit

For those operations where reduced grain damage is paramount, the optional low-speed drum kit enables operators to reduce the drum speed for even less cracked grain.



Launched and awarded: Ultra-Flow™ staggered drum for more efficient threshing

New Holland has developed the new, Agritechnica 2019 silver award-winning Ultra-Flow™ staggered drum option to enhance overall threshing performance. The sectional drum features offset rasp bars that are suitable for all grains and can be configured with covers to work with corn. This system makes for smoother crop flow, resulting in lower in-cab noise, reduced fuel consumption and a lower instance of blockages. In addition, capacity is improved by up to 10% and this is delivered within an even more durable package.



Sectional concave: easy to manage, quick to change

- Reduces the rebuilding time from 6 hours to 20 minutes, when switching between crops
- Various concave section combinations can be fitted to match a variety of crop types
- No need to remove the feeder house

	Standard drum	Standard drum + cover plates	Ultra-Flow™ staggered drum	Ultra-Flow™ staggered drum + cover plates	Universal drum + Std raspbars	Universal drum + Spiked bars
Concave / Drum						
Small Grain	V	_	✓	_	✓	-
Corn	_	v	_	_	_	_
Round Bar (Corn)	_	_	_	'	_	_
Rice	-	-	-	-	-	✓

CX8 Series.

Outstanding capacity

The CX8 Series fully lives up to its title as the world's most powerful conventional combine, with up to 460hp on tap. The new, optional, award-winning Ultra-Flow™ staggered drum improves threshing performance, with smoother crop flow, quieter operation, reduced fuel consumption and 10% higher capacity. The enlarged grain tank, up to 355 bushels, and increased unloading speed enhance autonomy and harvesting flexibility. Unique in the industry, Opti-Speed™ auto adaptive variable speed strawwalkers tailor separation to the individual crop, and offer up to 10% more capacity.

Superior harvest quality


The gentle, award-winning threshing action from New Holland's four drum threshing system gently, yet thoroughly, threshes each and every ear, while preserving straw quality. New in-cab controls manage the rotary separator, the sieve opening and the chopping/swathing selection. The powerful combination of Opti-CleanTM and Opti-FanTM technology delivers clean grain, and has enhanced cleaning efficiency by up to 20%.


Lower operating costs

The CX8 Series benefits from industry-leading technology for emissions compliance. All models are fitted with ECOBlue™ HI-eSCR 2 technology to comply with the most stringent Stage V emissions regulations to date and maintains the outstanding performance you've come to expect of the CX Series. When combined with long, 600-hour service intervals and the SmartTrax[™] system for reduced soil compaction, more money stays in your pocket.

Absolute driving pleasure


The Harvest Suite™ Ultra cab has been designed to deliver ultimate harvesting comfort and ergonomics. The large 131 ft³ cab with 68 ft² of glass means more space and more glass add up to more comfortable and more precise harvesting. At 73dB(A) it is still the quietest cab on the market. The 10.4-in ultra-wide IntelliView™ IV color touchscreen monitor can be positioned on the ideal viewing arc for every operator. If you are a night-time operator, the LED Lighting package enables true, 24-hour productivity. This is all combined with a new, automotive inspired interior.





High-volume grain management.


The 355-bushel grain tank is now produced in New Holland trademark harvesting yellow. Electronically folding grain tank covers come as optional and are activated from the comfort of the cab. The covers reduce grain losses when working on steep inclines and when closed help to seal out water. The bubble-up auger evenly distributes grain in the tank and renders air pockets and grain banks a thing of the past.



Uniform chopping, ultra-wide spreading.

Spreading wide. Always.

- The new, patented, air-flow based chaff spreader can spread the chaff across the entire width of the header. The speed of the disks can be controlled from the cab in response to crop or wind conditions, and spread chaff up to 45 feet wide.
- The straw chopper spreading width can be adjusted on-the-go through the in-cab controlled deflector.



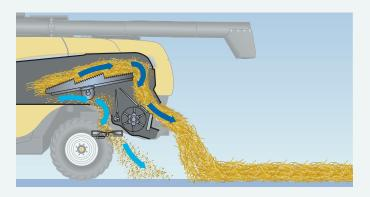
Super-fine chopping

- The straw chopper comes in two versions, with 4 or 6 rows of knives, to match residue management needs on all crop conditions.
- The Dual-Chop™ system features a rake through which the razor sharp blades pass to ensure super-fine chopping of all material



Perfect bales

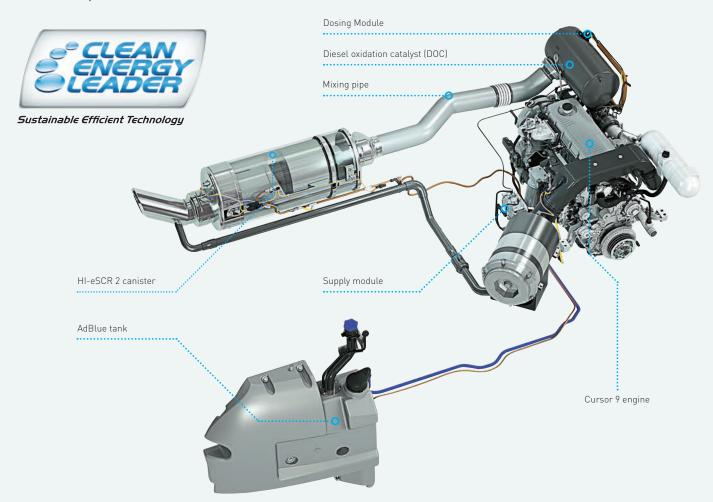
- The Multi-Thresh™ system quarantees gentle crop handing, maintaining straw structure and minimizing breakages
- The concave adjustments now can be made from the cab and on-the-go according to the crop requirements
- Changing between chopping and swathing is managed at the touch of a button





More power and top efficiency.

Through the Clean Energy Leader® strategy, the entire CX Series is fitted with ECOBlue™ HI-eSCR 2 technology to comply with the most stringent Stage V emissions. The proven ECOBlue™ technology uses AdBlue to transform the harmful nitrogen oxides contained in the exhaust gas into harmless water and nitrogen. This after-treatment system is separate from the engine, which means the engine only breathes clean, fresh air. The result? Clean-running power improves performance and enhances fuel economy.



Models		CX8.80	CX8.90
Engine*		FPT Cursor 9*	FPT Cursor 9*
Displacement	cu.in. (L)	531 (8.7)	531 (8.7)
Compliant with emission regulations		Stage V	Stage V
ECOBlue™ system (Selective Catalytic Reduction)		HI-eSCR 2	HI-eSCR 2
Injection system		Common Rail	Common Rail
Gross engine power @ 2100rpm	hp (kW)	354 (260)	420 (308)
Maximum engine power @ 2000rpm		394 (290)	460 (338)
Approved biodiesel blend**		B7	B7



^{*} Developed by FPT Industrial

^{**} Biodiesel blend must fully comply with the latest fuel specification EN14214:2009 and operation is in accordance with operator manual guidelines

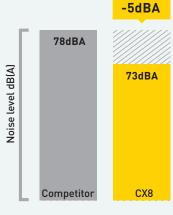
A new benchmark for harvesting comfort.

The CX8 Series of combines offers you a home-away-from-home during long harvesting days. The Harvest Suite™ Ultra cab is completely new from the floor up and is the result of extensive customer consultation. Cab volume has increased to 131 cubic feet and includes 68 square feet of glass, 7% more than previous models. You can enjoy all that space in the peace and quiet of the near-silent 73dB(A) cab. The new, automotive-inspired interior features an ultramodern dark grey color scheme, which has been extended to the seat, headliner and armrest.

Stay refreshed on the hottest days

- The large portable fridge under the instructor seat can be easily removed for replenishment
- Air conditioning comes as standard, or upgrade to the optional Automatic Climate Control system that automatically adjusts fan speed to guarantee accurate temperature control





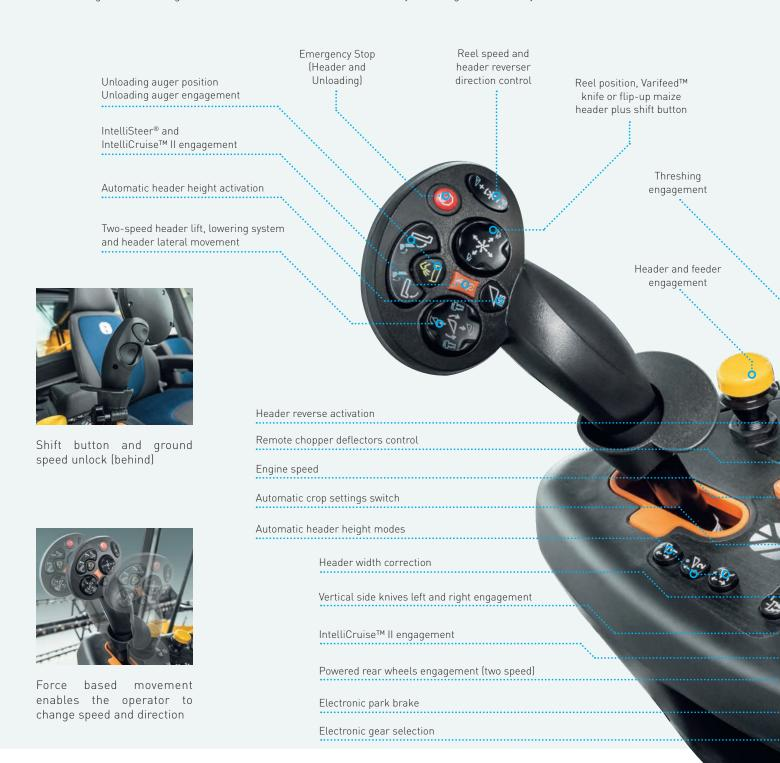
360° panoramic view

- The Harvest Suite™ Ultra cab's wide curved window offers a perfect view
- The floor slopes down into the front windscreen so that you have a clear view of the edge of the header
- Standard electric mirrors present a wide viewing arc to the sides and rear
- Up to three optional viewing cameras can be managed through the IntelliView™ IV monitor, and one has been pre-wired for reversing



Effortlessly maximizing performance.

Intelligent and intuitive automation saves times and enhances harvesting performance. The CommandGrip™ multifunction handle means you can perform a full day of harvesting with minimum fatigue. All key machine and header parameters can be controlled, including header height, reel position and unloading engagement. The right-hand console contains less frequently used functions, which are laid out in an ergonomic and logical manner. Machine functions can be analyzed at a glance courtesy of the color IntelliView™ IV monitor.



Wide-screen harvesting

The ultra-wide 10.4-inch IntelliViewTM IV color touchscreen monitor is fixed on rollers, which can move along an ideal viewing arc so you can position it where you want. This intuitive, color touchscreen displays and monitors all combine functions and parameters, all of which can be easily adjusted by touching the screen. A second screen can be installed on request and is perfect for IntelliSteer® auto guidance tasks and mapping follow-up.





New Holland guidance systems to match your needs.

A full range of guidance solutions are available from New Holland and include manual and assisted guidance. You can even specify your CX8 with fully integrated IntelliSteer® auto guidance direct from the factory to start saving money from your first run. Fully compatible with the most accurate RTK correction signals, IntelliSteer can guarantee pass-to-pass and year-to-year precision to as low as sub-inch accuracy.



Levels of accuracy and repeatability

New Holland offers multiple levels of accuracy. This enables you to select the right IntelliSteer® system to match your needs and budget. When using RTK correction with IntelliSteer you can enjoy guaranteed year-on-year repeatability.

RTK base station

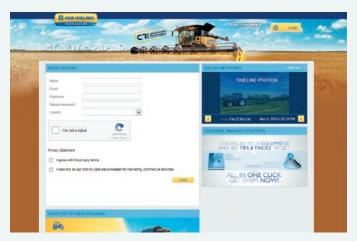
An RTK base station can be used to broadcast a correction signal to achieve a pass-topass accuracy of sub-inch accuracy.

MyPLM®Connect Telematics: manage your machine from the comfort of your office.

MyPLM®Connect enables you to connect to your CX from the comfort of your office through a mobile network. You can stay in touch with your machines at all times, and you can even send and receive real-time information that saves time and enhances productivity. The entry-level MyPLM®Connect Essential package offers the most frequently used features, or upgrade to the MyPLM®Connect Professional package for full machine monitoring and control. MyPLM®Connect will help you to reduce your fuel bills and improve fleet management and security in one simple package.









MyNew Holland™

Manage your MyPLM® applications and your entire farm operation, equipment and support through one centralized location. MyNewHolland.com provides the infrastructure to connect your farming operation and share information while using MyPLM®Connect Telematics to manage your fleet logistics, utilization and productivity. Key MyNew Holland™ features include:

- MyPLM®Connect
- MyPLM® Customer Support
- Product guides and manuals
- Warranty documents
- MyPLM® training materials
- Frequently Asked Questions

Real-time data recording

New Holland offers a variety of precision farming packages to tailor your inputs to reduce your costs and increase your yields. This information is recorded in real time by your machine during work. It is then simply and efficiently transferred for analysis by the computer package from the IntelliView™ IV monitor via the complementary 4GB USB stick, which is large enough to record data from over 1,500-1,750 acres.

MODELS	CX8.80	CX8.90
Header control systems		0.00,70
Automatic stubble height control	Automatic	Automatic
Compensation mode	•	Addition
Autofloat™ III system		•
Straw elevator		
Number of chains	4	4
Power Reverse hydraulic header and elevator reverser	Hydraulic	Hydraulic
Lateral flotation	I I yur dutic	- Inyurautic
	2 68	68
Cab category level - EN 15695	2	2
		
Halogen working lighting pack		
LED working lighting pack	0	0
LED long distance lights	0	O
Standard cloth trimmed seat with air-suspension	•	
Deluxe cloth trimmed heated air-suspension seat with Active Ventilation	0	0
Leather trimmed heated air-suspension seat with Active Ventilation	0	0
Leather steering wheel	0	0
IntelliView™ IV monitor with adjustable position	•	•
2nd IntelliView™ IV monitor	0	0
3 viewing cameras	0	0
ACS (Automatic Crop Settings)	•	•
Automatic climate control and removable fridge	•	•
MP3 Bluetooth radio / Satellite radio (hands free phone calls)	0	0
2 x USB charging ports		•
Optimum Cab Noise level - 77/311EEC [dB(A		73
New Holland Precision Land Management systems	10	7.0
MyPLM® Connect Telematics	0	0
1		
IntelliSteer™ automatic guidance system		
IntelliCruise™ II system	0	0
Yield measuring and moisture measuring, DGPS yield mapping		
PLM® Desktop software and software support service	•	•
Threshing drum		
	1) 62 (1.56)	62 (1.56)
	i) 29.5 (750)	29.5 (750)
Standard type / Universal type / Ultra-Flow™ staggered type	●/0/0	●/0/0
Number of bars	10	10
	305 - 905	305 - 905
Low speed drum kit (optional) (rpm	1 245 - 745	245 - 745
Drum concave		
Sectional Concaves	0	0
Area in.² (m²	?) 1829 (1.18)	1829 (1.18)
Number of bars	16	16
Wrap angle (degrees	3) 111	111
Beater		
Four paddle and four teeth drum diameter in. (m	18.75 (0.476)	18.75 (0.476)
	450 (0.29)	450 (0.29)
Rotary Separator	,,	
, ,	28 (0.72)	28 (0.72)
	387 / 700	387 / 700
	?) 1441 (0.93)	1441 (0.93)
Multi-Thresh™ system with in-cab control	,	●
	2) 3937 (2.54)	3937 (2.54)
Straw Flow™ beater) 3737 (2.34)	● (Z.34)
Strawwalkers	-	
Number	6	6
Opti-Speed™ variable strawwalkers		0
	0102 (5 02)	
,	9192 (5.93)	9192 (5.93)
Cleaning Call Inviting alonging above	0	
Self-levelling cleaning shoe	0	O
Opti-Clean™ cleaning system		
Grain pan removable from front		
Pre-cleaning system		•
	10,075 (6.5)	10,075 (6.5)
Remote control sieve and presieve setting	0	0
Cleaning fan		
Opti-Fan™ system	•	•
Number of blades	6	6
Fan drive	Hydraulic	Hydraulic
Self-levelling cleaning shoe variable speed range (rpm	200 - 1100	200 - 1100
<u> </u>		

Manual folding extensions capacity Unloading auger Unloading speed Unloading auger swivel reach Unloading spout system Electrical 12 volt alternator Standard/Optional Battery capacity (CCA Engine* Compliant with emission regulations Displacement cu. ECOBlue™ SCR system (Selective Catalytic Reduction) Injection system Gross engine power @ 2100rpm - ISO 14396 - ECE R120 [kW/hp.	shels 326 shels 350 u/sec 3.5 rees) 105 O mps) 190 / Ah) 730 / 2x107 FPT Cursor 9* Stage V in. (I) 531 (8.7) HI-eSCR 2	2 355 350 3.5 105 O 190 730 / 2×107 FPT Cursor 9* Stage V 531 (8.7)
Returns indication on IntelliView™ IV monitor Graintank Remote folding covers capacity bus Manual folding extensions capacity bus Unloading auger Unloading speed bus Unloading speed bus Unloading auger swivel reach (deg Pivoting spout system Electrical 12 volt alternator Standard/Optional (A Battery capacity (CCA Engine* Compliant with emission regulations Displacement cu. ECOBlue™ SCR system (Selective Catalytic Reduction) Injection system Gross engine power @ 2100rpm - ISO 14396 - ECE R120 [kW/hp. Approved Biodiesel Blend Fuel tanks	shels 326 shels 350 u/sec 3.5 rees) 105 O mps) 190 / Ah) 730 / 2x107 FPT Cursor 9* Stage V in. (I) 531 (8.7)	355 350 3.5 105 0 190 730 / 2×107 FPT Cursor 9* Stage V 531 (8.7)
Graintank Remote folding covers capacity busted Manual folding extensions capacity busted Unloading auger busted Unloading speed busted Unloading auger swivel reach (deg Pivoting spout system Electrical 12 volt alternator Standard/Optional (A Battery capacity (CCA Engine* (CCA Compliant with emission regulations cu. Displacement cu. ECOBlue™ SCR system (Selective Catalytic Reduction) Injection system Gross engine power @ 2100rpm - ISO 14396 - ECE R120 [kW/hp Max. engine power @ 2000rpm - ISO 14396 - ECE R120 [kW/hp Approved Biodiesel Blend Fuel tanks	shels 350 u/sec 3.5 rees) 105 O mps) 190 / Ah) 730 / 2x107 FPT Cursor 9* Stage V in. (I) 531 (8.7)	355 350 3.5 105 O 190 730 / 2x107 FPT Cursor 9* Stage V 531 (8.7)
Remote folding covers capacity Manual folding extensions capacity Unloading auger Unloading speed Unloading speed Unloading spout system Electrical 12 volt alternator Standard/Optional Battery capacity (CCA Engine* Compliant with emission regulations Displacement Cu. ECOBlue™ SCR system (Selective Catalytic Reduction) Injection system Gross engine power @ 2100rpm - ISO 14396 - ECE R120 [kW/hp. Approved Biodiesel Blend Fuel tanks	shels 350 u/sec 3.5 rees) 105 O mps) 190 / Ah) 730 / 2x107 FPT Cursor 9* Stage V in. (I) 531 (8.7)	350 3.5 105 O 190 730 / 2x107 FPT Cursor 9* Stage V 531 (8.7)
Manual folding extensions capacity Unloading auger Unloading speed bid Unloading suger swivel reach (deg Pivoting spout system Electrical 12 volt alternator Standard/Optional (A Battery capacity (CCA Engine* Compliant with emission regulations Displacement cu. ECOBlue™ SCR system (Selective Catalytic Reduction) Injection system Gross engine power @ 2100rpm - ISO 14396 - ECE R120 [kW/hp. Approved Biodiesel Blend Fuel tanks	shels 350 u/sec 3.5 rees) 105 O mps) 190 / Ah) 730 / 2x107 FPT Cursor 9* Stage V in. (I) 531 (8.7)	350 3.5 105 O 190 730 / 2x107 FPT Cursor 9* Stage V 531 (8.7)
Unloading auger Unloading speed by Unloading auger swivel reach (deg Pivoting spout system Electrical 12 volt alternator Standard/Optional (A Battery capacity (CCA Engine* Compliant with emission regulations Displacement cu. ECOBlue™ SCR system (Selective Catalytic Reduction) Injection system Gross engine power @ 2100rpm - ISO 14396 - ECE R120 (kW/hp. Approved Biodiesel Blend Fuel tanks	u/sec 3.5 rees) 105 O mps) 190 / Ah) 730 / 2x107 FPT Cursor 9* Stage V in. (I) 531 (8.7)	3.5 105 O 190 730 / 2x107 FPT Cursor 9* Stage V 531 (8.7)
Unloading speed by Unloading auger swivel reach (deg Pivoting spout system Electrical 12 volt alternator Standard/Optional (A Battery capacity (CCA Engine* Compliant with emission regulations Displacement cu. ECOBlue™ SCR system (Selective Catalytic Reduction) Injection system Gross engine power @ 2100rpm - ISO 14396 - ECE R120 (kW/hp. Approved Biodiesel Blend Fuel tanks	rees) 105 O mps) 190 / Ah) 730 / 2x107 FPT Cursor 9* Stage V in. (l) 531 (8.7)	105 O 190 730 / 2x107 FPT Cursor 9* Stage V 531 (8.7)
Unloading auger swivel reach Pivoting spout system Electrical 12 volt alternator Standard/Optional (ABattery capacity (CCAEngine* Compliant with emission regulations Displacement cu. ECOBlue™ SCR system (Selective Catalytic Reduction) Injection system Gross engine power @ 2100rpm - ISO 14396 - ECE R120 (kW/hp. Approved Biodiesel Blend Fuel tanks	rees) 105 O mps) 190 / Ah) 730 / 2x107 FPT Cursor 9* Stage V in. (l) 531 (8.7)	105 O 190 730 / 2x107 FPT Cursor 9* Stage V 531 (8.7)
Pivoting spout system Electrical 12 volt alternator Standard/Optional (A Battery capacity (CCA Engine* Compliant with emission regulations Displacement cu. ECOBlue™ SCR system (Selective Catalytic Reduction) Injection system Gross engine power @ 2100rpm - ISO 14396 - ECE R120 [kW/hp. Approved Biodiesel Blend Fuel tanks	O	O 190 730 / 2x107 FPT Cursor 9* Stage V 531 (8.7)
Pivoting spout system Electrical 12 volt alternator Standard/Optional (A Battery capacity (CCA Engine* Compliant with emission regulations Displacement cu. ECOBlue™ SCR system (Selective Catalytic Reduction) Injection system Gross engine power @ 2100rpm - ISO 14396 - ECE R120 [kW/hp. Approved Biodiesel Blend Fuel tanks	mps) 190 / Ah) 730 / 2x107 FPT Cursor 9* Stage V in. (I) 531 (8.7)	190 730 / 2x107 FPT Cursor 9* Stage V 531 (8.7)
Electrical 12 volt alternator Standard/Optional (A Battery capacity (CCA Engine* Compliant with emission regulations Displacement cu. ECOBlue™ SCR system (Selective Catalytic Reduction) Injection system Gross engine power @ 2100rpm - ISO 14396 - ECE R120 [kW/hp. Approved Biodiesel Blend Fuel tanks	/ Ah) 730 / 2x107 FPT Cursor 9* Stage V in. (l) 531 (8.7)	730 / 2x107 FPT Cursor 9* Stage V 531 [8.7]
Battery capacity (CCA Engine* Compliant with emission regulations Displacement cu. ECOBlue™ SCR system (Selective Catalytic Reduction) Injection system Gross engine power @ 2100rpm - ISO 14396 - ECE R120 [kW/hp. Max. engine power @ 2000rpm - ISO 14396 - ECE R120 [kW/hp. Approved Biodiesel Blend Fuel tanks	/ Ah) 730 / 2x107 FPT Cursor 9* Stage V in. (l) 531 (8.7)	730 / 2x107 FPT Cursor 9* Stage V 531 [8.7]
Battery capacity (CCA Engine* Compliant with emission regulations Displacement cu. ECOBlue™ SCR system (Selective Catalytic Reduction) Injection system Gross engine power @ 2100rpm - ISO 14396 - ECE R120 [kW/hp. Max. engine power @ 2000rpm - ISO 14396 - ECE R120 [kW/hp. Approved Biodiesel Blend Fuel tanks	FPT Cursor 9* Stage V in. (I) 531 (8.7)	FPT Cursor 9* Stage V 531 (8.7)
Compliant with emission regulations Displacement cu. ECOBlue™ SCR system (Selective Catalytic Reduction) Injection system Gross engine power @ 2100rpm - ISO 14396 - ECE R120 [kW/hp. Max. engine power @ 2000rpm - ISO 14396 - ECE R120 [kW/hp. Approved Biodiesel Blend Fuel tanks	Stage V in. (l) 531 (8.7)	Stage V 531 (8.7)
Displacement cu. ECOBlue™ SCR system (Selective Catalytic Reduction) Injection system Gross engine power @ 2100rpm - ISO 14396 - ECE R120 [kW/hp. Max. engine power @ 2000rpm - ISO 14396 - ECE R120 [kW/hp. Approved Biodiesel Blend Fuel tanks	in. (l) 531 (8.7)	531 (8.7)
ECÖBlue™ SCR system (Selective Catalytic Reduction) Injection system Gross engine power @ 2100rpm - ISO 14396 - ECE R120 [kW/hp Max. engine power @ 2000rpm - ISO 14396 - ECE R120 [kW/hp Approved Biodiesel Blend Fuel tanks		
Injection system Gross engine power @ 2100rpm - ISO 14396 - ECE R120 [kW/hp Max. engine power @ 2000rpm - ISO 14396 - ECE R120 [kW/hp Approved Biodiesel Blend Fuel tanks	HI-eSCR 2	III COD A
Gross engine power @ 2100rpm - ISO 14396 - ECE R120 [kW/hp Max. engine power @ 2000rpm - ISO 14396 - ECE R120 [kW/hp Approved Biodiesel Blend Fuel tanks	111 63011 2	HI-eSCR 2
Max. engine power @ 2000rpm - ISO 14396 - ECE R120 [kW/hp Approved Biodiesel Blend Fuel tanks	Common Rail	Common Rail
Max. engine power @ 2000rpm - ISO 14396 - ECE R120 [kW/hp Approved Biodiesel Blend Fuel tanks	(CV)] 260/354	308/420
Fuel tanks	(CV)] 290/394	338/460
* * * * * * * * * * * * * * * * * * *	B7**	B7**
Diesel capacity / AdBlue capacity		
	(gal) 265 / 45	265 / 45
Transmission		
4 speed gearbox	•	•
Differential lock	•	•
Powered rear wheels	0	0
Maximum speed standard / optional (mph) 19 / 25	19 / 25
SmartTrax™ rubber tracks with Terraglide™ suspension	0	0
Residue management		
Remote adjustable spread board deflectors	0	0
Remote chop / drop selection	0	0
Chaff spreader with in-cab adjustment	•	•
Weight		
Standard version on tires, less header and less strawchopper	(lbs) 34260	35350

MODEL DIMENSIONS CX8.80 / CX8.90

		Tires	SmartTrax with Terraglide suspension
With traction wheels / tracks ^[A]		900/60R32	34"
Ground contact area	sq.ft. (m²)	_	22.7 (2.11)
Max height in transport position	ft. in. (m)	13 (3.96)	13 (3.96)
Max width - transport	ft. in. (m)	12'10" (3.9)	12'10" (3.97)

(A) Traction wheels other than those mentioned are also available



[•] Standard • O Optional — Not available *Developed by FPT Industrial **Biodiesel blend must fully comply with the latest fuel specification EN14214:2009 and operation is in accordance with operator manual guidelines



VALUE, SERVICE AND SOLUTIONS

There's a certain way of thinking that comes from living on a farm. Farming takes equal parts brain and brawn. Not to mention thick skin, calloused hands and a fair share of know how. Seasoned farmers know it helps to have equipment that's built by farmers, sold by farmers and used by farmers.

Support at every step. When you place your confidence in New Holland agricultural equipment, you get the finest in local support. Your New Holland dealer understands the many challenges you face and stands behind you at every step with the equipment, parts, service and financial solutions to make your job easier. Look to New Holland for a complete selection of equipment, including a full line of tractors, hay & forage equipment, harvesting, crop production and material handling equipment.

Quality parts and service. Turn to your New Holland dealer after the sale for expert, factory-trained service and genuine New Holland-branded parts. Your dealer has the very latest service updates and training to ensure your equipment keeps working productively season after season.

Financing solutions. Your New Holland dealer can tell you about smart ways to turn your financial challenges into opportunities with a portfolio of innovative financial services available through CNH Industrial Capital, including customized financing, leasing, insurance and the purchasing convenience of a Commercial Revolving Account.

For reliable equipment, parts and service — or just honest advice on farming and finance — turn to New Holland and your trusted New Holland dealer. We know. We're farmers, too.





We are proud to support the FFA.

Learn more at www.newholland.com/na

Design, materials and/or specifications are subject to change without notice and without liability therefor. Specifications are applicable to units sold in Canada, the United States, its territories and possessions, and may vary outside these areas.

© 2019 CNH Industrial America LLC. All rights reserved. New Holland is a trademark registered in the United States and many other countries, owned by or licensed to CNH Industrial N.V., its subsidiaries or affiliates. Any trademarks referred to herein, in association with goods and/or services of companies, other than owned by or licensed to CNH Industrial N.V., its subsidiaries or affiliates, are the property of those respective companies.

