

UTILITY TRAILERS



The Triton Difference



FIT Series



AUX Series



TILT Series



ATV Series



UT Series



CH & EHHD Series



Accessories



Cover: Brad working outside on a fall day in central Wisconsin.



Register your trailer at tritontrailers.com for a limited 5 year warranty.

THE TRITON DIFFERENCE

Trailers are not equal when it comes to reliability and construction. Just like a house, the quality and craftsmanship of the builder makes the difference. Every Triton trailer has all-aluminum construction, with fully welded frames that are fixture-built with custom aluminum extrusions. The result? A solid structure that you can trust to haul what's important to you, for years, in whatever weather conditions you love.



Fully welded frame and ramp

Floor crossmembers and frame are fixture-built with custom extrusions

Wiring is sealed and encased in aluminum tubing

Four cord torsion axle suspension

Aluminum, hardwood plank, and fully treated marine grade plywood deck options.

Cargo security (see models for standard tie down features)

LED trailer lights

Tongue jack offset prevents interference when opening most tailgates

As its name suggests, the FIT Series is uniquely designed to fit whatever you are hauling. With a broad range of trailer sizes and carrying capacities, a wide range of accessory kits that fit every trailer model, and the most tie down possibilities to secure cargo - FIT Series is the go-to trailer, no matter what you are hauling.

DEPEND ON TRITON CONSTRUCTION EVERY TIME

1 FULLY WELDED, ALL-ALUMINUM FRAME AND RAMP

The Triton difference - fully welded frames and ramps are fixture-built with custom aluminum extrusions, providing added strength and solid structures for years of use.

2 DURABLE 1" ALUMINUM OR HARDWOOD PLANK DECK

All models are available with a 1" aluminum deck for robust performance. Select models have an optional 1" hardwood plank deck. Hardwood planks are stronger than pine and can be sealed, unlike pressure treated lumber.

3 STRAIGHT AND BI-FOLD RAMP OPTIONS

Easy to use when loading and unloading, the straight and bi-fold ramps also fold flat on the deck when the trailer is empty, reducing drag while towing.

THE MOST FLEXIBLE TRAILERS TO FIT YOUR HAULING NEEDS

QUICKSLIDE™ AND 360° CARRIAGE BOLT TIE-DOWN CHANNELS

FIT is the most flexible for securing cargo and offers the most tie down positions. Carriage bolt channels on the exterior of the frame (front, sides and rear) provide 360° of tie down possibilities, while Quickslide channels provide tie down options the full length of the trailer deck.

5 WIDE RANGE OF ACCESSORY KITS

Need side rails or side walls to get the job done? Choose from a wide range of kits that are easily assembled on any FIT trailer model, from side rails and stone guards to solid sides and fence-style walls.

STANDARD AND OPTIONAL TIE DOWNS

Every FIT trailer comes standard with four D-ring tie downs for the full-length Quickslide channels. Additional D-rings, flush tie downs and eyebolt tie downs are available for the Quickslide channels in the deck, and D-rings are available for the carriage bolt channels on the exterior frame.

THE DETAILS MATTER

FLUSH LED LIGHTING

LED lighting is integrated into the rear cross members, fenders and side rails for a clean appearance. Wiring is protected from road debris in the aluminum wireways.

8 FOUR CORD RUBBER E-COATED TORSION AXLE

Designed for a smooth ride and corrosion resistance.

ALUMINUM FENDERS

The icing on the cake - sleek aluminum fenders complement the signature fit and finish of the allaluminum construction FIT trailers.

POPULAR OPTIONS

Spare tire carrier Bi-fold ramp Tire and wheel upgrades Electric brakes Wheel stop kit Front rail kit Side rail kit Solid front kit Solid side kit Fence-style side kit Stone guard kit

FIT SERIES MODELS

FIT852, FIT864, FIT1064



FIT864

Pictured with the optional Stone Guard Kit 22481.

FIT1072, FIT1272, FIT1472



FIT1272

Pictured with optional 11.6" Solid Side Kit 22578 and optional bifold ramp.

FIT1281, FIT1481



FIT1281

Pictured with optional 20.6" Fence-style Side Kit 22364.

FIT864-P, FIT1064-P, FIT1281-P, FIT1481-P



FIT1481-P

Pictured with hardwood plank deck, optional 2 x 2 Side Rail Kit 21678, optional bifold ramp and optional wheel stop 22359.

FIT1481-2, FIT1681-2



FIT1681-2

Pictured with standard bifold HD ramp and optional Spare Tire Carrier 22008.

FIT1481-2-P, FIT1681-2-P



FIT1681-2-P

Pictured with hardwood plank deck, optional 11.6" Solid Side Kit 22578.

FIT SERIES ACCESSORIES



2 x 2 Wheel Stop Kit: 22359 2" x 2" rail provides a wheel stop. Top of rail stands 8.5" high from the deck.



Solid Front Kit: 22526 Provides protection against road debris. 20.6" high from the deck.



2 x 2 Side Rail Kit: 21678 Adds 2" x 2" rails to the left and right sides (requires front wheel stop kit 22359). Top of rail stands 8.5" high from the deck. Note: ramp does not lay flat on the deck with this kit.



Fence-style Side Kit: 22364 Includes solid front and two fencestyle sides. Front and sides are 20.6" high from the deck.



Front Rail Kit: 22473
Aluminum rail mounts at the front of the deck to provide a wheel stop.



Solid Side Kit: 22360 Includes solid front and two solid sides. Front and sides are 20.6" high from the deck.



Stone Guard Kit: 22481 Attaches to the front rail kit to deflect road debris (requires front rail kit 22473).



Solid Side Kit: 22578 Includes solid front and two solid sides. Front and sides are 11.6" high from the deck.



FIT SERIES SPECIFICATIONS

	FIT852	FIT864	FIT864-P	FIT1064	FIT1064-P	FIT1072	FIT1272	FIT1281	FIT1281-P	FIT1472	FIT1481	FIT1481-P	FIT1481-2	FIT 1481-2-P	FIT1681-2	FIT 1681-2-P
Bed Width (in.)	52	64	64	64	64	72 1/2	72 1/2	80 3/4	80 3/4	72 1/2	80 3/4	80 3/4	80 3/4	80 3/4	80 3/4	80 3/4
Bed Length (in.)	96	96	96	120	120	120	144	144	144	168	168	168	168	168	192	192
Deck Type	Aluminum	Aluminum	Hardwood Planks	Aluminum	Hardwood Planks	Aluminum	Aluminum	Aluminum	Hardwood Planks	Aluminum	Aluminum	Hardwood Planks	Aluminum	Hardwood Planks	Aluminum	Hardwood Planks
Tie Downs	(4) D-rings 21790	(4) D-rings 21790	(4) D-rings 21790	(4) D-rings 21790												
Overall Width (in.)	73 3/32	85 5/32	85 5/32	85 5/32	85 5/32	93 25/32	93 25/32	101 29/32	101 29/32	93 25/32	101 29/32	101 29/32	102	102	102	102
Overall Length (in.)	134	134	134	158	158	158	182	182	182	206	206	206	206	206	230	230
Ramp Standard	Straight	Bifold HD	Bifold HD	Bifold HD	Bifold HD											
Ramp Option	Bifold	N/A	N/A	N/A	N/A											
Tilt Bed	No	No	No	No												
Carrying Capacity w/o Brakes (lb.)	1,818	1,772	1,743	1,723	1,690	2,472	2,399	2,261	2,201	2,311	2,188	2,206	N/A	N/A	N/A	N/A
GVWR w/o Brakes (lb.)	2,200	2,200	2,200	2,200	2,200	2,995	2,995	2,995	2,995	2,995	2,995	2,995	N/A	N/A	N/A	N/A
Carrying Capacity with Brakes (lb.)	N/A	N/A	N/A	N/A	N/A	2,977	2,909	2,766	2,706	2,816	2,693	2,711	5,875	5,862	5,785	5,777
GVWR with Brakes (lb.)	N/A	N/A	N/A	N/A	N/A	3,500	3,500	3,500	3,500	3,500	3,500	3,500	7,000	7,000	7,000	7,000
Trailer Weight (lb.)	382	428	457	477	510	523	596	734	794	684	807	789	1,125	1,138	1,215	1,223
No. Of Axles	1	1	1	1	1	1	1	1	1	1	1	1	2	2	2	2
Hitch Height (in.)	15 3/4	15 3/4	15 3/4	15 3/4	15 3/4	17	17	16	16	16	16	16	16	16	16	16
Deck Height (in.)	18	18	18	18	18	19 1/4	19 1/4	19 1/4	19 1/4	19 1/4	19 1/4	19 1/4	19 1/4	19 1/4	19 1/4	19 1/4
Standard Tires*	А	А	А	А	А	G	G	G	G	G	G	G	G	G	G	G
Tire Upgrade Options*	B,C,D,E,F	B,C,D,E,F	B,C,D,E,F	B,C,D,E,F	B,C,D,E,F	H,I,J	H,I,J	H,I,J	H,I,J							
Tongue Jack	Option	Option	Option	Option	Option	Yes	Yes	Yes	Yes							
Coupler (in.)	2	2	2	2	2	2	2	2	2	2	2	2	2 5/16	2 5/16	2 5/16	2 5/16
Brake Standard	N/A	Electric- Front	Electric- Front	Electric- Front	Electric- Front											
Brake Options	N/A	N/A	N/A	N/A	N/A	Electric	Electric- Front & Rear	Electric- Front & Rear	Electric- Front & Rear	Electric- Front & Rear						

*TIRE OPTIONS

Option	Tire	Part Number	Option	Tire	Part Number	Option	Tire	Part Number	Option	Tire	Part Number
Α	ST175/80D13C Steel	03392	D	ST175/80R13C Steel	14107	G	ST205/75D14 Steel	06672	J	ST205/75R14C Steel	14113
В	ST175/80D13C Aluminum T08	09942	E	ST175/80R13C Aluminum T08	14111	Н	ST205/75D14 Aluminum T08	06193			
С	ST175/80D13C Aluminum Machine Lip	09942- TML	F	ST175/80R13C Aluminum Machine Lip	14111- TML	I	ST205/75D14 Aluminum Machine Lip	06193- TML			7

AUX BEAVERTAIL SERIES

AUX Series trailers are equipment and machine haulers, from ATVs and side-by-sides to golf carts and lawn mowers. Infinite tie down positions run the full length of the extruded aluminum deck to secure cargo, and the signature rear beavertail makes unloading and loading easy, especially for low ground clearance vehicles.



1 FULLY WELDED FRAME AND DECK

The Triton difference - all-aluminum, fully welded frame provides a solid structure for years of loading and unloading. Frame and decking are fixture-built with custom extrusions, providing added strength with Triton fit and finish.

2 SIDE OR REAR LOADING OPTIONS

Heavy-duty long bi-fold ramp or side ramp kit options are fully welded, providing superior support when loading vehicles.

BEAVERTAIL DESIGN

Dropped rear beavertail deck for easy loading, especially low ground clearance vehicles.

4 TONGUE DESIGN

Durable, fully welded A-frame tongue adds strength to the frame for reliable towing.

UNLIMITED TIE DOWN POINTS

Quickslide channels in the deck provide multiple tie down points. Four standard D-ring tie downs can be easily moved and positioned in the channels to secure cargo.

SEALED LED LIGHTS AND WIRING

LED lights are sealed and wiring throughout trailer is sealed and encased in aluminum tubing, resisting corrosion caused by moisture.

TOUGH MOLDED FENDERS

Fenders with integral molded steps provide step points to access and tie down machines or cargo.

8 TANDEM TORSION AXLE

Independent suspension with four cord rubber torsion axles provides a smooth ride.

TONGUE JACK

1500# swivel wheel tongue jack with 10" up/down travel (AUX1882, AUX2082) or 5000# swivel wheel tongue jack with 15" up/down travel (AUX2282-7K, AUX2482-7K) helps you easily move your trailer into position. (not pictured)

POPULAR ACCESSORIES

Spare tire carrier and spare tire Aluminum wheels

AUX BEAVERTAIL SERIES MODELS & SPECIFICATIONS

AUX1882, AUX2082



AUX1882 Pictured With Accessories

- 4 D-ring tie downs included.
- Heavy-duty long bi-fold ramp or side ramp kit options.
- 1500# tongue jack.
- Electric brakes standard on one axle.
- 6,000 GVWR.



AUX2282 Pictured With Accessories

AUX2282-7K, AUX2482-7K

- 4 D-ring tie downs included.
- Heavy-duty long bi-fold ramp or side ramp kit options.
- 5000# tongue jack.
- Electric brakes standard on both axles.
- 7,000 GVWR.

		Bed Width (in.)	Bed Length (in.)	Overall Width (in.)	Overall Length (in.)	Ramp Standard	Tilt	Carrying Capacity with Brakes (lb.)	GVWR with Brakes (lb.)	Trailer Weight (lb.)	No. Of Axles	Hitch Height	Deck Height		Tire Upgrade Options*	Tongue Jack	Loading Style	Coupler (in.)	Brake Options
	AUX1882- SPORT	81.25	216	102	270	NO	NO	4662	6000	1338	2	20	23.75	G	H, I, J	YES	SIDE/ REAR	2 5/16	STD. 1-ELEC
	AUX2082- SPORT	81.25	240	102	294	NO	NO	4600	6000	1400	2	20	23.75	G	H, I, J	YES	SIDE/ REAR	2 5/16	STD. 1-ELEC
4	AUX2282-7K	81.25	264	102	318	NO	NO	5498	7000	1502	2	20	23.75	G	H, I, J	YES	SIDE/ REAR	2 5/16	STD. 2-ELEC
A	AUX2482-7K	81.25	288	102	342	NO	NO	5443	7000	1557	2	20	23.75	G	H, I, J	YES	SIDE/ REAR	2 5/16	STD. 2-ELEC

*TIRE OPTIONS

Option	Tire	Part Number	Option	Tire	Part Number	Option	Tire	Part Number	Option	Tire	Part Number
G	ST205/75D14 Steel	06672	н	ST205/75R14C Steel	14113	1	ST205/75R14 Aluminum T08	06193	J	ST205/75R14 Aluminum Machine Lip	06193- TML
w	ST205/75D15C Steel	08056	Y	ST205/75D15C Aluminum	09611						

AUX BEAVERTAIL SERIES ACCESSORIES



HD Long Bi-Fold Ramp & HD Ramp Arm Kit: 18679.

Rated at 3000 lb. vehicle weight, one axle at a time.



Wheel Stop Kit: 19140. (Shown on a TILT1282)



HD Bi-Fold Ramp & HD Corner Post Kit: 18601.

Rated at 3000 lb. vehicle weight, one axle at a time.



Spare Tire Carrier Kit: 18603. (tire not included)



Stone Guard Ramp Kit (UTVs): 19620.

Rated at 500 lb. per ramp or 2000 lb. vehicle weight, one axle at a time. Ramp channel kit required.





Diamond Plate Storage Box: 13450.

For AUX2282-7K, AUX2482-7K models only (battery not included)



For more accessories see page 22.

TILT SERIES

The hallmark of the TILT Series is soft, precise motion thanks to its automotive racing shock system. With a balance point you can feel and double wishbone frame construction, alignment of vehicles are all smooth operations. Each TILT model offers infinite tie down positions that run the full length of the extruded aluminum deck to secure cargo.



1 FULLY WELDED FRAME AND DECK

The Triton difference - all-aluminum, fully welded frame provides a solid structure for years of loading and unloading. Frame and decking are fixture-built with custom extrusions, providing added strength with Triton fit and finish.

2 DESIGNED FOR EASY VEHICLE LOADING

Automotive racing shock system with controlled tilting provides smooth action for easy loading and unloading.

TONGUE DESIGN

Fully welded wishbone tongue adds strength to the frame for towing and frequent loading and unloading of vehicles.

4 UNLIMITED TIE DOWN POINTS

Quickslide channels in the deck provide multiple tie down points. Four D-ring tie downs can be easily moved and positioned in the channels to secure cargo.

5 SEALED LED LIGHTS AND WIRING

LED lights are sealed and wiring throughout trailer is sealed and encased in aluminum tubing, resisting corrosion caused by moisture.

TOUGH MOLDED FENDERS

Fenders with integral molded steps provide step points to access and tie down machines or cargo.

TORSION AXLE

Independent suspension with four cord rubber torsion axle provides a smooth ride.

R TONGUE JACK

1000# swivel wheel tongue jack with 10" up/down travel helps you easily move your trailer into position.

POPULAR ACCESSORIES

Bracket tie downs Spare tire carrier and spare tire Aluminum wheels Front Rail Kit Stone Guard Kit Wheel Stop Kit

TILT SERIES MODELS & SPECIFICATIONS

TILT1282 Pictured With Accessories

TILT1072, TILT1282, TILT1482

- 4 D-ring tie downs included.
- Electric brakes optional.


	Bed Width (in.)	Bed Length (in.)	Overall Width (in.)	Overall Length (in.)	Ramn	Tilt Bed	Carrying Capacity w/o Brakes (lb.)	GVWR w/o Brakes (lb.)	Carrying Capacity with Brakes (lb.)	GVWR with Brakes (lb.)	Trailer Weight (lb.)	No. Of Axles	Hitch Height	Deck Height	Standard Tires*	Tire Upgrade Options*	Tongue Jack	Loading Style	Coupler (in.)
TILT1072	72	120	93	177	NO	YES	2495	2995	3000	3500	500	1	15.5	18	G	H, I, J	YES	REAR	2
TILT1282	80.75	144	102	192	NO	YES	2295	2995	2800	3500	700	1	14.5	18.5	G	H, I, J	YES	REAR	2
TILT1482	80.75	168	102	216	NO	YES	2168	2995	2673	3500	827	1	14.5	18.5	G	H, I, J	YES	REAR	2

*TIRE OPTIONS

Option	Tire	Part Number	Option	Tire	Part Number	Option	Tire	Part Number	Option	Tire	Part Number
G	ST205/75D14 Steel	06672	Н	ST205/75R14C Steel	14113	ı	ST205/75R14 Aluminum T08	06193	J	ST205/75R14 Aluminum Machine Lip	06193- TML

TILT SERIES ACCESSORIES

		TILT 1072	TILT 1282	TILT 1482		
	TALL SIDE RAIL KIT (order with tall front rail kit, corner post & 11242 3/8" tie downs*)	12847	17770	17780		
A Property of the second		aber of 3/8" tie down ts needed				
12847 TALL SIDE RAIL KIT		0				
17770 TALL SIDE RAIL KIT			1			
17780 TALL SIDE RAIL KIT				2		
	TALL FRONT RAIL KIT	16789	19486	19486		

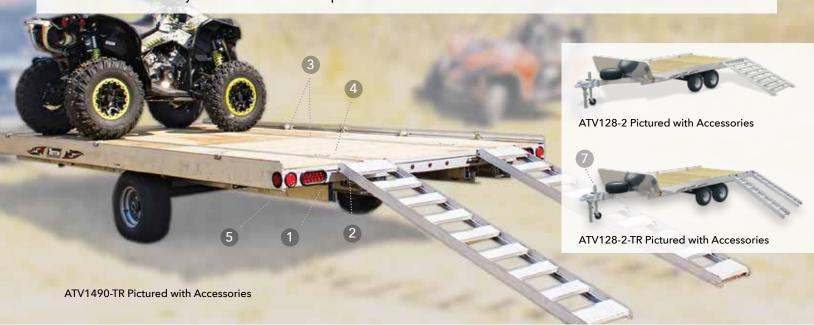


	TILT 1072	TILT 1282	TILT 1482
TALL STONE GUARD KIT (order with tall front rail kit)	16788	17772	17772
CORNER POST KIT	N/A*	18607	18607
WHEEL STOP KIT (TILT)	19485	19140	19140

For more accessories see page 22.

ATV SERIES

Designed specifically for off-road vehicles, the ATV Series makes hauling ATVs and UTVs easy with side- and rear-loading options and full-length adjustable tie down positions. Marine grade plywood decks stand up to the elements. Choose ATV-TR for easy-to-maneuver twin ramps.



FULLY WELDED FRAME

The Triton difference – all-aluminum, fully welded box frame provides a solid structure for years of loading and unloading. Frame is fixture-built with custom extrusions, providing added strength with Triton fit and finish.

SIDE OR REAR LOADING OPTIONS Full-size ramp (ATV models), twin ramps (ATV-TR models) and 13" wide twin ramps (ATV-90-TR) are fully welded, providing superior support when loading

ramps (ATV-90-TR) are fully welded, providing superior support when loading and unloading vehicles. Ramps can be positioned at the side or rear for loading. Ramps are easily stored in an under-deck storage system.

3 MULTIPLE TIE DOWN POINTS

Integrated channels in the side rails provide multiple tie down points. Four tie downs can be easily moved and positioned in the channels to secure cargo.

4 DURABLE DECK

Fully treated 1/2"(ATV & ATV-TR) or 5/8" (ATV-90-TR) marine grade plywood deck stands up to the elements for years of outdoor use.

SEALED LED LIGHTS AND WIRING

LED lights are sealed and wiring throughout trailer is sealed and encased in aluminum tubing, resisting corrosion caused by moisture.

TORSION AXLE(S)

Independent suspension with four cord rubber torsion axle provides a smooth ride.

TONGUE JACK

1000# (ATV & ATV-TR) and 1500# (ATV-90-TR) swivel wheel tongue jacks with 10" up/down travel help easily move your trailer into position (Tongue jack is not standard for ATV88, ATV88-TR.)

ATV SERIES ACCESSORIES



	ATV	ATV-TR	ATV-90- TR
Rail Kit	08544	08544	19454
Stone Guard (rail kit required)	11055	11055	19455
Side Saddle Kit	12910	N/A	N/A







	ATV	ATV-TR	ATV-90- TR
Stake Pocket Kit (8)	08535	08535	08535
Wheel Stop Kit	N/A	N/A	19465
Single ATV-90-TR Ramp	N/A	N/A	19261

12 For more accessories see page 22.

ATV SERIES MODELS & SPECIFICATIONS

ATV88, ATV88-TR



Pictured With Accessories

• Two place capacity for side loading.

- Single ramp or twin ramps (TR) for side or rear loading.
- 4 tie downs included.

ATV128, ATV128-2 ATV128-TR, ATV128-2-TR



Pictured With Accessories

- Three place capacity for side loading.
- Single ramp or twin ramps (TR) for side or rear loading.
- 6 tie downs included.
- Torsion axle on ATV128 & ATV128-TR
- Tandem torsion axles on ATV128-2 & ATV128-2-TR.
- Surge or electric brakes optional.

ATV168



- Four place capacity for side loading.
- Single ramp or twin ramps (TR) for side or rear loading.
- 8 tie downs included.
- Surge or electric brakes optional.

ATV1490-TR, ATV1490-2-TR





- Capacity examples: Side load up to three ATVs; side load one ATV and rear load one 2-place UTV; or rear load one 6-place UTV. Check measurements of vehicles for proper fitment.
- 6 tie downs included.
- Torsion axle on ATV1490-TR
- Tandem torsion axles on ATV1490-2-TR.
- Surge and electric brakes optional on one or both axle(s).

ATV1890-TR



- Capacity examples: Side load up to four ATVs; side load up to two ATVs and rear load one 2-place UTV; rear load two 2-place UTVs; or rear load one 6-place UTV. Check measurements of vehicles for proper fitment.
- 8 tie downs included.
- Tandem torsion axles.
- Surge and electric brakes optional on one or both axle(s).

	Bed Width (in.)	Bed Length (in.)	Overall Width (in.)	Overall Length (in.)	Tilt Bed	Carrying Capacity w/o Brakes (lb.)	GVWR w/o Brakes (lb.)	Carrying Capacity with Brakes (lb.)	GVWR with Brakes (lb.)	Trailer Weight (lb.)	No. Of Axles	Hitch Height	Deck Height	Standard Tires*	Tire Upgrade Options*	Tongue Jack	Loading Style	Coupler (in.)
ATV88	79	104	79.75	150	NO	1520	1880	N/A	N/A	360	1	19	22	K	L, M, N, O	NO	SIDE/REAR	2
ATV128	79	152	79.75	202	NO	2475	2995	N/A	N/A	520	1	22	25.5	Ν	O, P, Q	YES	SIDE/REAR	2
ATV128	79	152	79.75	202	NO	N/A	N/A	2980	3500	520	1	22	25.5	N/A	G, I, J	YES	SIDE/REAR	2
ATV128-2	79	152	79.75	202	NO	2315	2995	3720	4400	680	2	22	25.5	L	M, N, O	YES	SIDE/REAR	2
ATV168	79	200	79.75	250	NO	2215	2995	3620	4400	780	2	22	25.5	L	M, N, O	YES	SIDE/REAR	2
ATV88-TR	79	104	79.75	150	NO	1470	1880	N/A	N/A	410	1	19	22	K	Q, M, N, O	NO	SIDE/REAR	2
ATV128-TR	79	152	79.75	202	NO	2425	2995	N/A	N/A	570	1	22	25.5	Ν	O, P, Q	YES	SIDE/REAR	2
ATV128-TR	79	152	79.75	202	NO	N/A	N/A	2930	3500	570	1	22	25.5	N/A	G, I, J	YES	SIDE/REAR	2
ATV128-2-TR	79	152	79.75	202	NO	2265	2995	3670	4400	730	2	22	25.5	L	M, N, O	YES	SIDE/REAR	2
ATV168-TR	79	200	79.75	250	NO	2165	2995	3570	4400	830	2	22	25.5	L	M, N, O	YES	SIDE/REAR	2
ATV1490-TR	90	168	90.5	219	NO	2281	2995	2586	3200	714	1	23	27	N	O, P, Q	YES	SIDE/REAR	2
ATV1490-2 -TR	90	168	90.5	219	NO	2154	2995	4159	5000	841	2	23	27	N	O, A, B, P, Q	YES	SIDE/REAR	2
ATV1890-TR	90	216	90.5	267	NO	2001	2995	4006	5000	994	2	23.5	27.5	N	O, A, B, P, Q	YES	SIDE/REAR	2

*TIRE OPTIONS

Option	Tire	Part Number	Option	Tire	Part Number	Option	Tire	Part Number	Option	Tire	Part Number
Α	ST175/80D13C Steel	03392	1	ST205/75R14 Aluminum Machine Lip	06193-TML	L	20.5 X 10 C Steel	03165	o	ST145/R12E Aluminum	10384
В	ST175/80D13C Aluminum T08	09942	J	ST205/75D15 Aluminum T08	06193	М	20.5 X 10 E Steel	07355	Р	ST175/80R-13D Painted White	07107
G	ST205/75D14 Steel	06672	К	18.5 X 8C Steel	02435	N	ST145/R12E Steel	08875	Q	175/80R13D Aluminum T08	09475

UT SERIES

The durable UT Series is ready to haul large equipment, vehicles and commercial goods. Combination extruded aluminum and marine grade plywood decks stand up to heavy-duty hauling.



1 FULLY WELDED FRAME

The Triton difference - all-aluminum, fully welded box frame provides a solid structure for years of loading and unloading. Frame is fixture-built with custom extrusions, providing added strength with Triton fit and finish.

2 STAKE POCKETS

Ten stake pockets welded to the frame provide tie down points or are convenient to build your own side kit to contain loads.

3 UT12, UT16 COMBINATION DECK

Plywood and extruded aluminum deck provides durability and an integrated tie down system to secure loads. Fully treated 5/8" marine grade plywood stands up to the elements for years of outdoor use. (Models UT12, UT12-2 and UT16)

4 UT16-7 HEAVY DUTY DECK

A heavy duty 1" plywood deck with deck joiners and four heavy duty tie downs are suitable for tough jobs. (Model UT16-7)

5 SEALED LED LIGHTS AND WIRING

LED lights are sealed and wiring throughout trailer is sealed and encased in aluminum tubing, resisting corrosion caused by moisture.

TORSION AXLES

Independent suspension with four cord rubber torsion axle provides a smooth ride.

TONGUE JACK

1500# swivel wheel tongue jack with 10" up/down travel helps you easily move your trailer into position. (not pictured)

OTHER STANDARD FEATURES

Stainless steel hardware

POPULAR ACCESSORIES

Spare tire carrier and spare tire Aluminum wheels Side Kits Ramps

UT SERIES MODELS & SPECIFICATIONS

UT12



Pictured with Accessories

- 3,500 GVWR
- Single torsion axle
- Surge or electric brakes optional.



Pictured with Accessories

UT16-7

- 7,000 GVWR
- Tandem torsion axles
- Surge or electric brakes standard on one axle.
- Surge or electric brakes optional on second axle.

UT12-2, UT16

- 6,000 GVWR

 - Tandem torsion axles
 - Surge or electric brakes optional on one axle or two.

Pictured with Accessories

	Bed Width (in.)	Bed Length (in.)	Overall Width (in.)	Overall Length (in.)	Ramp Standard	Tilt Bed	Carrying Capacity w/o Brakes (lb.)	GVWR w/o Brakes (lb.)	Carrying Capacity with Brakes (lb.)	GVWR with Brakes (lb.)	Trailer Weight (lb.)	Hitch Height	Deck Height	Standard Tires*	Tire Upgrade Options*	Tongue Jack	Loading Style	Coupler (in.)
UT12	81	144	101	191	NO	NO	2215	2995	2720	3500	780	17	21	G	J	YES	REAR	2
UT12-2	81	144	101	192	NO	NO	2095	2995	5100	6000	900	17	21	G	J	YES	REAR	2
UT16	81	192	101	238	NO	NO	1995	2995	5000	6000	1000	17	21	G	J	YES	REAR	2
UT16-7	81	192	101	238	NO	NO	N/A	N/A	5825	7000	1175	17	22	G	J	YES	REAR	2 5/16

*TIRE OPTIONS

Option	Tire	Part Number	Option	Tire	Part Number
G	ST205/75D14 Steel	06672	J	ST205/75R14 Aluminum - T08	06193

UT SERIES ACCESSORIES



CH & EHHD SERIES

Whether hauling for work or play, the CH and EHHD Series have extreme strength to carry heavy equipment, cars and vehicles. Infinite tie down positions run the full length of the extruded aluminum trailer deck to secure cargo. The rear beavertail makes unloading and loading easy for all cargo, especially low ground clearance vehicles.



1 FULLY WELDED FRAME & DECK

The Triton difference - all-aluminum, fully welded frame provides a solid structure for years of loading and unloading. Frame and decking are fixture-built with custom extrusions, providing added strength with Triton fit and finish.

2 DESIGNED FOR LARGE VEHICLE LOADING

> 3 ½" dropped rear beavertail deck for easy loading of most low ground clearance vehicles. Two jack stands provide additional stability. CH models have two heavy-duty twin ramps for rear and side loading; includes front rack for easy storage. EHHD models have a fully welded, heavy-duty bi-fold aluminum ramp with support legs for stable loading.

3 UNLIMITED TIE DOWN POINTS

Integrated channels in the side rails and three Quickslide channels in the deck provide multiple tie down points. Four heavy-duty D-ring tie downs can be easily moved and positioned in the channels to secure cargo.

4 TONGUE DESIGN

Fully welded A-frame tongue adds strength to the heavy-duty frame for towing and frequent loading and unloading of cars and equipment.

5 SEALED LED LIGHTS AND WIRING

LED lights are sealed and wiring throughout trailer is sealed and encased in aluminum tubing, resisting corrosion caused by moisture.

TANDEM TORSION AXLES

Independent suspension with four cord rubber torsion axles provides a smooth ride. Electric brakes standard on both axles.

DIAMOND PLATE FENDERS

Fender is removable on the driver's side for vehicle access and door clearance.

TONGUE JACK

2,000# (CH models) or 5,000# (EHHD models) tongue jack with skid plate helps you easily move your trailer into position.

POPULAR ACCESSORIES

Spare tire carrier and spare tire Aluminum wheels Long HD Bi-Fold Ramp Kit

CH & EHHD SERIES MODELS & ACCESSORIES

CH18, CH20, CH22



- 7,500 GVWR.
- 8' wide bed in front of fenders. Lengths of 18', 20' and 22'.
- Electric brakes standard on both axles.



Pictured with Accessories

• 9,995 GVWR

• 8' wide bed in front of fenders. Lengths of 18', 20' and 22'.

EHHD18, EHHD20, EHHD22

• Electric brakes standard on both axles.

Pictured with Accessories

	Bed Width (in.)	Bed Length (in.)	Overall Width (in.)	Overall Length (in.)	Ramp Standard	Tilt Bed	Carrying Capacity w/o Brakes (lb.)	GVWR w/o Brakes (lb.)	Carrying Capacity with Brakes (lb.)	GVWR with Brakes (lb.)	Trailer Weight (lb.)	Hitch Height	Deck Height	Standard Tires*	Tire Upgrade Options*	Tongue Jack	Loading Style	Coupler (in.)
CH18	97.5	216	102	268	YES	NO	N/A	N/A	6020	7500	1480	19.5	23	S	Т	YES	SIDE/REAR	2 5/16
CH20	97.5	240	102	292	YES	NO	N/A	N/A	5900	7500	1600	19.5	23	S	Т	YES	SIDE/REAR	2 5/16
CH22	97.5	264	102	316	YES	NO	N/A	N/A	5780	7500	1720	19.5	23	S	Т	YES	SIDE/REAR	2 5/16
EHHD18	97.5	216	102	286	YES	NO	N/A	N/A	8185	9995	1810	20	24	U	V	YES	REAR	2 5/16
EHHD20	97.5	240	102	310	YES	NO	N/A	N/A	7985	9995	2010	20	24	U	V	YES	REAR	2 5/16
EHHD22	97.5	264	102	334	YES	NO	N/A	N/A	7785	9995	2210	20	24	U	V	YES	REAR	2 5/16

*TIRE OPTIONS

Option	Tire	Part Number	Option	Tire	Part Number	Option	Tire	Part Number	Option	Tire	Part Number
S	ST205/75 R15D WHITE	13104	Т	ST205/75 R15D5 ALUMINUM T08	13623	U	ST22575R15E WHITE	14397	v	ST22575R15E ALUMINUM T08	10940

CH & EHHD SERIES ACCESSORIES



Electric Tongue Jack Kit: 13630.

Easily lift and lower the tongue. Includes foot plate and manual crank handle. Storage box, battery tray and battery required and sold separately. Can be used for CH and EHHD models.




Electric Winch Kit: 13570. Electric winch rated at 4000 lb. can be mounted in any Quickslide channel. Includes 43' of wire cable and 12V remote control with toggle switch. Storage box and battery required and are sold separately. Can be used for CH and EHHD models.



Diamond Plate Storage Box: 13450.

Fits in the A-frame of the tongue. Great for storing straps and 12V battery for electric winch or electric tongue jack. Latches with a keyed lock. Can be used for CH and EHHD models.



Hauler Bi-fold Ramp Kit: 13950. Fully welded, heavy-duty bi-fold aluminum ramp with support legs for stable loading. (For CH models only. Ramp standard on EHHD models.)



Long HD Bi-Fold Ramp Kit: 18270 Fully welded, heavy-duty bi-fold aluminum ramp is longer with a flatter approach for low ground clearance vehicles. Includes support legs for stable loading. 3000 LB. vehicle weight one axle at a time. Can be used for CH and EHHD models.



EHHD Bulkhead Rack Kit: 14640.

Aluminum rack mounts at the front of the deck to provide a wheel stop (EHHD models only.)



CH Spare Tire Carrier: 18603. For 5 bolt rims. Shown on CH22 on page 20. (CH models only.)

EHHD Spare Tire Carrier: 17070. For 6 bolt rims. (EHHD models only.)

ACCESSORIES



















		1	1 9	7					
	Winch Mount Kit	Spare Tire Bracket	Spare Tire Carrier	Tall Spare Tire Carrier	Spare Tire Carrier Kit	Wheel Chock Kit	Wheel Chock Kit	Hauler Wheel Stop Kit	Spare Tire Carrier
Part Number	04315	02464	08519	19161	18603	11116 Quickslide	11104 1/4" Carriage Bolt Slot	13666	22008
Description	Makes bringing "dead weight" loads onto the bed easier. Stand, winch and mounting hardware standard.	Place the two plates together over the nuts. The two plates can be locked through the center hole with a padlock for added security.	Can be used in combination with a tongue jack. 13" or smaller tire. (tongue jack and spare tire not included)	Adds 5" additional ground clearance. 13" or smaller tire. (tongue jack and spare tire not included)	Add a spare tire mount, in conjunction with a spare tire to ensure an unfortunate flat tire will not ruin an entire trip.	The Quickslide Wheel Chock Kit is adjustable the full length of the Quickslide on the trailer deck.	The Wheel Chock Kit is adjustable the full length of the trailer deck.	2x4 required. Includes two. Tie down holes drilled into sides of wheel stops.	Add a spare tire mount, in conjunction with a spare tire to ensure an unfortunate flat tire will not ruin an entire trip.
ATV Series	~	~	~	✓	~				
ATV90 Series	~	~	~	~	~	~		4	
UT12-UT16	4					~		*	
UT16-7	~								
TILT1072					~				
TILT1282 & 1482					4	4		4	
FIT	*					+			~
AUX Beavertail					~	4	~	4	
Car & Equipment Hauler Series						~		~	

^{✓ =} an optional accessory

[★] = FIT1281, FIT1472, FIT1481, FIT1681

^{+ =} Aluminum deck only, not compatible with hardwood plank deck

TIE DOWN OPTIONS

					2	S	Q.				10		
	5/16" D-rings with 3/8" Carriage Bolts (pair)	Bracket Tie Downs with 3/8" Carriage Bolts (2 pair)	3/8" D-rings with 3/8" Carriage Bolts (2 pair)	5/16" D-rings with Quickslide Attachment (pair)	3/8" D-rings with Quickslide Attachment (pair)	Flush Tie Downs with Quickslide Attachment (pair)	Eyebolt Tie Downs with Quickslide Attachment (pair)	D-ring Kits Flush Mounted (pair)	D-rings Kits Recessed Mounted (pair)	ATV Tie Downs with 1/4" Carriage Bolts (pair)	Heavy Duty Tie Downs (pair)	ATV90 Rail Tie Downs with 5/16" Carriage Bolts	ATV90 Deck Tie Downs with 5/16" Carriage Bolts
Capacity Work Load Limit	1,600 lbs	750 lbs	5,000 lbs	1,000 lbs	1,000 lbs	750 lbs	500 lbs	500 lbs	500 lbs	500 lbs	2,000 lbs	750 lbs	750 lbs
Part Number	16838	11242	12126	21790	21807*	08840	07837	07835	07834	08660	11111	13760	11920
ATV Series								4	4	2-4			
ATV90 Series				~	4	4	4	4	~			4-8	4
UT12- UT16		4	4	4	4	4	4	4	4		4		
UT16-7								~	~		3		
TILT	4	~	~	4	~	~	~						
FIT	4			4	V	V	V						
AUX Beavertail	~	~	2	~	~	~	4						
Car & Equip- ment Hauler Series	~	~	2	~	~	~	~						

^{*}FIT Series: D-rings 21807 are compatible with Quickslides on the deck surface, and are not compatible with Quickslides integrated in the left and right side rails.

✓ means it is an option. Number is how many pairs are standard.

SPECIFICATION DETAILS

Make sure that the trailer has the carrying capacity and deck space for your specific loads. Recommended tongue weight 7-10% of GVWR. Upgraded tires will change deck heights. Some tire upgrades require spacer kits. See your dealer. It is the responsibility of the purchaser to adhere to the brake laws regarding trailers. For full information on the laws in your state, contact the appropriate State Motor Vehicle Dept.

Please Note: Tilt trailer operation depends greatly on the center of gravity of the vehicle being hauled. Please consult your dealer when determining the right size trailer for you vehicle.

Surge brake options will change the overall length of trailer. Second axle brakes can be added when one is standard.

Contact your authorized Triton Trailers, LLC dealer for specifications, pricing and lead times. Due to continuous product improvements; standard features, optional accessories and specifications are subject to change without notice or obligation. Product photography may show equipment and data that is available at an additional cost. Vehicles loaded on trailers not included. Triton Trailers, LLC reserves the right to make changes to models or discontinue models without notice or obligation.













Snowmobile Trailers

Off Road Vehicle Trailers

Multi-Season Enclosed Trailers

Cargo & Utility Trailers

Personal Watercraft Trailers

AUTHORIZED DEALER:

Contact your local authorized Triton Trailers dealer for more information.









