





mean more efficient! Our large capacity grain carts are loaded with features which provide operator convenience & comfort, and help make your harvest operation productive and smooth.



NOTE: Demco grain carts are not to be towed down the road

COLORS AVAILABLE:



Narrow transport width and low profile design

UNMATCHED FORWARD REACH Grain cart operator has full visibility while unloading without having to turn around

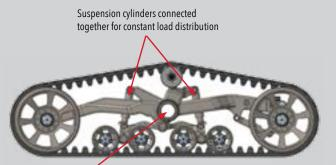


PTO DRIVEN DRIVETRAIN Gearbox includes 20" horizontal drag and 22" diameter vertical



EXTRA SPOUT CLEARANCE Beneficial in hilly terrain

TRACKS FOR 1700 & 2200 DUAL AUGER CARTS



Note how the grain cart axle is stable as each track axle goes over the bump



Each bogie axle rolls independently allowing maximum belt/ground contact and minimal wear/ heating in transport, especially on crowned roads

LANDFLEX TRACKS™ with EARTHFORM™ Suspension

- . Industry's only fully independent suspension system
 - Allows faster transport speed with less grain spillage in the field
 - Reduces shock and vibration into the grain cart frame which improves cart life

Scan the QR code for more information on the track system

- Provides higher transport speed on the road
- Large rack footprint reduces ground pressure even with high capacity
- Hydraulic tensioning of belts
 - Accommodates larger soil buildup between idlers and belt
 - Reduces potential for belt de-tracking in turns
- Easier to change belts if necessary
- Adjustment mechanism allows fine tuning belt alignment
- Low maintenance
 - All wheel bearings operate in an oil bath with metal face seals
 - Transparent hub caps provide easy oil level checking

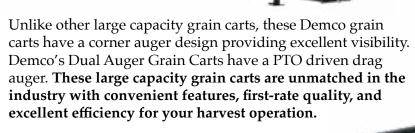


TRACKS FOR 1300 & 1100 DUAL AUGER CARTS

CAMSO TRAILED TRACK SYSTEM

The Camso Trailed Track System increases the performance of high-capacity AG application equipment. Its large footprint distributes the weight of heavier, high-capacity carts and toolbars and reduces ground pressure between 30% to 80% compared to tires.







LIBRA CART

A tablet and smartphone-based grain cart weighing and data management system.



BACK LIT PENDANT GRIP

Ergonomic pendant operates grain flow gate, auger fold, and adjustable spout and height adjust.

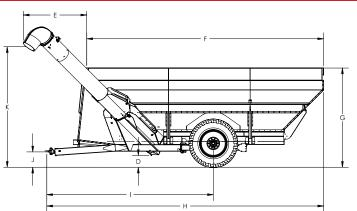


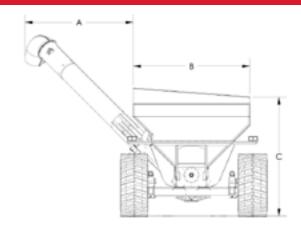
1100, 1300, 1700, 2200 **DUAL AUGER** GRAIN CARTS

| GRAIN CART SPECIFICATIONS | | | | |
|-----------------------------------|--------------------|-------------|-----------|-------------|
| Model | 1100 | 1300 | 1700 | 2200 |
| Level Full Capacity | 1150 | 1325 | 1750 | 2200 |
| Heaped Full Capacity | 1250 | 1425 | 1900 | 2350 |
| Vertical Unload Auger | 22" | 22" | 22" | 22" |
| Horizontal Drag Auger | 20" | 20" | 20" | 20" |
| Unloading Time (bu/min.) | 600 | 600 | 600 | 600 |
| Spindle Size | 5 1/2" | 5 1/2" | 5 1/2" | 5 1/2" |
| Tractor HP Required | 275 | 275 | 350 | 400 |
| Hub Size | 10 bolt or 20 bolt | 20 bolt | 10 bolt | 10 bolt |
| Tread Width | 12′2″ | 12'2" | 13′5″ | 13′7″ |
| Tongue Weigth Empty | 3,900 lbs. | 4120 lbs. | 4530 lbs. | 5000 lbs. |
| Tongue Weight Loaded | 5,500 lbs. | 6000 lbs. | 5100 lbs. | 6500 lbs. |
| Total Weight- Wheels/Tires & Tarp | 22,540 lbs. | 24,460 lbs. | 31,700 | 35,080 lbs. |
| Total Weight-Tracks & Tarp | 29,300 lbs. | 31,300 lbs. | 39,000 | 42,440 lbs. |
| Rear Ground Clearance | 2′10″ | 2'10" | 2′10″ | 2′10″ |

^{*} Bushel capacity measured with #2 corn at 15% moisture content (56 lb. test weight)

PHYSICAL SIZE





| | 1100 | 1300 | 1700 | 2200 |
|--------------------------------------|----------------|----------------|---------------|---------------|
| A Auger extends to side | 10'11" to 8' | 10'11" to 8' | 10'4" to 7'5" | 10'4" to 7'5" |
| B Box width (transport) | 11′9″ | 11′9″ | 14′ | 14′ |
| C Box height (low side) | 11′ | 11′ | 11′1″ | 11′8″ |
| D Ground clearance | 18" | 18" | 2′10″ | 2'10" |
| E Auger extends to front | 11′7″ | 11′7″ | 12′ | 12′ |
| F Box length | 25′2″ | 28′7″ | 30'6" | 33'11" |
| G Box height (high side) | 12′ | 12′ | 11′8″ | 12′10″ |
| H Total length | 34'3" | 37'8" | 38′7″ | 42′ |
| I Axle to tongue length | 22'3" | 23′10″ | | |
| J Drawbar/tongue height (adj) | 1′3″ | 1′3″ | 1′3″ | 1′3″ |
| K Auger clearance height | 11'8" to 15'7" | 11'8" to 15'7" | 12' to 16' | 12' to 16' |

Some dimensions may vary due to tire size



NOTE: Demco grain carts are not to be towed down the road loaded



UNMATCHED FORWARD REACH

Grain cart operator has full visibility while unloading without having to turn around

DEMCO

SINGLE AUGER GRAIN CARTS - 20"

1500

1300

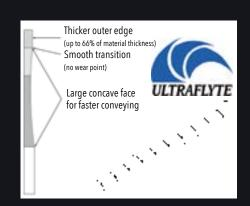
1100

1000

850

Designed with the operator in mind,

Demco's new larger capacity Single Auger Grain Carts allow the operator optimal visibility while unloading grain. New features on these models include a 20" balanced auger with 3/8" Ultraflyte auger flighting, and an optional 5 point scale system. Demco grain carts are tough and reliable allowing the operator maximum uptime for an efficient harvest.



UltraFlyte flighting for less wear and faster conveying

TRACKS FOR 850-1500 SINGLE AUGER



CAMSO TRAILED TRACK SYSTEM

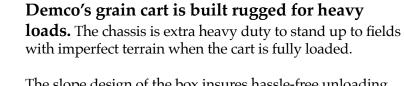
The two bogey Camso Trailed Track System is standard for 850-1100 & the four bogey track is standard on 1300 & 1500 Single Auger Grain Carts. Camso Trailed Track System increases the performance of high-capacity AG application equipment. Its large footprint distributes the weight of heavier, high-capacity carts and toolbars and reduces ground pressure between 30% to 80% compared to tires.

DEMCO

SINGLE AUGER GRAIN CARTS - 14"


750

650



The slope design of the box insures hassle-free unloading. Driven by an automatic overrunning slip clutch PTO shaft, the balanced auger and gearbox are protected from high torque start-ups associated with handling high moisture grain.

Demco Grain Carts are the most user-friendly grain carts on the market!



CAMSO TRAILED TRACK SYSTEM FOR 1272 & 850

The four bogey Camso Trailed Track System is used on the 1272 Single Auger Grain Carts and the two bogey track system is used on the 850 Grain Carts.

COLORS AVAILABLE:





SUPERIOR CLEAN-OUT

The slope of gravity flow cart allows for fast clean-out



POSI-DRIVE COUPLER

Eliminates noise and shock when engaging



BACK LIT PENDANT GRIP

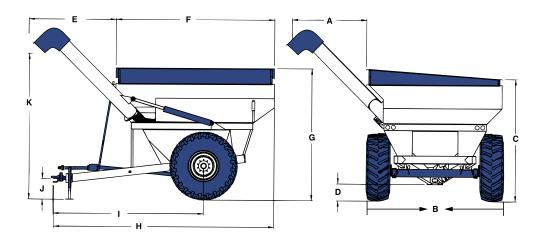
Optional ergonomic pendant operates grain flow gate, auger fold, and adjustable spout

650, 750, 850, 1000, 1100, 1300, AND 1500 SINGLE AUGER GRAIN CARTS

| GRAIN CART SPECIFICA | ATIONS | | | 1 | | | |
|--------------------------|------------|------------|-------------|-------------|-------------|-------------|-------------|
| Model | 650 | 750 | 850 | 1000 | 1100 | 1300 | 1500 |
| Level Full Capacity | 625 bu. | 700 bu. | 850 bu. | 1000 bu. | 1100 bu. | 1300 bu. | 1500 bu. |
| Heaped Capacity | 675 bu. | 725 bu. | 925 bu. | 1100 bu. | 1200 bu. | 1375 bu. | 1575 bu. |
| Balanced Auger Size | 14" | 14" | 20" | 20" | 20" | 20" | 20" |
| Unloading Time (bu/min.) | 250 | 250 | 530 | 530 | 530 | 530 | 530 |
| Spindle Size | 4 1/2" | 4 1/2" | 4 1/2" | 5 1/2" | 5 1/2" | 5 1/2" | 5 1/2" |
| Tractor HP Required | 150+ | 150+ | 175+ | 175+ | 175+ | 250+ | 250+ |
| Hub Size | 10 bolt | 10 bolt | 10 bolt | 10 bolt | 10 bolt | 10/20 bolt | 20 bolt |
| Tongue Weight (empty) | 1,190 lbs. | 1,240 lbs. | 1,180 lbs. | 1,180 lbs. | 1,210 lbs. | 1,450 lbs. | 1,500 lbs. |
| Tongue Weight (loaded) | 2,600 lbs. | 2,900 lbs. | 4,000 lbs. | 4,500 lbs. | 4,725 lbs. | 6,000 lbs. | 6,200 lbs. |
| Weight/Wheels & Tires | 7,560 lbs. | 8,220 lbs. | 11,400 lbs. | 12,920 lbs. | 13,110 lbs. | 16,100 lbs. | 16,500 lbs. |
| Weight/Tracks | NA | NA | 17,600 lbs. | 19,200 lbs. | 19,300 lbs. | N/A | N/A |
| Rear Ground Clearance | | | 15" | 16" | 16" | 16" | 16" |

Bushel capacity measured with #2 corn at 15% moisture content (56 lb. test weight)

^{* 1102/1272} track units will increase the carts capacity 20 to 30 bushels



| PHYSICAL SIZE | | | | | | | |
|---------------------------------|--------|--------|-----------------|----------------|----------------|-----------------|----------------|
| Model | 650 | 750 | 850 | 1000 | 1100 | 1300 | 1500 |
| A Auger extends to side | 7′7″ | 7'7" | 9′5″ | 8′11″ | 8′11″ | 8′11″ | 8′ |
| B Transport Width | 11′11″ | 11′11″ | w/24.5s: 12'4" | w/ 900s: 13'10 | w/ 900s: 13'10 | w/1250s: 15'11" | w/1250s: 16'1" |
| | | | w/30.5s: 12'10" | w/1050s: 15' | w/1050s: 15' | | |
| | | | w/900s: 13'4" | | | | |
| C Height, low side | 10′11″ | 11′1″ | 11′ | 11′3″ | 11′8″ | 12′ | 12′3″ |
| D Ground clearance | 18" | 18" | 15" | 16" | 16" | 16" | 16" |
| E Auger extends to front | 7′1″ | 7′1″ | 5′8″ | 5′8″ | 5′8″ | | |
| F Box length | 14′ | 14′ | 21′8″ | 21′8″ | 21′8″ | 25′9″ | 25′9″ |
| G Box height (high side) | 11′9″ | 12'6" | 11′4″ | 12′3″ | 12′8″ | 13′1″ | 13′5″ |
| H Total length | 20′ | 20′ | 26′8″ | 26′8″ | 26′8″ | 29′ | 29′ |
| Axle to tongue length | 13'6" | 13'6" | 16′1″ | 16′1″ | 16′1″ | 16′10″ | 16′10″ |
| J Drawbar/tongue height | 22" | 22" | 20" | 20" | 20" | 20" | 20" |
| K Auger clearance height | 14′ | 14′ | 13′9″ | 13′9″ | 13′9″ | 13′9″ | 13′9″ |

NOTE: Demco grain carts are not to be towed down the road loaded

DEMCO **GRAIN WAGONS** 500 SS, 650 SS, 750 SS

Stronger and Safer. Since the late 70's growers have counted on Demco for reliable, dependable, and high quality gravity flow wagons. Carrying on this tradition is our new SS Series of gravity flow wagons. You can expect the same unmatched grain flow and durability, with many new features to bring you even more quality. Relying on feedback from our customers over the years, we are proud to provide the SS Series wagons - Stronger & Safer!

> **Demco wagons lead the industry in** unloading performance!

COLORS AVAILABLE:

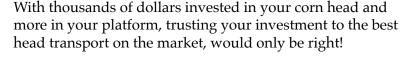
GRAIN WAGON SPECIFICATIONS



500 SS, 650 SS & 750 SS GRAIN WAGONS

| LATIONS | | |
|------------|--|--|
| | | |
| 500 SS | 650 SS | 750 SS |
| 500 bu. | 650 bu. | 750 bu. |
| 5,980 lbs. | 6,700 lbs. | 7,280 lbs. |
| 106" | 108" | 108" |
| 15′5″ | 17′8″ | 17′8″ |
| 9'6" | 10′2″ | 10′10″ |
| 3 1/2" | 3 1/2" | 3 1/2" |
| 10 bolt | 10 bolt | 10 bolt |
| 37' | 37′ | 37' |
| Optional | Optional | Optional |
| Optional | Standard | Standard |
| 60" | 60" | 60" |
| | 500 SS 500 bu. 5,980 lbs. 106" 15'5" 9'6" 3 1/2" 10 bolt 37' Optional Optional | 500 SS 650 SS 500 bu. 650 bu. 5,980 lbs. 6,700 lbs. 106" 108" 15'5" 17'8" 9'6" 10'2" 3 1/2" 3 1/2" 10 bolt 10 bolt 37' 37' Optional Optional Optional Standard |

^{*} Bushel capacity measured with #2 corn at 15% moisture content (56 lb. test weight)





HEAVY DUTY HEAD TRANSPORT



FEATURING DEMCO'S

a smooth ride

EXCLUSIVE EZ LATCH COUPLER *Standard on Heavy Duty Head Transports



DEMCO

NEW neck and fenders on Standard Head Transports and Heavy Duty Head **Transports**



Demco header transports have become the standard in the industry to help you transport your large, heavy, and expensive combine headers. Ranging from 20' up to 52', the standard tricycle front end and torsion axles offer straight and smooth towing. With the investment you have in today's equipment you can count on the Demco header transport with the original tricycle design to allow maneuverability and reliability second to none in the

There are many imitators to the tricycle design of header transports but the clear leader is Demco. Demco's unique design offers the quality and durability to withstand the heaviest of loads. Whether you are looking for a storage transport or a transport to travel across the country, Demco has your needs covered.





500 SS & 650 SS 750 SS

Heavy duty torsion bar suspension reduces wagon stress and improves ride and handling



REFLECTIVE DECALS - Safety First!



Two fully adjustable ratcheting straps for securing all brands of heads



Standard adjustable slider or draper brackets allow you to carry multiple heads on the same transport



The sealed LED lighting system enables safe towing day and night



ALL WHEEL STEER HEAD TRANSPORT Heavy duty articulating pivots add strength, durability and provide a short turning radius.

EXTENSIONS & TIP-UPS

Demco combine grain tank extensions and tip-ups are the best in the industry. Our high quality products will not only add to your combine's capacity, but also look great on the combine.

EXTENSIONS

We are proud to be the industry leading provider of grain tank extensions for combines. Demco grain tank extensions provide superior quality, fit, and finish.

TIP-UPS

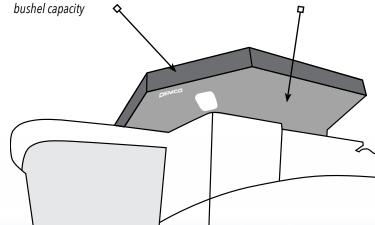
We offer an extensive array of Tip-Up kits for your combine. A Demco Tip-Up is an economic way to add capacity to your combine and improve your harvest efficiency.

Demco Grain Tank Tip-ups are vertical panels that add to either the

vertical panels that add to either the Demco Grain Tank Extension or to the factory OEM extension for added



clearance of the combine



Demco Tip-Up Kits for OEM (JD – CIH – CNH) power fold extensions will allow you to add capacity without hassle!



TIP-UPS FOR POWER

TIP-UPS FOR POWER FOLD OEM FACTORY EXTENSIONS

Demco's Tip-Up Kits will fold automatically with the OEM extension. Easy to install, durable, sturdy & built to last! Demco Tip-Up Kits for OEM power fold extensions will assist you every harvest season.

UNLOADING COMBINE

AUGER EXTENDERS™



Since 1996, Demco Manufacturing has distributed this Stewart Steel product through our dealership network. Quality engineered and built to provide years of service, extenders offer the ability to extend the unloading auger to allow for greater clearance between the header and cart.

This product is designed to fit a wide variety of combine models, and is available through Demco Manufacturing.

The "Extender" is a Trade Mark of Stewart Steel Inc. and is manufactured in Canada by Stewart Steel Inc.





GRAIN TANK EXTENSION
Replaces the factory grain tank
extension



XL GRAIN TANK EXTENSION High capacity to increase harvest efficiency



MANUAL FOLD GRAIN TANK TIP-UPS Adds capacity to the factory

manual fold extension

de variety of Easy outer end installation

Narrowing spout for strong grain stream

More clearance between combine and cart

Available For: John Deere, Case, New Holland, Massey, Cat & Gleaner



Doing our Best to Provide You the Best! Located in Boyden and Spencer, Iowa, we know farming. Many of our employees also farm. It is this knowledge and experience that helps us understand that we need to listen to farmers to know what is needed to help them get the job done. All of our products – sprayers, saddle tanks, grain carts, wagons, head transports, and combine tank extensions – have been developed with customer feedback.



The information contained herein is general in nature and is not intended for specific application purposes. Demco Manufacturing reserves the right to make changes in specifications or products at any time without notice or obligation. Products pictured in this brochure may feature optional equipment.



Doing Our Best to Provide You the Best

4010 320th Street • Boyden, Iowa 51234 1.800.543.3626 www.demco-products.com