Technical sheet:

MRT 3570 ES

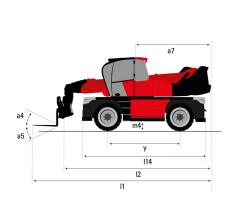
VISION +

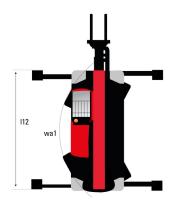


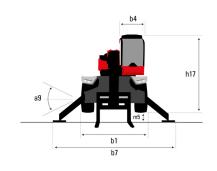


	MRT 3570 ES Created on October 8, 2022 at 12:15:12 p.m
Capacities	Metric
Max. capacity	7000 kg
Max. lifting height	34.70 m
Max. outreach	28 m
Weight and dimensions	20111
Overall width	b1 2.50 m
Overall height	h17 3.26 m
Overall cab width	b4 0.96 m
Ground clearance	m4 0.39 m
Wheelbase	y 3.75 m
Frame levelling longitudinal +/-	3 °
Tilt-up angle	a4 13 °
Tilt-down angle	a5 108 °
Furret rotation	360°
Overall weight	24000 kg
Forks length / width / section	I / e / s 1200 mm x 125 mm x 60 mm
Wheels The Control of	
Standard tyres	17,5_R25
Drive wheels (front / rear)	2/2
Steering mode	2 wheel steer, 4 wheel steer, Crab mode
Stabilisers	2 mice steely state mode
Stabs Type	Telescopic Triplex
Controls with stabs	Stabs Commands Individual or Simultaneous
	Stabs Commanus mulviodal of Simordalleous
ingine	
ingine brand	Yanmar
ingine norm	Stage V / Tier 4
ingine model	4TN107FTT-6SMU2
C. Engine power rating / Power (kW)	157.34 kW / 155 kW
Max. torque / Engine rotation (min)	805 Nm @ 1500 rpm
Number of cylinders - Capacity of cylinders	4 - 4567 cm³
Engine cooling system	Water cooled
Number of batteries / Battery / Batteries capacity	2 x 12 V / 120 Ah
Battery starting current	(EN)850 A
Fransmission	
Fransmission type	Hydrostatic with CVT
Gearbox	Speedshift
Max. travel speed	40 km/h
Drawbar pull (Laden)	9300 daN
Parking brake	Automatic negative parking brake
Service brake	Oil-immersed multi-discs braking on front & rear
Performances	on mineracu mutu diaca biaking on mont a ica
	29 % / 38.70 %
Gradeability (laden / unladen)	29 % / 38.70 %
lydraulics	WALL BUT
Hydraulic pump type	Variable displacement pump
lydraulic flow	185 I/min
Hydraulic Pressure	350 bar
Fank capacities	
ingine oil	13 I
lydraulic oil	300 l
uel tank	320
tiesel Exhaust fluid (AdBlue® type)	241
loise and vibration	
loise at driving position (LpA)	68 dB
nvironmental noise (LwA)	109 dB
	< 2.50 m/s ²
	< 2.30 III/S*
Miscellaneous	
Miscellaneous Steering wheels (front / rear)	2/2
Vibration to whole hand/arm Miscellaneous Steering wheels (front / rear) Controls Safety cab homologation	2 / 2 2 Joysticks Cabin ROPS - FOPS Level 2

MRT 3570 ES - Dimensional drawing





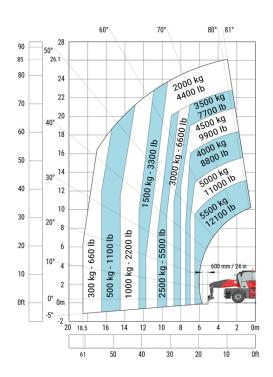


Other data	
Overall length (with forks)	
Length to face of forks	
Length of frame	
Wheelbase	
Ground clearance	
Counterweight offset (turret at 90°)	
Tilt-up angle	
Tilt-down angle	
Overall length at stabilisers	
External turning radius (over tyres)	
Overall width	
Overall width with stabilisers extended	
Overall cab width	
Overall height	
Frame levelling corrector	
Ground clearance under front tires on stabilizers	

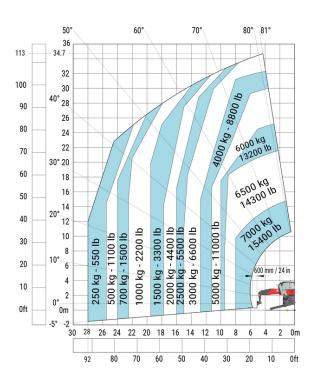
	Metric
l1	10.06 m
12	8.86 m
l14	6.80 m
у	3.75 m
m4	0.39 m
a7	3.75 m
a4	13 °
a5	108 °
l12	6.50 m
Wa1	5.16 m
b1	2.50 m
b7	7.42 m
b4	0.96 m
h17	3.26 m
a9	+/- 8 °
m5	0.45 m

MRT 3570 ES - Load chart

Machine on tyres with forks Metric

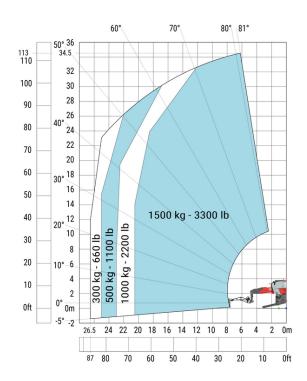


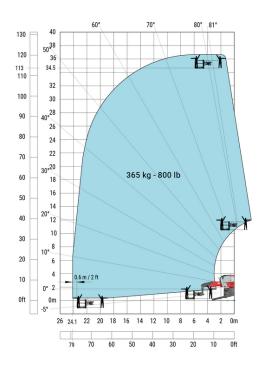
Machine on lowered stabilisers with forks Metric



Machine on lowered stabilisers with 1500 kg jib Metric

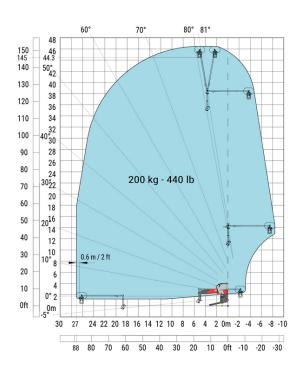
Machine on lowered stabilisers with 365 kg platform Metric

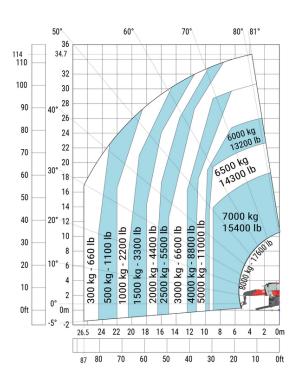




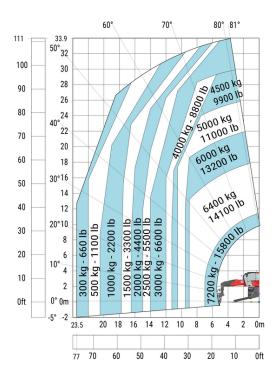
Machine on lowered stabilisers with 3D positive Metric

Machine on lowered stabilisers with hook 9000 kg (Metric)





Machine on lowered stabilizers with winch 7200 kg (metric)







Head Office

B.P. 249 - 430 rue de l'Aubinière 44150 Ancenis Cedex - France Tel: +33 (0)2 40 09 10 11 - Fax: +33 (0)2 40 09 10 97 www.manitou.com



This publication provides a description of the configuration versions and options for Manitou products, which may differ for equipment. The equipment presented in this brochure may be part of a series, as an option, or it may not be available, depending on the versions. Manitou reserves the right, at any time and without notice, to amend the specifications described and represented. The specifications provided do not bind the manufacturer. For more details, please contact your Manitou agent. This is not a contractually binding document. The presentation of the products is not contractually binding. List of specifications non-exhaustive. The logos as well as the visual identity of the company are owned by Manitou and cannot be used without authorisation. All rights reserved. The photos and diagrams contained in this brochure are only provided for consultation and information purposes.

MANITOU BF SA - Limited company with board of directors - Share capital: 39,668,399 euros - 857 802 508 RCS Nantes