

E/EH SERIES DUMP PUMPS

FOR DECADES, THE MUNCIE E SERIES DUMP
PUMP DESIGN HAS BEEN THE STANDARD FOUND AS
ORIGINAL EQUIPMENT ON NEARLY ALL DUMP BODIES
AND END DUMP TRAILERS. THE DUMP PUMP, OR PUMP
AND VALVE COMBINATION, HAS SUCCESSFULLY PROVIDED
HYDRAULIC POWER FOR DUMP TRUCKS AND TRAILER
DUMPS IN EVERY CONCEIVABLE APPLICATION.

THE EH SERIES PUMP HAS BEEN DESIGNED WITH MANY ENHANCED CAPABILITIES: LARGER INLET TO PROTECT THE PUMP AGAINST CAVITATION, LARGER RETURN PORT AND INTERNAL CORING PASSAGES TO REDUCE BACK PRESSURE IN 3-LINE INSTALLATIONS WHICH PROVIDES BETTER CYCLE TIME AND BETTER BEARING LIFE. IF YOU REQUIRE

INCREASED FLOW RATES TO POWER LARGER EQUIPMENT WITH LARGER CYLINDERS, THEN THE EH SERIES HAS THE PROPER SIZE PUMP FOR YOU. ALL OF THESE FEATURES MAKE IT THE DUMP PUMP TO USE FOR THE 21ST CENTURY.


WHETHER IT'S FOR NEW EQUIPMENT OR TO GIVE NEW LIFE TO EXISTING EQUIPMENT, THE MUNCIE E/EH SERIES PUMPS WILL PROVIDE THE SOLID PERFORMANCE AND HYDRAULIC RELIABILITY NEEDED FOR YOUR FLEET.

WHY USE A 3-LINE DUMP SYSTEM?

Many dump bodies function quite adequately with a 2-line design. However, a 3-line system includes a separate line to return hydraulic oil from the cylinder directly to the reservoir instead of passing over the pump relief.

THE SEPARATE LINE IS RECOMMENDED WHEN USED FOR ROAD BUILDING OR STOCKPIL-ING MATERIAL BECAUSE THE 3-LINE PUMP ALLOWS FASTER DOWN CYCLES, PROVIDES AN EASIER METHOD OF FILTERING THE HYDRAULIC OIL, AND ULTIMATELY RUNS COOL-ER.

In addition to your choice of sizes, there are shift options and a choice between remote mount or direct mount to the PTO drive.



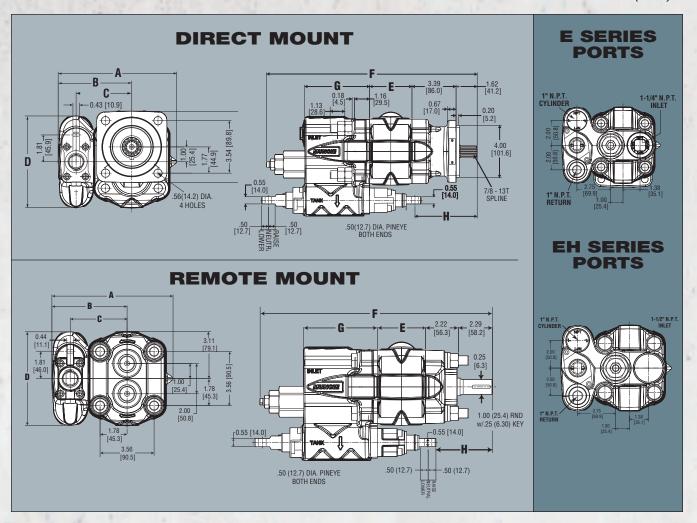
DIRECT MOUNT



REMOTE MOUNT



E/EH SERIES MOUNTING DIMENSIONS IN INCHES (MM)



DIRECT MOUNT DIMENSIONS									
SERIES/MODEL GPM (LITERS)	. DIM A IN (MM)	DIM B IN (MM)	DIM C IN (MM)	DIM D IN (MM)	DIM E IN (MM)	DIM F IN (MM)	DIM G IN (MM)	DIM H IN (MM)	
E /23 (87)	7.97 (202.4)	5.00 (127.0)	3.75 (95.3)	6.25 (158.8)	2.75 (69.9)	15.62 (396.7)	4.97 (126.2)	4.31 (109.5)	
E /27 (102)	7.97 (202.4)	5.00 (127.0)	3.75 (95.3)	6.25 (158.8)	3.25 (82.6)	16.12 (409.4)	4.97 (126.2)	4.81 (122.2)	
EH/23 (87)	8.34 (211.8)	5.38 (136.7)	3.95 (100.3)	6.69 (169.9)	2.75 (69.9)	15.64 (397.3)	5.41 (137.4)	3.81 (96.7)	
EH/27 (102)	8.34 (211.8)	5.38 (136.7)	3.95 (100.3)	6.69 (169.9)	3.25 (82.6)	16.14 (409.9)	5.41 (137.4)	4.31 (109.5)	

REMOTE MOUNT DIMENSIONS									
SERIES/MODEL GPM (LITERS)	. DIM A IN (MM)	DIM B IN (MM)	DIM C IN (MM)	DIM D IN (MM)	DIM E IN (MM)	DIM F IN (MM)	DIM G IN (MM)	DIM H IN (MM)	
E /23 (87)	7.97 (202.4)	5.00 (127.0)	3.75 (95.3)	6.25 (158.8)	2.75 (69.9)	15.12 (384.0)	4.97 (126.2)	3.81 (96.7)	
E /27 (102)	7.97 (202.4)	5.00 (127.0)	3.75 (95.3)	6.25 (158.8)	3.25 (82.6)	15.62 (396.7)	4.97 (126.2)	4.31 (109.5)	
EH/23 (87)	8.34 (211.8)	5.38 (136.7)	3.95 (100.3)	6.69 (169.9)	2.75 (69.9)	15.00 (381.0)	5.41 (137.4)	3.31 (84.1)	
EH/27 (102)	8.34 (211.8)	5.38 (136.7)	3.95 (100.3)	6.69 (169.9)	3.25 (82.6)	15.63 (397.0)	5.41 (137.4)	3.81 (96.7)	

E/EH SERIES PUMP SPECIFICATIONS

PUMP SPECIFICATIONS								
SERIES/MODEL GPM (LITERS)	DISPLACEMENT CUBIC IN (CC)	WT.** LBS (KG)	MAX* RPM	MIN* RPM	MAX* PRES PSI (BAR)	INLET N.P.T. PORT	CYLINDER N.P.T. PORT	RETURN N.P.T. PORT
E /23 (87)	5.20 (85.23)	67 (30.4)	2500	800	2500 (173)	1-1/4	1	1
E /27 (102)	6.37 (104.40)	69 (31.3)	2500	800	2500 (173)	1-1/4	1	1
EH/23 (87)	4.95 (81.13)	68 (30.8)	2500	800	2500 (173)	1-1/2	1	1-1/4
EH/27 (102)	6.60 (106.00)	70 (31.7)	2500	800	2500 (173)	1-1/2	1	1-1/4

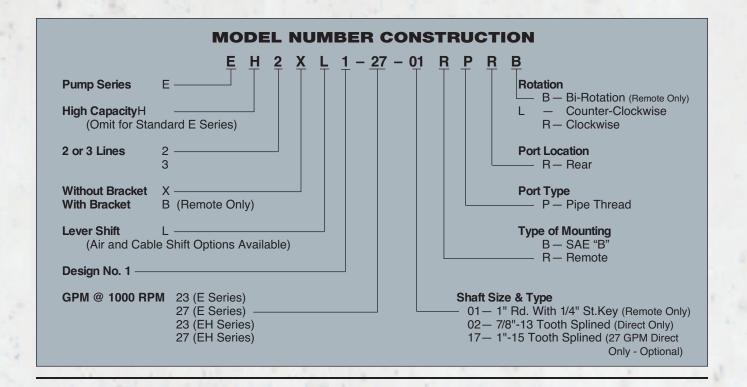
^{*} Intermittent duty cycles only. Not recommended for ejector, conveyor, or moving floor type equipment.

^{**} Weights listed are for remote mount pumps without brackets. For direct mount pumps add 2 lbs. (0.9 kg).

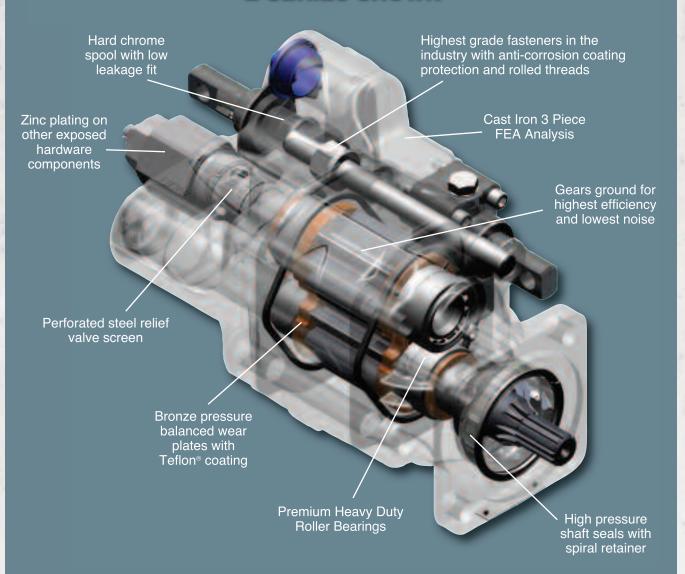
PUMP OPTIONS										
TO CABLE* (DIRECT MT)										
_/EHK-DR**										
_/EHK-DR**										
* Kit includes attaching bolts. Kit does not include any consoles, cables, or air valves to make kit shift. Contact Muncie for complete console accessories.										
** EHK-DL is for counter-clockwise rotation, and EHK-DR is for clockwise rotation.										
- ETHY DE IO IO COUNCY GLOCKWIGO TOLOLIOTI, AND ETHY DITTO IO GLOCKWIGO TOLOLIOTI.										
** EHK-DL is for counter-clockwise rotation, and EHK-DR is for clockwise rotation.										

NOTES:

- Maximum oil temperature is 200°F (93.5°C).
- Never use Teflon tape on pipe ports.
- Relief valve preset at 2000 psi (138 Bar)
- Maximum inlet vacuum is 5 inches Hg (.17 Bar).
- Third line (Return) must be below oil level at all times.
- Always use suction hose (SAE-100R4) on pump inlet.




PUMP FEATURES AND CONSTRUCTION E SERIES SHOWN



23 & 27 GPM SIZES • STANDARD AND HIGH FLOW "H" VERSIONS • PRESSURES TO 2500 PSI

- PTO DIRECT MOUNT OR TWIN SHAFT REMOTE
 PORT I.D. CAP PLUGS AND CASTING STAMP
 - OPTIONAL AIR OR CABLE SHIFTING INTERCHANGES WITH PARKER, PERMCO, & OTHERS
 - INTEGRAL VALVE FOR 2 OR 3 LINE SYSTEM BUILT IN RELIEF VALVE WITH LOAD CHECK
- LONG ASSEMBLY STUDS FOR SUPPORT BRACKETS ANTI PULL OUT SAFETY CAP
 SPEEDS TO 2500 RPM
 - * INTERMITTENT DUTY CYCLES ONLY. NOT RECOMMENDED FOR EJECTOR, CONVEYOR, OR MOVING FLOOR TYPE EQUIPMENT.



ONE YEAR PUMP WARRANTY

(3 YEAR WARRANTY OPTIONAL)

THE MUNCIE CAST IRON/ROLLER BEARING PUMP RED E/EH SERIES IS WARRANTED AGAINST ANY DEFECT IN MATERIAL AND WORKMANSHIP WHICH EXISTED AT THE TIME OF SALE BY MUNCIE, ACCORDING TO THE FOLLOWING PROVISIONS, SUBJECT TO THE REQUIREMENTS THAT THE PUMP MUST BE USED ONLY IN ACCORDANCE WITH CATALOGUE AND PACKAGE INSTRUCTIONS, AND THE WARRANTY CARD MUST BE FILLED OUT AND RETURNED TO MUNCIE WITHIN TEN DAYS AFTER THE PUMP IS INSTALLED.

THE PUMP IS WARRANTED FOR A PERIOD OF ONE YEAR FROM DATE OF INSTALLATION.

IF DURING THE WARRANTY PERIOD THE PUMP FAILS TO OPERATE TO MUNCIE'S SPECIFICATIONS DUE TO A DEFECT IN ANY PART IN MATERIAL OR WORKMANSHIP THAT EXISTED AT THE TIME OF SALE BY MUNCIE, THE DEFECTIVE PART WILL BE REPAIRED OR REPLACED, AT MUNCIE'S ELECTION, AT NO CHARGE, IF THE DEFECTIVE PART IS RETURNED TO MUNCIE WITH TRANSPORTATION PREPAID.

THREE YEAR WARRANTY. BOTH THE MUNCIE E/EH SERIES DUMP PUMP AND CS/TG SERIES PTOS ARE WARRANTED FOR A FULL THREE YEARS WHEN COMBINED WITH THE COMPLETE MUNCIE TRACTOR WETLINE KIT WITH POLYETHYLENE HYDRAULIC RESERVOIR AND HOSES. ALL ADDITIONAL WARRANTY DETAILS DESCRIBED FOR THE POLYETHYLENE HYDRAULIC OIL RESERVOIR APPLIES.

Warning. The above warranty shall terminate if any alterations or repairs are made to the Pump other than at a Service Center owned by Muncie, or if the Pump is used upon any equipment other than the equipment upon which it is first installed.

As to any Cast Iron/Roller Bearing Pump Red E/EH Series which is rebuilt and retested at a Service Center owned by Muncie, the period of the above warranty is extended for a period of one additional year from the retest date.

THE FOREGOING WARRANTIES ARE IN LIEU OF ALL OTHER OBLIGATIONS AND LIABILITIES, INCLUDING NEGLIGENCE AND ALL WARRANTIES OF MERCHANTABILITY AND SUITABILITY, EXPRESSED OR IMPLIED AND STATE MUNCIE'S ENTIRE AND EXCLUSIVE LIABILITY AND BUYER'S EXCLUSIVE REMEDY FOR ANY CLAIM OF DAMAGES IN CONNECTION WITH THE SALE, REPAIR OR REPLACEMENT OF THE ABOVE GOODS, THEIR DESIGN, INSTALLATION OR OPERATION. MUNCIE WILL IN NO EVENT BE LIABLE FOR ANY DIRECT, INDIRECT, SPECIAL, INCIDENTAL OR CONSEQUENTIAL DAMAGES WHATSOEVER, AND OUR LIABILITY UNDER NO CIRCUMSTANCES WILL EXCEED THE CONTRACT PRICE FOR THE GOODS FOR WHICH LIABILITY IS CLAIMED.

Distributed By:





Muncie Power Products, Inc. 2008



