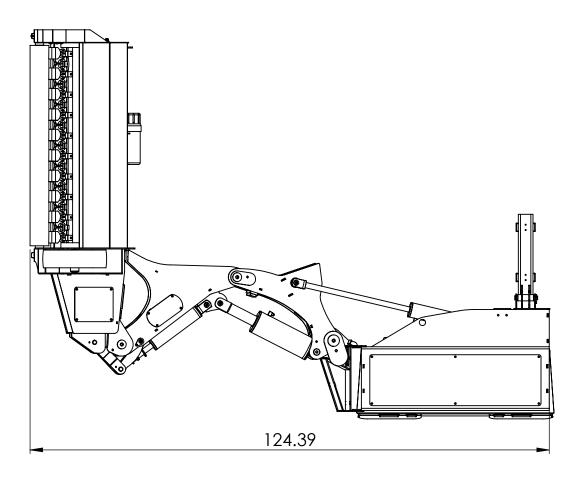
SWF560-Max working length in vertical position



PROPRIETARY AND CONFIDENTIAL WRITTEN PERMISSION OF BAUMALIGHT

IS PROHIBITED.

THE INFORMATION CONTAINED IN THIS
DRAWING IS THE SOLE PROPERTY OF
BAUMALIGHT. ANY REPRODUCTION IN
PART OR AS A WHOLEWITHOUT THE
WRITTEN PERMISSION OF BAUMALIGHT

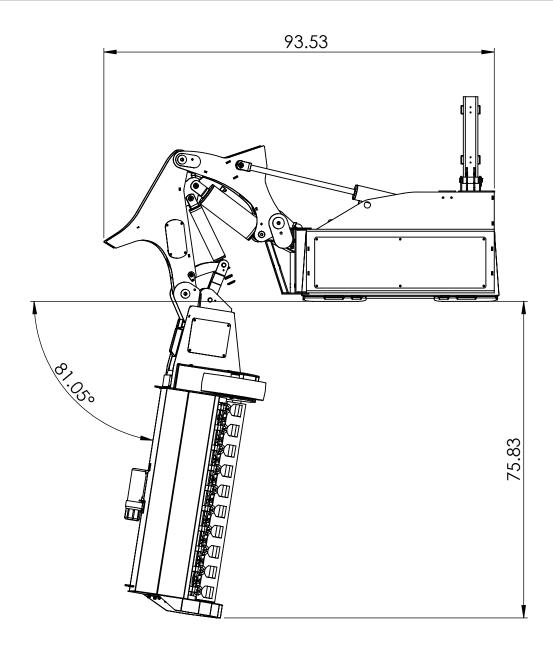
MORE THE PERMISSION OF BAUMALIGHT

Weight
Ibs.

13-04-2018 SCALE: 1:23 SHEET 1 OF 12 DO NOT SCALE DRAWING

DWG. NO. **SWF560** **REV**

SWF560-Max down



PROPRIETARY AND CONFIDENTIAL

WRITTEN PERMISSION OF BAUMALIGHT IS PROHIBITED.



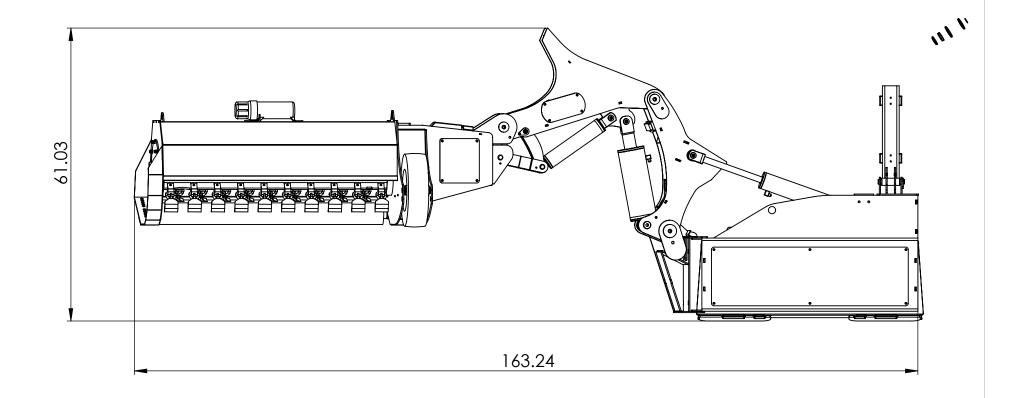
SWF560 SkidWing

13-04-2018 SCALE: 1:23 SHEET 2 OF 12 DO NOT SCALE DRAWING

DATE

DWG. NO. **SWF560** **REV**

SWF560-Max height above the side of the hedge



PROPRIETARY AND CONFIDENTIAL THE INFORMATION CONTAINED IN THIS DRAWING IS THE SOLE PROPERTY OF BAUMALIGHT. ANY REPRODUCTION IN PART OR AS A WHOLEWITHOUT THE WRITTEN PERMISSION OF BAUMALIGHT IS PROHIBITED.

. 7	BAU	MA	LIC	HT

Description		SWF560 Sk	idWing	
Weight	DATE			
lbs.		13-04-2018	DWG. NO.	

SHEET 3 OF 12

SCALE: 1:20

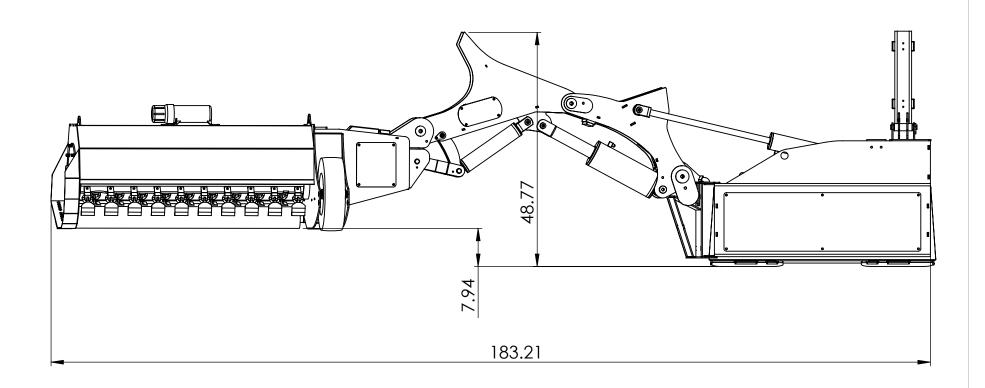
REV

SWF560

4 3 2

DO NOT SCALE DRAWING

SWF560-Max reach in horizontal position



PROPRIETARY AND CONFIDENTIAL

WRITTEN PERMISSION OF BAUMALIGHT IS PROHIBITED.

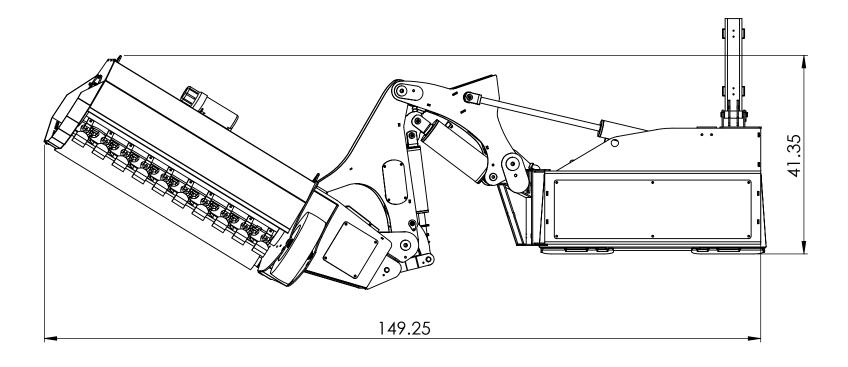


13-04-2018 SCALE: 1:20 SHEET 4 OF 12 DO NOT SCALE DRAWING

DWG. NO. **SWF560** **REV**

SWF560-Folded up-in for travel 74.72 PROPRIETARY AND CONFIDENTIAL SWF560 SkidWing THE INFORMATION CONTAINED IN THIS DRAWING IS THE SOLE PROPERTY OF BAUMALIGHT. ANY REPRODUCTION IN PART OR AS A WHOLEWITHOUT THE WRITTEN PERMISSION OF BAUMALIGHT. Description 13-04-2018 DWG. NO. **REV** WRITTEN PERMISSION OF BAUMALIGHT IS PROHIBITED. **SWF560** SCALE: 1:20 SHEET 5 OF 12 DO NOT SCALE DRAWING

SWF560-Max down tilted up



PROPRIETARY AND CONFIDENTIAL

WRITTEN PERMISSION OF BAUMALIGHT IS PROHIBITED.

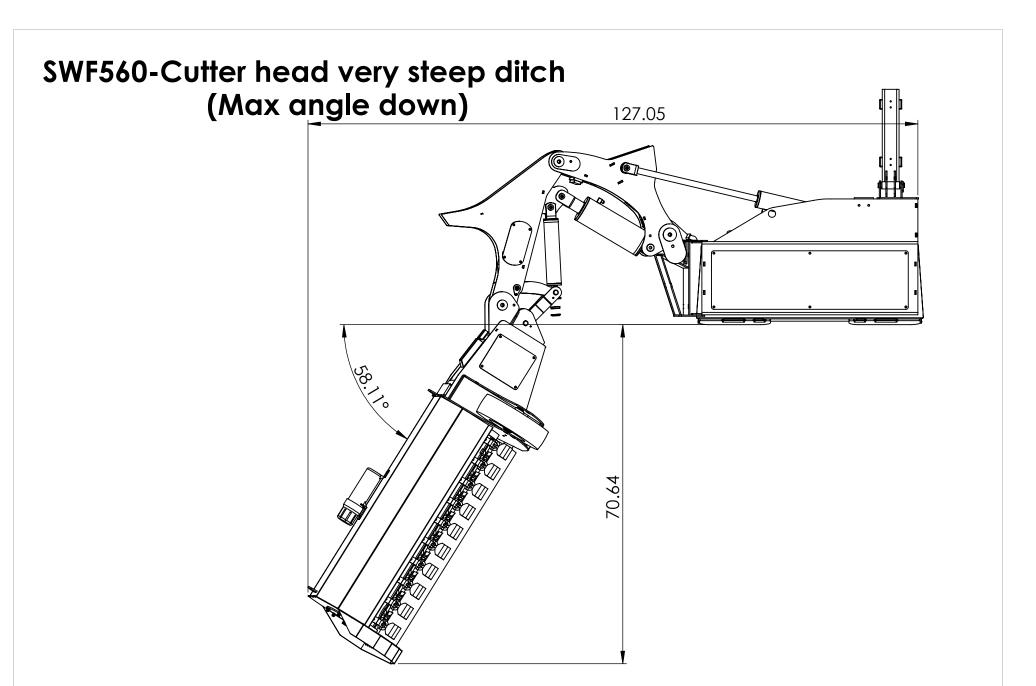


Description	SWF560 SkidWing

13-04-2018 SCALE: 1:20 SHEET 6 OF 12 DO NOT SCALE DRAWING

DWG. NO. **SWF560**

REV



PROPRIETARY AND CONFIDENTIAL

THE INFORMATION CONTAINED IN THIS DRAWING IS THE SOLE PROPERTY OF BAUMALIGHT. ANY REPRODUCTION IN PART OR AS A WHOLEWITHOUT THE WRITTEN PERMISSION OF BAUMALIGHT IS PROHIBITED.

S N T	BAUMALIGHT	ı

Descripti	on	SWF560	SkidWing
- 000 iip ii	011	0111000	

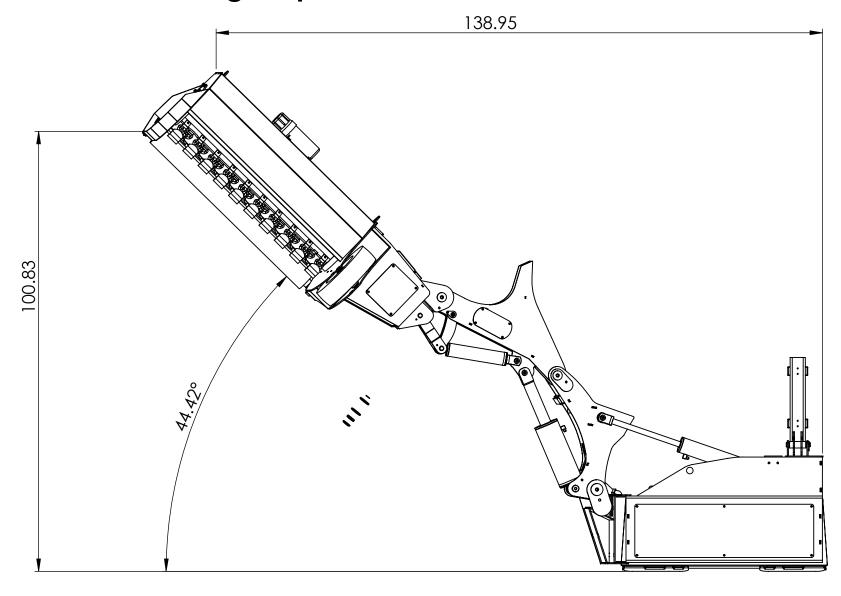
| DATE | DATE | DATE | DO NOT SCALE DRAWING | SCALE: 1:20 | SHEET 7 OF 12 |

DWG. NO. **SWF560**

REV A

4 3 2

SWF560-Max angle up.



PROPRIETARY AND CONFIDENTIAL

THE INFORMATION CONTAINED IN THIS DRAWING IS THE SOLE PROPERTY OF BAUMALIGHT. ANY REPRODUCTION IN PART OR AS A WHOLEWITHOUT THE WRITTEN PERMISSION OF BAUMALIGHT IS PROHIBITED.

S N T	BAUMA <mark>L</mark>	SHI M	ŀ

Description	SWF560 SkidWing
-------------	-----------------

| DATE | DATE | DATE | DO NOT SCALE DRAWING | SCALE: 1:20 | SHEET 8 OF 12 |

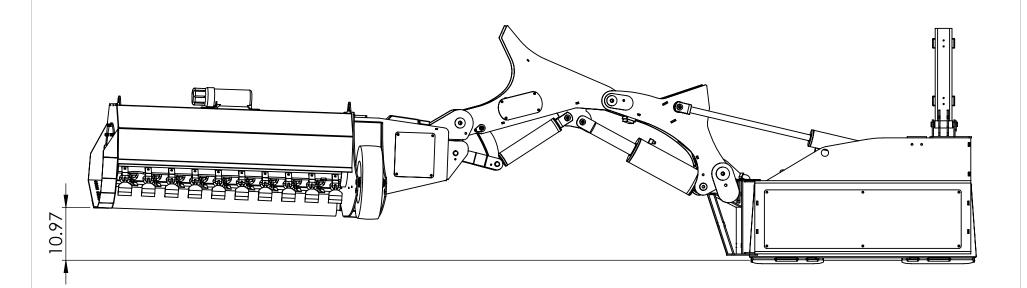
DWG. NO. **SWF560**

F560 REV

4 3 2

SWF560-Bottom of a Ditch





PROPRIETARY AND CONFIDENTIAL

THE INFORMATION CONTAINED IN THIS DRAWING IS THE SOLE PROPERTY OF BAUMALIGHT. ANY REPRODUCTION IN PART OR AS A WHOLEWITHOUT THE WRITTEN PERMISSION OF BAUMALIGHT IS PROHIBITED.



SWF560 SkidWing

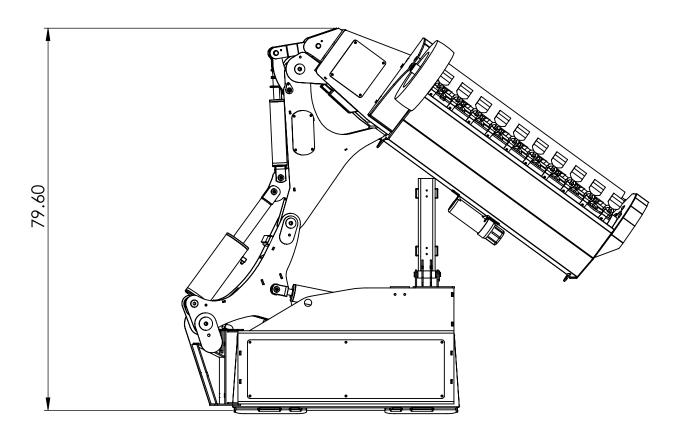
| D | D | NOT SCALE DRAWING | SCALE: 1:20 | SHEET 9 OF 12

DWG. NO.

SWF560

REV

SWF560-Outside two cylinders are extended



PROPRIETARY AND CONFIDENTIAL

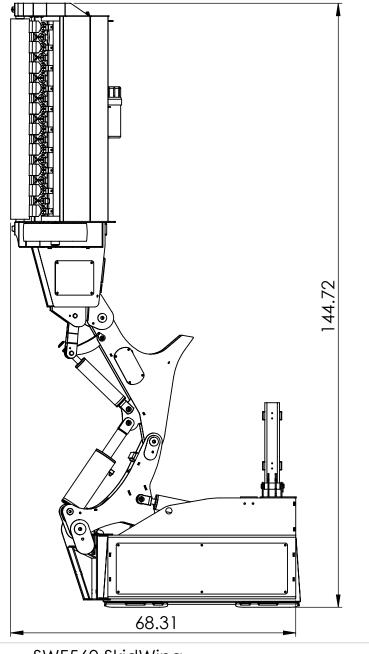
WRITTEN PERMISSION OF BAUMALIGHT IS PROHIBITED.



13-04-2018 SCALE: 1:20 SHEET 10 OF 12 DO NOT SCALE DRAWING

DWG. NO. **SWF560** **REV**

SWF560-A trimming high vertical hedg



PROPRIETARY AND CONFIDENTIAL

WRITTEN PERMISSION OF BAUMALIGHT IS PROHIBITED.



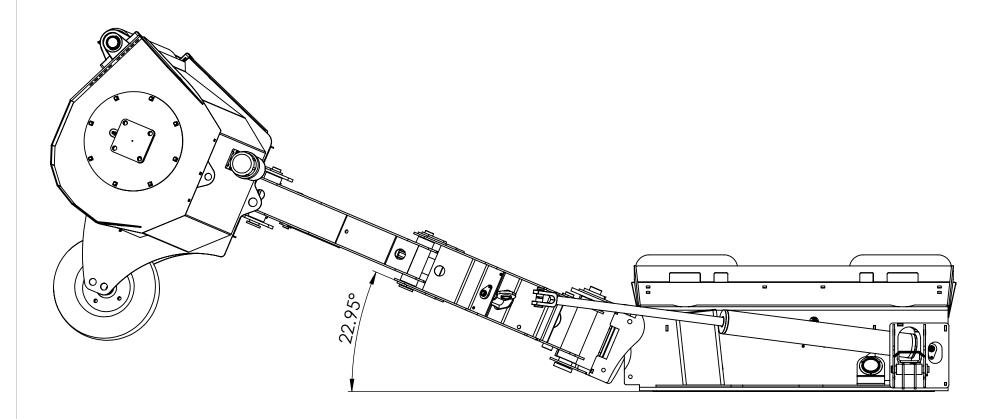
SWF560 SkidWing Description

DATE 13-04-2018 SCALE: 1:23 SHEET 11 OF 12 DO NOT SCALE DRAWING

DWG. NO. **SWF560**

REV

SWF560-Break Away



PROPRIETARY AND CONFIDENTIAL

WRITTEN PERMISSION OF BAUMALIGHT IS PROHIBITED.



escription	SWF560 SkidWing
------------	-----------------

13-04-2018 SCALE: 1:20 SHEET 12 OF 12 DO NOT SCALE DRAWING

DWG. NO. **SWF560** **REV**