

ROADRUNNER ROADRUNNER



TRACTOR GRADER										
	ВН		BJ		СН			CJ		
Blade Width	7′	8′	7′	8′	6′	7′	8′	6′	7′	8′
Weight (lbs)	1,435	1,560	1,375	1,500	1,150	1,250	1,350	1,115	1,200	1,285
Width	7′ 4″	8′ 4″	7′ 4″	8′ 4″	6′ 4″	7′ 4″	8′ 4″	7′ 4″	7′ 4″	8′ 4″
Length	6′	6′	6′	6′	5′ 6″	5′ 6″	5′ 6″	5′ 6″	5′ 6″	5′ 6″
Height	20"	20"	20"	20"	17"	17"	17"	17"	17"	17"
Attaches to Category I, 3-point hitch						x			X	
Attaches to Category II, 3-point hitch	х		x		x			x		
Hydraulic depth adjustment		x				x				
Manual depth adjustment			;	X					х	
Roller option available		X		X		X			ж	
Available as a combination 3-point/skid-steer unit						X			x	
Dual hydraulic cylinders for depth adjustment available						X				

SKID-STEER GRADER									
	СН			CJ			E		
Blade Width	6′	7′	8′	6′	7′	8′	6′	7′	8′
Weight (lbs)	1,150	1,250	1,350	1,115	1,200	1,285	740	825	910
Width	6′ 4″	7′ 4″	8′ 4″	6′ 4″	7′ 4″	8′ 4″	6′ 4″	7'4"	8′ 4″
Length	5′ 6″	5′ 6″	5′ 6″	5′ 6″	5′ 6″	5′ 6″	5′	5′	5′
Height	17"	17"	17"	17"	17"	17"	20"	20"	20"
Attaches to Category I, 3-point hitch									
Attaches to Category II, 3-point hitch									
Hydraulic depth adjustment		х							
Manual depth adjustment					Х			х	
Roller option available									
Available as a combination 3-point/ skid-steer unit		x			x			x	
Dual hydraulic cylinders for depth adjustment available		X							

CUSTOM						
В						
8′	10′					
2,220	2,410					
8′ 4″	10′ 4″					
6′	6′					
20"	20"					
x						
x						
x						
x						
<u> </u>						

TRACTOR GRADING BLADE

Ideal for gravel jobs such as grading/crowning driveways and maintaining roads.

- Dual blade configuration with dual 5/8" bolt-on standard motor grader edges
- Side panels with replaceable skid bars made from hardened AR plate
- Fully adjustable grading height, independent on each side
- Optional serrated edges, perfect for breaking up hard-packed materials

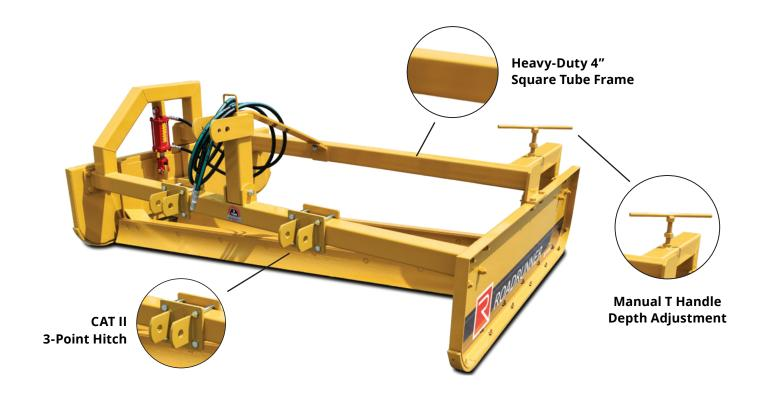


BH TRACTOR GRADER WITH ROLLER OPTION



CH TRACTOR GRADER

BH TRACTOR GRADER





SKID-STEER GRADER

Perfect for spreading stone, backfilling, fine-grading landscape jobs, and maintaining driveways.


- Universal mounting plate
- Dual blade configuration with dual 5/8" bolt-on standard motor grader edges
- Side panels with replaceable skid bars made from hardened AR plate
- 3" crossmembers bolted to side panels with high-grade bolts



CH SKID-STEER GRADER WITH DUAL HYDRAULIC & ELECTRONIC CONTROLS




CH SKID-STEER GRADER WITH OPTIONAL WHEEL KIT



E SERIES GRADER

Based on our popular C series grader. **Available in three point or skid steer.**



B SERIES GRADER

Customizable to mount onto any wheel loader. Available in widths up to 10' wide, with hydraulic or manual depth adjustment. Extra braces to reinforce loader mount.







WHY CHOOSE ROADRUNER?

As a small, family-owned business, Roadrunner is committed to offering well-built solutions that save you both time and money. We provide the personal, one-on-one customer service you deserve before, during, and after the sale to ensure your satisfaction. Our products are 100% American made, and we stand behind them with a three-year manufacturer's warranty.

