HYDRAULIC SPECIFICATIONS-BASIC HYDRAULIC CONTROL-TRUCK WET KIT PROVIDED BY CUSTOMER

25 GPM MAX @ 1,500 TRUCK ENGINE RPM, (FLOW GREATER THAN 25 GPM WILL REQUIRE A PRIORITY FLOW CONTROL VALVE INSTALLED)

3000 PSI PEAK PRESSURE W/RELIEF VALVE INSTALLED & SET AT 3000 PSI

35-40 GALLON RESERVOIR FILLED W/30 GALLONS OF HYDRAULIC OIL

¾" HOSES REQUIRED WITH ¾" NPT MALE SWIVEL ENDS FOR FRONT & REAR HYDRAULIC HOOK UP

Select truck with axle, frame and horsepower configurations that match box capacities. Always follow Federal, State and local laws for lighting, weight and operation. Be sure box is located on the truck to provide safe weight distribution on the truck.

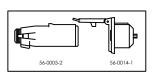
| REVISIONS | | | | | | | |
|-----------|----------------|--------|----------|--|--|--|--|
| REV. | DESCRIPTION | DATE | APPROVED | | | | |
| Α | UPDATED B SIZE | 1/2/19 | PLF | | | | |

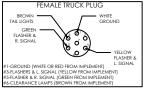
LIGHTING SPECIFICATIONS

HIGHWAY LIGHT PACKAGE RECOMMENDED FOR ON ROAD TRANSPORT

CUSTOMER TO SUPPLY A 7-PIN MALE & FEMALE PLUG OFF OF THE REAR OF THE CAB FOR LIGHT HOOK UP TO IMPLEMENT, LOCATED CENTRALLY BEHIND THE CAB. ORDER PART #56-0005-2 & 56-0014-1 FROM MEYER

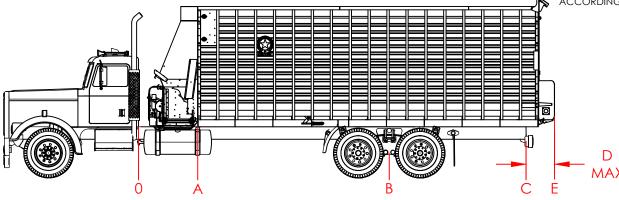
MANUFACTURING CORPORATION.





TAIL LIGHT CONVERTER

DEPENDING ON MAKE AND MODEL OF TRUCK IT MAY BE NECESSARY TO INSTALL A LIGHT CONVERTER, MEYER #56-0028. CONVERTER ALLOWS SIGNAL LIGHTS AND BRAKE LIGHTS TO OPERATE ACCORDING TO DOT LIGHTING REGULATIONS.



BASIC HYDRAULIC CONTROL

| SIZE | Α | В | С | D | Е |
|---------------------|-----|------|--------|-----|--------|
| RT216/RT516/RT616 | 50" | 158" | 231.5" | 24" | 255.5" |
| RT218/RT518/RT618 | 50" | 170" | 255.5" | 24" | 279.5" |
| RT/RTX220 RT/RTX620 | 50" | 182" | 279.5" | 24" | 303.5" |
| RT/RTX222 RT/RTX622 | 50" | 194" | 303.5" | 24" | 327.5" |
| RTX224 RTX624 | 50" | 206" | 327.5" | 24" | 351.5" |
| RTX226 RTX626 | 50" | 218" | 351.5" | 24" | 375.5" |

SCALE EQUIPPED TRUCKS

Truck/Box combinations equipped with optional scale packages require additional truck frame strength due to concentrations of load. All scale equipped units require a double framed truck. Noncompliant frame specifications will void Meyer warranty for related damage.

| | NAME | DATE | MEYER MFG CORP. | | | | |
|---|--|-----------------------------------|---|-----------|----------------------------------|--------|------|
| DRAWN BY | JAA | 1/2/2019 | | IVIL | I LIX IVII G | JOINT. | ı |
| CHECKED | | | MATERI | MATERIAL: | | | |
| DIMEN FRA ANG TWO PL | HERWISE SPECTIONS ARE INTOLERANCES: CTIONAL ± 1/ ULAR: BEND ± .ACE DECIMALACE DECIMAL. | NCHES 32" 0.5° _ ± 0.02" | TITLE: RT RTX BASIC HYDRAULIC CONTROL TRUCK MOUNT SPECIFICATIONS | | | - | |
| PROPRIETARY AND CONFIDENTIAL THE INFORMATION CONTAINED IN THIS DRAWING IS THE SOLE PROPERTY OF MEYER MFG CORP. ANY REPRODUCTION IN PART OR AS A WHOLE WITHOUT THE | | | SIZE | | NO. BASIC TRUCK MC CATIONS | UNT | REV. |
| WRITTEN PERMISSION OF MEYER MFG CORP. IS PROHIBITED. | | SCALI | E: 1:1 | WT: XX.XX | SHEET | 1 OF 1 | |

HYDRAULIC SPECIFICATIONS-IN CAB CONTROL-TRUCK WET KIT PROVIDED BY CUSTOMER

25 GPM MAX @ 1,500 TRUCK ENGINE RPM, 25 GPM PRIORITY FLOW CONTROL REQUIRED OR SYSTEM DAMAGE WILL OCCUR

3000 PSI PEAK PRESSURE W/RELIEF VALVE INSTALLED & SET AT 3000 PSI 35-40 GALLON RESERVOIR FILLED W/30 GALLONS OF HYDRAULIC OIL

AN OIL COOLER IS REQUIRED RATED FOR A HEAT DISSIPATION OF 100K BTU/HR, COOLING FAN CONTINUOUS ON, 60-70 PSI BYPASS

 $\ensuremath{\mathcal{Y}}_{\!\!4}"$ Hoses required with $\ensuremath{\mathcal{Y}}_{\!\!4}"$ npt male swivel ends for front & rear hydraulic hook up

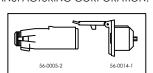
Select truck with axle, frame and horsepower configurations that match box capacities. Always follow Federal, State and local laws for lighting, weight and operation. Be sure box is located on the truck to provide safe weight distribution on the truck.

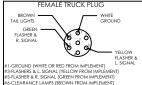
| REVISIONS | | | | | | | |
|-----------|-----------------|--------|----------|--|--|--|--|
| REV. | DESCRIPTION | DATE | APPROVED | | | | |
| Α | UPDATED B SIZES | 1/2/19 | PLF | | | | |

LIGHTING SPECIFICATIONS

HIGHWAY LIGHT PACKAGE RECOMMENDED FOR ON ROAD TRANSPORT

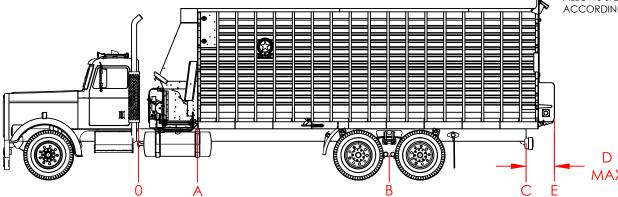
CUSTOMER TO SUPPLY A 7-PIN MALE & FEMALE PLUG OFF OF THE REAR OF THE CAB FOR LIGHT HOOK UP TO IMPLEMENT, LOCATED CENTRALLY BEHIND THE CAB. ORDER PART #56-0005-2 & 56-0014-1 FROM MEYER MANUFACTURING CORPORATION.





TAIL LIGHT CONVERTER

DEPENDING ON MAKE AND MODEL OF TRUCK IT MAY BE NECESSARY TO INSTALL A LIGHT CONVERTER, MEYER #56-0028. CONVERTER ALLOWS SIGNAL LIGHTS AND BRAKE LIGHTS TO OPERATE ACCORDING TO DOT LIGHTING REGULATIONS.



IN CAB CONTROL

| SIZE | Α | В | С | D | Е |
|---------------------|------|------|--------|-----|--------|
| RT216/RT616 | 50" | 158" | 231.5" | 24" | 255.5" |
| RT218/RT618 | 50'' | 170" | 255.5" | 24" | 279.5" |
| RT/RTX220 RT/RTX620 | 50'' | 182" | 279.5" | 24" | 303.5" |
| RT/RTX222 RT/RTX622 | 50'' | 194" | 303.5" | 24" | 327.5" |
| RTX224 RTX624 | 50'' | 206" | 327.5" | 24" | 351.5" |
| RTX226 RTX626 | 50'' | 218" | 351.5" | 24" | 375.5" |

SCALE EQUIPPED TRUCKS

Truck/Box combinations equipped with optional scale packages require additional truck frame strength due to concentrations of load. All scale equipped units require a double framed truck. Noncompliant frame specifications will void Meyer warranty for related damage.

| DRAWN BY | 14.4 | | | MEYER MFG CORP. | | | |
|--|---|------------------------------------|--|-----------------|---|--|------------------|
| | JAA | 1/2/2019 | WILTER WILG CORF. | | | | |
| CHECKED | | | MATERI | MATERIAL: | | | |
| DIMÉNS FRA ANG TWO PL | HERWISE SPECTIONS ARE INTOLERANCES: CTIONAL ± 1/ ULAR: BEND ± ACE DECIMALACE | NCHES '32" 0.5° L ± 0.02" | TITLE: RT RTX IN CAB CONTROL TRUCK MOUNT SPECIFICATIONS | | | | |
| PROPRIETARY AND CONFIDENTIAL THE INFORMATION CONTAINED IN THIS DRAWING IS THE SOLE PROPERTY OF MEYER MFG CORP. ANY REPRODUCTION IN PART OR AS A WHOLE WITHOUT THE WRITTEN PERMISSION OF MEYER MFG CORP. IS PROHIBITED. | | | SIZE A SCALE | MOUNT | NO. N CAB CONTROL TO SPECIFICATIONS WT: XX.XX | | REV. A |