

Self-Propelled Telescopic Booms

S®-40 XC™, S-45 XC, S-40 TraX™ & S-45 TraX

Specifications

S-40 XC		S-45 XC	
US	Metric	US	Metric
45 ft 6 in	13.87 m	50 ft 6 in	15.39 m
39 ft 6 in	12.04 m	44 ft 6 in	13.56 m
31 ft 1 in	9.74 m	36 ft 2 in	11.02 m
1 ft	0.30 m	4 ft 2 in	1.27 m
3 ft	0.91 m	3 ft	0.91 m
2 ft 6 in	0.76 m	2 ft 6 in	0.76 m
8 ft	2.44 m	8 ft	2.44 m
6 ft	1.83 m	6 ft	1.83 m
8 ft 3 in	2.54 m	8 ft 3 in	2.51 m
8 ft 5 in	2.56 m	8 ft 5 in	2.56 m
25 ft 6 in	7.77 m	26 ft 3 in	8.00 m
8 ft 2 in	2.49 m	8 ft 2 in	2.49 m
7 ft 7 in	2.31 m	7 ft 7 in	2.31 m
8 ft	2.44 m	8 ft	2.44 m
1 ft .5 in	0.32 m	1 ft .5 in	0.32 m
1 ft	30.48 cm	1 ft	30.48 cm
660 lh	300 ka	660 lh	300 kg
	0		454 kg
,	TOT NG	,	TOT NG
360° continuous			
	0.91 m		0.91 m
			6.4 km/h
			1.1 km/h
			4.0 km/h
			1.1 km/h
6 ft 10 in	2.08 m	6 ft 10 in	2.08 m
17 ft 2 in	5.23 m	17 ft 2 in	4.78 m
6 ft 8 in	2.03 m	6 ft 8 in	2.03 m
17 ft	5.18 m	17 ft	5.18 m
12 V DC proportion	al	12 V DC proportion	al
Vermeer Track System		Vermeer Track System	
front to back: 7° ar	nd side to side: 5	j°	
		\$ 40.4E FOOT	
40 hp (25 70 kM) f	Orkine diacol TA		
1 (
49 hp (35.79 kW) F 48 hp (35.79 kW) E 49 hp (36.54 kW) E	Deutz diesel T4f F	-3L-2011	
	US 45 ft 6 in 39 ft 6 in 31 ft 1 in 1 ft 2 ft 6 in 8 ft 6 ft 8 ft 3 in 8 ft 5 in 25 ft 6 in 8 ft 2 in 7 ft 7 in 8 ft 1 ft .5 in 1 ft 660 lb 1,000 lb 160° ——— 360° continuous 36 in 4.0 mph 0.68 mph 2.5 mph 0.68 mph 2.5 mph 0.68 mph 45% 6 ft 10 in 17 ft 2 in 6 ft 8 in 17 ft 12 V DC proportion 33/16LL 500, 10 pl Vermeer Track Sys front to back: 7° an	US Metric 45 ft 6 in 13.87 m 39 ft 6 in 12.04 m 31 ft 1 in 9.74 m 1 ft 0.30 m 3 ft 0.91 m 2 ft 6 in 0.76 m 8 ft 2.44 m 6 ft 1.83 m 8 ft 3 in 2.54 m 8 ft 5 in 2.56 m 25 ft 6 in 7.77 m 8 ft 2 in 2.49 m 7 ft 7 in 2.31 m 8 ft 2.44 m 1 ft .5 in 0.32 m 1 ft 30.48 cm 660 lb 300 kg 1,000 lb 454 kg 160° —— 360° continuous 36 in 0.91 m 4.0 mph 6.4 km/h 0.68 mph 1.1 km/h 2.5 mph 4.0 km/h 0.68 mph 1.1 km/h 4.5% 6 ft 10 in 2.08 m 17 ft 2 in 5.23 m 6 ft 8 in 2.03 m 17 ft 5.18 m 12 V DC proportional 33/16LL 500, 10 ply, 19.5 in wheel Vermeer Track System front to back: 7° and side to side: 5	US Metric US 45 ft 6 in 13.87 m 50 ft 6 in 39 ft 6 in 12.04 m 44 ft 6 in 31 ft 1 in 9.74 m 36 ft 2 in 1 ft 0.30 m 4 ft 2 in 3 ft 0.91 m 3 ft 2 ft 6 in 0.76 m 2 ft 6 in 8 ft 2.44 m 8 ft 6 ft 1.83 m 6 ft 8 ft 3 in 2.54 m 8 ft 3 in 8 ft 5 in 2.56 m 8 ft 5 in 25 ft 6 in 7.77 m 26 ft 3 in 8 ft 2 in 7.77 m 26 ft 3 in 8 ft 2 in 2.49 m 8 ft 2 in 7 ft 7 in 2.31 m 7 ft 7 in 8 ft 2.44 m 8 ft 1 ft .5 in 0.32 m 1 ft .5 in 1 ft 30.48 cm 1 ft 660 lb 300 kg 660 lb 1,000 lb 454 kg 1,000 lb 160° 160°

Fuel tank capacity	35 gal	132 L	20 gal	76 L
Weight***				
Standard	14,124 lb	6,407 kg	16,300 lb	7,394 kg
Trax	15,364 lb	6,969 kg	17,540 lb	7,956 kg

12 V DC

38 gal

Standards Compliance

Auxiliary power unit

Hydraulic tank capacity

ANSI A92.20, CSA B354.6 and AS 1418.10

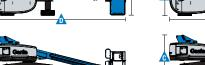
144 L

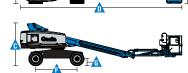
12 V DC

38 gal

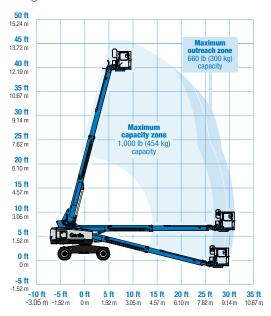
144 L








Range Of Motion S-40 XC



Range Of Motion S-45 XC



- * The metric equivalent of working height adds 2 m to platform
- height. U.S. adds 6 ft to platform height.
- ** Gradeability applies to driving on slopes. See operator's manual for details regarding slope ratings.
- *** Weight will vary depending on options and/or country standards.





Self-Propelled Telescopic Booms

S°-40 XC™, S-45 XC, S-40 TraX™ & S-45 TraX

Features

Standard Features

Measurements

S-40 XC and S-40 TraX

- 45 ft 6 in (13.87 m) working height
- 31 ft 1 in (9.7 m) horizontal reach
- 660 lb (300 kg) unrestricted and 1,000 lb (454 kg) restricted lift capacity

S-45 XC and S-45 TraX

- 50 ft 6 in (15.39 m) working height
- 36 ft 2 in (11.02 m) horizontal reach
- 660 lb (300 kg) unrestricted and 1,000 lb (454 kg) restricted lift capacity

Productivity

- Self-leveling platform
- 160° hydraulic platform rotation
- Proportional joystick controls
- Fuel select switch on platform and ground control panels (Gas/LPG models)*
- Drive enable
- Alarm package: flashing beacon and travel alarm
- AC power cord to platform
- Horn
- Hour meter
- Tilt alarm
- Descent alarm
- 360° continuous turntable rotation
- Locking turntable covers
- · Positive traction drive
- Two speed wheel motors
- Entry Toeboard
- Lift Guard[™] Contact Alarm
- Lift Tools[™] Work Tray
- Lift Connect[™] Telematics
- Hydraulic oil cooler

Power

- 12 V DC auxiliary power
- Anti-restart engine protection
- Auto engine fault shutdown
- Intake air heater (Deutz engine)

Easily Configured To Meet Your Needs

Platform Options

- Steel 8 ft (2.44 m) tri entry with side swing gate (standard)
- Steel 6 ft (1.83 m) dual entry with side swing gate

Jib Options

- Non-jib (S-40 only)
- 5 ft (1.52 m) jib boom (S-45 only)

Engine Options

- 49 hp (36.54 kW) Deutz diesel T4f** (standard)
- 48 hp (35.79 kW) Deutz diesel T4f F3L-2011
- 48 hp (35.79 kW) Perkins diesel T4f**
- 60 hp (44.74kW) Ford Gas/LPG

Tire Options

- Rough terrain foam-filled (standard)
- Rough terrain non-marking (foam-filled)
- Quadra Trax (track system)

Axels

Active Oscillation, 4WD



- * Available only with Ford engine ** Also available as Tier 4i in limited regions
- *** Available through aftermarket parts only

Options & Accessories

Productivity Options

- Lift Power[™]
 - 3 kW AC Generator
 - 12 kW 240 V / 60 Hz Welder Ready package
 - 12 kW Welder Equipped,
 Select Lincoln or Miller
 (12 kW options include a fire extinguisher and fireproof sleeves)
- Lift Guard Platform Mesh Half
- · Lift Guard Platform Mesh Full
- Lift Guard Platform Mesh Screen (8ft platform only)***
- Platform top auxiliary rail
- Air line to platform
- Specialty hydraulic oil (cold weather, fire resistant, or biodegradable)
- Hostile environment kit
- · Deluxe hostile environment kit
- Aircraft protection package (6 ft platform only)
- Thumb rocker steer
- Alarm package
- Panel cradle package
- Lockable platform control box covers
- Tow package
- Work light package
- Operator Protective Structure***
- Fall Arrest Bar
- Lift Tools Expo Installer***
- Lift Tools Access Deck***

Power Options

- Engine gauge package*
- Cold Weather Packages
- Diesel scrubber/muffler (catalytic muffler, Tier 4i only)
- LPG tank 33.5 lb (15.19 kg) capacity
- Intake air pre-cleaner (Tier 4i only)
- Positive Air Shutoff System (Deutz engine only)

Genie United States Distributed By:

6464 185th Ave. NE Redmond, WA 98052 Telephone +1 (425) 881-1800 Toll Free in USA/Canada +1 (800)-536-1800 Fax +1 (425) 883-3475

Effective Date: December, 2019. Product specifications and prices are subject to change without notice or obligation. The photographs and/or drawings in this document are for illustrative purposes only. Refer to the appropriate Operator's Manual for instructions on the proper use of this equipment. Failure to foliow the appropriate Operator's Manual when using our equipment or to otherwise act irresponsibly may result in serious injury or death. The only warranty applicable to our equipment is the standard written warranty applicable to the particular product and sale and we make no other warranty, express or implied. Products and services listed may be trademarks, service marks or trade names of Terex Corporation and/or their subsidiaries in the USA and many other countries. Terex, Genie and AWP are registered trademarks of Terex Corporation or its subsidiaries. © 2019 Terex Corporation.

s40 0210M. Part No. 109367 WWW.geniellift.com